# HUM 1900 Credits by Campus (One-Tenth Day):

(centre in the sector in the	1999-2000	2000-2001	2001-2002	2002-2003	2003-2004	5 Year % Change
College-Wide	1,491	1,497	1,578	1,751	1,898	27.3%
Auburn Hills	479	483	565	612	677	41.3%
Highland Lakes	258	264	273	290	289	12.0%
Highland Lakes Extension Clarkston High School (HC)	19					-100.0%
Highland Lakes Extension Walled Lake Central High School (HM)	21					-100.0%
Orchard Ridge	269	346	295	370	463	72.1%
Royal Oak / Southfield*	445	404	445	479	469	5.4%

\* Prior to Colleague, Royal Oak and Southfield data were combined. During the 2002-03 and 2003-04 academic years, HUM 1900 sections were assigned to the Royal Oak Campus.

1

: Æ

# HUM 1900 Credits by Campus (One-Tenth Day):

	1999-2000	2000-2001	2001-2002	2002-2003	2003-2004	5 Year % Change
College-Wide	1,491	1,497	1,578	1,751	1,898	27.3%
Auburn Hills	479	483	565	.612	677	41.3%
Highland Lakes	258	264	273	290	289	12.0%
Highland Lakes Extension Clarkston High School (HC)	19					-100.0%
Highland Lakes Extension Walled Lake Central High School (HM)	21					-100.0%
Orchard Ridge	269	346	295	370	463	72.1%
Royal Oak / Southfield*	445	404	445	479	469	5.4%

\* Prior to Colleague, Royal Oak and Southfield data were combined. During the 2002-03 and 2003-04 academic years, HUM 1900 sections were assigned to the Royal Oak Campus.

7/21/2004

\_\_\_\_\_

С

# HUM 1900 Credits by Campus (One-Tenth Day):

	1999-2000	2000-2001	2001-2002	2002-2003	2003-2004	5 Year % Change
College-Wide	1,491	1,497	1,578	1,751	1,898	27.3%
Auburn Hills	479	483	565	612	677	41.3%
Highland Lakes	258	264	273	290	289	12.0%
Highland Lakes Extension Clarkston High School (HC)	19		· · ·			-100.0%
Highland Lakes Extension Walled Lake Central High School (HM)	21					-100.0%
Orchard Ridge	269	346	295	370	463	72.1%
Royal Oak / Southfield*	445	404	445	479	469	5.4%

\* Prior to Colleague, Royal Oak and Southfield data were combined. During the 2002-03 and 2003-04 academic years, HUM 1900 sections were assigned to the Royal Oak Campus.

Source: OCC, Office of Institutional Research

7/21/2004

# HUM 1900 Credits by Campus (One-Tenth Day):

	College-Wide	Auburn Hills	Highland Lakes,	Highland Lakes Extension Clarkston High School (HC)	Highland Lakes Extension Walled Lake Central High School (HM)	Orchard Ridge	Royal Oak / Southfield	
1999-2000	1,491	479	258	19	21	269	445	1,491
2000-2001	1,497	483	264		, ,	346	404	1,497
2001-2002	1,578	565	273			295	445	1,578
2002-2003	1,751	612	290	; ;		370	479	1,751
2003-2004	1,898	677	289			463	469	1898

Source: OCC, Office of Institutional Research

7/19/2004

Header

HUM 1900 Credits by Campus (One-Tenth Day):

	1999-2000	2000-2001	2001-2002	2002-2003	2003-2004
College-Wide	1491	1497	1578	1751	1898
Auburn Hills	479	483	565	612	677
Highland Lakes	258	264	273	290	289
Highland Lakes Extension Clarkston High School (HC)	19				
Highland Lakes Extension Walled Lake Central High School (HM)	21				
Orchard Ridge	278269	344	295	370	463
Royal Oak / Southfield	445	404	445	479	469

Sova

5% Charge

ď

7/19/2004

# HUM 1900 Credits by Campus (One-Tenth Day):

	College-Wide	Auburn Hills	Highland Lakes	Highland Lakes Extension Clarkston High School (HC).	Highland Lakes Extension Walled Lake Central High School (HM)	Orchard Ridge	Royal Oak / Southfield
1999-2000	1,491	479	258	19	21	. 269	445
2000-2001	1,497	483	264			346	404
2001-2002	1,578	565	273			295	445
2002-2003	1,751	612	290			ى 370	479
2003-2004	1,898	677	289			463	469

Source: OCC, Office of Institutional Research

# Frequencies ~ 1999-2000 HUM 190 Credits\_OTD

#### Statistics

#### sess1

Ν	Valid	1491
	Missing	0

sess1

		Frequency	Percent	Valid Percent	Cumulative Percent
Valid	001	588	39.4	39.4	39.4
	002	165	11.1	11.1	50.5
	994	114	7.6	7.6	58.1
	995	624	41.9	41.9	100.0
	Total	1491	100.0	100.0	

need to add up all campus locations by hand.

Page 1

# Frequencies ~ 1999-2000 HUM190 Credits by Campus\_OTD

Statistics

loc1

Ν	Valid	544
	Missing	0

loc1

		Frequency	Percent	Valid Percent	Cumulative Percent
Valid	AH	170	31.3	31.3	31.3
	HC	14	2.6	2.6	33.8
HL	HL	108	19.9	19.9	53.7
	HM	10	1.8	1.8	55.5
	OR	79	14.5	14.5	70.0
SR	SR	163	30.0	30.0	100.0
	Total	544	100.0	100.0	

# Frequencies

Statistics

loc2

Ν	Valid	460
	Missing	0

#### loc2

		Frequency	Percent	Valid Percent	Cumulative Percent
Valid	AH	169	36.7	36.7	36.7
	HC	2	.4	.4	37.2
	HL	80	17.4	17.4	54.6
	HM	8	1.7	1.7	56.3
	OR	61	13.3	13.3	69.6
SR	SR	140	30.4	30.4	100.0
	Total	460	100.0	100.0	

# Frequencies

Statistics

loc3

Ν	Valid	289
	Missing	0

544 460 289

loc3

		Frequency	Percent	Valid Percent	Cumulative Percent
Valid	AH	88	30.4	30.4	30.4
	HC	3	1.0	1.0	31.5
	ΗL	` 47	16.3	16.3	47.8
	HM	2	.7	.7	48.4
	OR	55	19.0	19.0	67.5
	SR	94	32.5	32.5	100.0
	Total	289	100.0	100.0	

# Frequencies

Statistics

loc4

. . . . . .

ŗ

1

Ν	Valid	174
	Missing	0

loc4

		Frequency	Percent	Valid Percent	Cumulative Percent
Valid	AH	44	25.3	25.3	25.3
	HL	19	10.9	10.9	36.2
	HM	1	.6	.6	36.8
	OR	67	38.5	38.5	75.3
	SR	43	24.7	24.7	100.0
	Total	174	100.0	100.0	

# Frequencies

Statistics

loc5

Ν	Valid	24
	Missing	0

loc5

		Frequency	Percent	Valid Percent	Cumulative Percent
Valid	AH	8	33.3	33.3	33.3
	HL	4	16.7	16.7	50.0
	OR	7	29.2	29.2	79.2
	SR	5	20.8	20.8	100.0
	Total	24	100.0	100.0	

# Frequencies

No cases were input to this procedure. Either there are none in the working data file or all of them have been filtered out. This command is not executed.

## Frequencies

#### Warnings

No cases were input to this procedure. Either there are none in the working data file or all of them have been filtered out. This command is not executed.

## Frequencies

#### Warnings

No cases were input to this procedure. Either there are none in the working data file or all of them have been filtered out. This command is not executed.

### **Frequencies**

Warnings

No cases were input to this procedure. Either there are none in the working data file or all of them have been filtered out. This command is not executed.

### **Frequencies**

#### Warnings

No cases were input to this procedure. Either there are none in the working data file or all of them have been filtered out. This command is not executed.

### **Frequencies**

#### Warnings

No cases were input to this procedure. Either there are none in the working data file or all of them have been filtered out. This command is not executed.

### **Frequencies**

i

ł

No cases were input to this procedure. Either there are none in the working data file or all of them have been filtered out. This command is not executed.

# Frequencies ~ 2000-01 HUM190 Credits\_OTD

Statistics

sess1

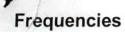
1

N	Valid	1497
	Missing	0

s	e	s	s	1	
-	-	-	-		

		Frequency	Percent	Valid Percent	Cumulative Percent
Valid	004	98	6.5	6.5	6.5
	005	588	39.3	39.3	45.8
	011	569	38.0	38.0	83.8
	012	242	16.2	16.2	100.0
	Total	1497	100.0	100.0	

need to manually add up campos location.



2000-01 HVM 190 Credits by campy DTD

#### Statistics

loc1

Ν	Valid	552
	Missing	0

loc1

		Frequency	Percent	Valid Percent	Cumulative Percent
Valid	AH	176	31.9	31.9	31.9
	HL	121	21.9	21.9	53.8
	OR	113	20.5	20.5	74.3
	SR	142	25.7	25.7	100.0
	Total	552	100.0	100.0	

## Frequencies

Statistics

loc2

Ν	Valid	463
	Missing	0

loc2

		Frequency	Percent	Valid Percent	Cumulative Percent
Valid	AH	152	32.8	32.8	32.8
	HL	87	18.8	18.8	51.6
OR SR	OR	99	21.4	21.4	73.0
	SR	125	27.0	27.0	100.0
	Total	463	100.0	100.0	

## Frequencies

Statistics

loc3

Ν	Valid	273
	Missing	0

552 403 273 179 27 1497

loc3

		Frequency	Percent	Valid Percent	Cumulative Percent
Valid	AH	91	33.3	33.3	33.3
	HL	31	11.4	11.4	44.7
	OR	69	25.3	25.3	70.0
•.	SR	82	30.0	30.0	100.0
	Total	273	100.0	100.0	

# Frequencies

Statistics

loc4

1

. . . . . .

1

N	Valid	179
	Missing	0

loc4

		Frequency	Percent	Valid Percent	Cumulative Percent
Valid	AH	51	28.5	28.5	28.5
	HL	22	12.3	12.3	40.8
	OR	57	. 31.8	31.8	72.6
	SR	49	27.4	27.4	100.0
	Total	179	100.0	100.0	

ţ

# Frequencies

Statistics

loc5

1	Ň	Valid	27
		Missing	0

loc5

			Frequency	Percent	Valid Percent	Cumulative Percent
	Valid	AH	12	44.4	44.4	44.4
		HL	2	·· 7.4	7.4 <sup>,</sup>	51.9
		OR	7	25.9	25.9	77.8
,		SR	6	22.2	22.2	100.0
		Total	27	100.0	100.0	

# Frequencies

J

Statistics

loc6

í

-----

Ν	Valid	3
	Missing	0

loc6

		Frequency	Percent	Valid Percent	Cumulative Percent
Valid	AH	1	. 33.3	33.3	33.3
	HL	1	33.3	33.3	66.7
	OR	1	33.3	33.3	100.0
	Total	3	100.0	100.0	

## **Frequencies**

Warnings

No cases were input to this procedure. Either there are none in the working data file or all of them have been filtered out. This command is not executed.

## **Frequencies**

Warnings

No cases were input to this procedure. Either there are none in the working data file or all of them have been filtered out.

This command is not executed.

## **Frequencies**

Warnings

No cases were input to this procedure. Either there are none in the working data file or all of them have been filtered out. This command is not executed.

## **Frequencies**

#### Warnings

No cases were input to this procedure. Either there are none in the working data file or all of them have been filtered out. This command is not executed.

## **Frequencies**

No cases were input to this procedure. Either there are none in the working data file or all of them have been filtered out. This command is not executed.

# Frequencies

#### Warnings

No cases were input to this procedure. Either there are none in the working data file or all of them have been filtered out. This command is not executed.

# Frequencies: Summer 2001, Fall 2001, and Winter 2002 HUM 190 Credits\_OTD 2001-02

#### Statistics

ALL students taking HUM190 classes (FILTER)

Ν	Valid	1358
	Missing	0

#### ALL students taking HUM190 classes (FILTER)

		Frequency	Percent	Valid Percent	Cumulative Percent
Valid	Enrolled in HUM190 Class	1358	100.0	100.0	100.0

## Frequencies

Statistics

loc1

Ν	Valid	426
	Missing	0

loc1

		Frequency	Percent	Valid Percent	Cumulative Percent
Valid	AH	134	31.5	31.5	31.5
	HL	82	19.2	19.2	50.7
	OR	78	18.3	18.3	69.0
	SR	132	31.0	31.0	100.0
	Total	426	100.0	100.0	

## Frequencies


Statistics

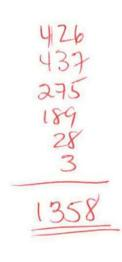
loc2

Ν	Valid	437
	Missing	0

loc2

		Frequency	Percent	Valid Percent	Cumulative Percent
Valid	AH	152	34.8	34.8	34.8
	HL	71	16.2	16.2	51.0
	OR	90	20.6	20.6	71.6
	SR	124	28.4	28.4	100.0
	Total	437	100.0	100.0	





Page 1

<sup>1</sup> Statistics

7

loc3

_		
Ν	Valid	275
	Missing	0

loc3

			Frequency	Percent	Valid Percent	Cumulative Percent
	Valid	AH	84	30.5	30.5	30.5
		HL	50	18.2	18.2	48.7
		OR ·	69	25.1	25.1	73.8
1		SR	72	26.2	26.2	100.0
		Total	275	100.0	100.0	

# Frequencies

Statistics

#### loc4

N	Valid	189
	Missing	0

loc4

		Frequency	Percent	Valid Percent	Cumulative Percent
Valid	AH	67	35.4	35.4	35.4
	HL	29`	15.3	15.3	50.8
ł	OR	53	28.0	28:0	78.8
	SR	40	<b>`</b> 21.2	21.2	100.0
l	Total	189	100.0	100.0	

# Frequencies

#### Statistics

#### loc5

N	Valid	28
	Missing	0

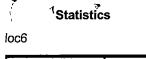
loc5

		Frequency	Percent	Valid Percent	Cumulative Percent
Valid	AĤ	10	35.7	35.7	35.7
	HL	. 3	10.7	10.7	46.4
	OR	5	17.9	17.9	64.3
	SR	10	35.7	35.7	100.0
	Total	28	100.0	100.0	

Francias

Page 2

4



N	Valid	3
	Missing	0

loc6

		Frequency	Percent	Valid Percent	Cumulative Percent
Valid	AH	2	66.7	66.7	66.7
	SR	1	33.3	33.3	100.0
	Total	3	100.0	100.0	

## Frequencies

#### Warnings

No cases were input to this procedure. Either there are none in the working data file or all of them have been filtered out. This command is not executed.

### Frequencies

#### Warnings

No cases were input to this procedure. Either there are none in the working data file or all of them have been filtered out. This command is not executed.

### Frequencies

115

#### Warnings

No cases were input to this procedure. Either there are none in the working data file or all of them have been filtered out. This command is not executed.

### **Frequencies**

#### Warnings

No cases were input to this procedure. Either there are none in the working data file or all of them have been filtered out. This command is not executed.

## Frequencies

Page 3

No cases were input to this procedure. Either there are none in the working data file or all of them have been filtered out. This command is not executed.

# Frequencies

1

1

. . .

;

ł

1

#### Warnings

No cases were input to this procedure. Either there are none in the working data file or all of them have been filtered out. This command is not executed.

;

## Frequencies ~ Spring 2002\_HUM1900Creditsbycampus\_OTD Second try / new syntax including HUM1900 filter

#### Statistics

LOC.1: Course Location

N	Valid	133
	Missing	0

#### LOC.1: Course Location

		Frequency	Percent	Valid Percent	Cumulative Percent
Valid	AH	69	51.9	51.9	51.9
	HL	18	13.5	13.5	65.4
	RO	46	34.6	34.6	100.0
	Total	133	100.0	100.0	

## Frequencies

#### Statistics

#### LOC.2: Course Location

Ν	Valid	54
	Missing	0

#### **LOC.2: Course Location**

		Frequency	Percent	Valid Percent	Cumulative Percent
Valid	AH	33	61.1	61.1	61.1
	HL	10 -	18.5	18.5	79.6
	RO	11	20.4	20.4	100.0
	Total	54	100.0	100.0	

## Frequencies

#### Statistics

LOC.3: Course Location

N	Valid	25
	Missing	0

LOC.3: Course Location

		Frequency	Percent	Valid Percent	Cumulative Percent
Valid	AH	9	36.0	36.0	36.0
	HL	9	36.0	36.0	72.0
	RO	7	28.0	28.0	100.0
	Total	25	100.0	100.0	



Statistics

LOC.4: Course Location

N	Valid	6
	Missing	0

#### LOC.4: Course Location

		Frequency	Percent	Valid Percent	Cumulative Percent
Valid	AH	4	66.7	66.7	66.7
	HL	1	16.7	16.7	83.3
	RO	1	16.7	16.7	100.0
	Total	6	100.0	100.0	

## Frequencies

#### **Statistics**

LOC.5: Course Location

N	Valid	1
	Missing	0

#### LOC.5: Course Location

	Frequency	Percent	Valid Percent	Cumulative Percent
Valid AH	1	100.0	100.0	100.0

# Frequencies

#### Statistics

LOC.6: Course Location

N	Valid	1	
	Missing	0	

LOC.6: Course Location

		Frequency	Percent	Valid Percent	Cumulative Percent
Valid RC	)	1	100.0	100.0	100.0

# Frequencies

Warnings

No cases were input to this procedure. Either there are none in the working data file or all of them have been filtered out. This command is not executed.

## Frequencies

#### Warnings

No cases were input to this procedure. Either there are none in the working data file or all of them have been filtered out. This command is not executed.

### Frequencies

.5

#### Warnings

No cases were input to this procedure. Either there are none in the working data file or all of them have been filtered out. This command is not executed.

### Frequencies

#### Warnings

No cases were input to this procedure. Either there are none in the working data file or all of them have been filtered out. This command is not executed.

This command is not executed.

## Frequencies

112.44

1

#### Warnings

No cases were input to this procedure. Either there are none in the working data file or all of them have been filtered out. This command is not executed.

### Frequencies

#### Warnings

No cases were input to this procedure. Either there are none in the working data file or all of them have been filtered out. This command is not executed.

# OTD Frequencies ~ 2002-03 HUM 1900 Credits by Campus

Statistics Course Location

Ν	Valid	1751
	Missing	0

		Frequency	Percent	Valid Percent	Cumulative Percent
Valid	AH	612	35.0	35.0	35.0
	HL	290	16.6	16.6	51.5
	OR	370	21.1	21.1	72.6
	RO	479	27.4	27.4	100.0
	Total	1751	100.0	100.0	

# Frequencies: 2002-03 HUM 1900 Credits

OTD

Statistics

		Session	Course Prefix	Course Number
N	Valid	1751	1751	1751
	Missing	0	0	0

# Frequency Table

#### Session

		Frequency	Percent	Valid Percent	Cumulative Percent
Valid	2002/FA	730	41.7	41.7	41.7
	2002/SU	170	9.7	9.7	51.4
	2003/SP	190	10.9	10.9	62.3
	2003/WI	661	37.7	37.7	100.0
	Total	1751	100.0	100.0	

Course Prefix

		Frequency	Percent	Valid Percent	Cumulative Percent
Valid	HUM	1751	100.0	100.0	100.0

#### **Course Number**

		Frequency	Percent	Valid Percent	Cumulative Percent
Valid	1900	1751	100.0	100.0	100.0

Frequencies ~ 2003-04 HUM1900\_OTD credits by campus

complete file 6/15/04

#### Statistics

		Course Prefix	Course Number
N	Valid	1898	1898
	Missing	0	0

## **Frequency Table**

#### **Course Prefix**

		Frequency	Percent	Valid Percent	Cumulative Percent
Valid	HUM	1898	100.0	100.0	100.0

#### Course Number

		Frequency	Percent	Valid Percent	Cumulative Percent
Valid	1900	1898	100.0	100.0	100.0

### Frequencies

#### Statistics

**Course Location** 

Ν	Valid	1898
	Missing	0

		Frequency	Percent	Valid Percent	Cumulative Percent
Valid	AH	677	35.7	35.7	35.7
	HL	289	15.2	15.2	50.9
	OR	463	24.4	24.4	75.3
R	RO	469	24.7	24.7	100.0
	Total	1898	100.0	100.0	

Elle Edit View Favorites Tools	Help			Sole in the second s	A
G Back O D Pse	arch Folders				
Address 1:\Ad Hoc Studies\Ad Hoc Ac	tive & Pending\HUM 1900 Evaluation	march of the loss of the			✓ → Go
Folders ×	Name 🔺	Size	Туре	Date Modified	1
p         Documents         Computer         31½ Floppy (A:)         Local Disk (C:)         Removable Disk (D:)         DVD/CD-RW Drive (E:)         esfox on 'ppdc' (H:)         Data on 'ppdc' (I:)         Ad Hoc Studies         Ad Hoc Studies         Ad Hoc Studies         Ad Hoc Active & Pending         Enrollment Verification         Enrollment Verification         E G. Keith project         Guest Student Analysis         HUM 1900 Evaluation         INS Reporting         Math         Math Sections         Math Sections         Math CCDEC Inventory-Exterr	<ul> <li>Syr_output</li> <li>Individual Files</li> <li>MergedAcademicYears</li> <li>022t_campus_secondry.spo</li> <li>022003-04_HUM1900_CreditsbyCampus_5</li> <li>HUM1900CreditsbyCampus_5</li> <li>LocationFilter.SP5</li> <li>Selecting Students Taking Spe</li> <li>Spring OTD 2004 Course Regi</li> <li>Syntax1.SP5</li> </ul>	184 KB 319 KB 16 KB 51 KB 4 KB 1 KB 3,909 KB 1 KB	File Folder File Folder File Folder SPSS Viewer Docum SPSS Data Document Microsoft Excel Wor Adobe Acrobat Doc SPSS Syntax Docum SPSS Syntax Docum SPSS Data Document SPSS Syntax Docum	7/20/2004 3:32 PM 7/20/2004 3:33 PM 7/20/2004 3:33 PM 7/8/2004 12:04 PM 6/18/2004 11:15 AM 7/19/2004 2:20 PM 7/19/2004 2:20 PM 7/6/2004 1:27 PM 7/6/2004 1:27 PM 7/6/2004 1:27 PM 6/18/2004 10:48 AM	

#### Office of Institutional Research Project Summary:

### HUM 1900 Enrollment Analysis


ID:	2245		
Requester	Scavnicki, Gary	IR Category:	Internal Reporting
Date Requested	15-Jun-04	Project Type:	Ad Hoc
Expected Completion	15-Jul-04	Status:	Active
Actual Completion:		Assigned To:	Fox, E.

Description: Provide annual credit hour enrollment trends for past five years for HUM 1900 course by campus (previous to Colleague: HUM 190).

FOSTOTD, dr EDS ? Just 5 numbers ? V

Methodology: Can provide findings in table or graphical form, whatever best suits results.

Major Findings:



Wednesday, June 16, 2004

### Fox, Eleanor

From: Sent: To: Subject: Showers, Nancy Thursday, June 17, 2004 11:06 AM Fox, Eleanor RE: HUM 1900 Enrollment Analysis Clarification

I would use OTD. Yes, one number for each year should suffice ....

Thanks,

Nancy, ext. 2141

-----Original Message-----From:Fox, EleanorSent:Thursday, June 17, 2004 10:02 AMTo:Showers, NancySubject:HUM 1900 Enrollment Analysis Clarification

Hi Nancy,

I received your HUM 1900 project...

Would you like me to use FDS, OTD, or EOS for the credit hour numbers???

I'm assuming that all I need to provide is 5 numbers, one for each academic year?

Thanks! Eleanor

Eleanor Swanke Fox

Office of Institutional Research Oakland Community College 140. S. Saginaw, 6th Floor Pontiac, Michigan 48342 Ph: (248) 232-4862 Fax: (248) 232-4860 E-mail: esfox@oaklandcc.edu

# Frequencies: Spring 2002 OTD HUM 1900 Credits

#### Statistics

(pref.1 = 'HUM' & num.1 = 1900) | (pref.2 = 'HUM' & num.2 = 1900) | (pref.3 = 'HUM' & num.3 = 1900) | (pref.... (FILTER)

Ν	Valid	213
	Missing	0

(pref.1 = 'HUM' & num.1 = 1900) | (pref.2 = 'HUM' & num.2 = 1900) | (pref.3 = 'HUM' & num.3 = 1900) | (pref.... (FILTER)

		Frequency	Percent	Valid Percent	Cumulative Percent
Valid	Selected	213	100.0	100.0	100.0

USE ALL. COMPUTE filter \$=(course7 = 'HUM190'). VARIABLE LABEL filter\_\$ "course7 = 'HUM190' (FILTER)". VALUE LABELS filter\_\$ 0 'Not Selected' 1 'Selected'. FORMAT filter \$ (f1.0). FILTER BY filter\_\$. EXECUTE . FREQUENCIES VARIABLES=loc7 /ORDER= ANALYSIS . USE ALL. COMPUTE filter\_\$=(course8 = 'HUM190'). VARIABLE LABEL filter\_\$ "course8 = 'HUM190' (FILTER)". VALUE LABELS filter\_\$ 0 'Not Selected' 1 'Selected'. FORMAT filter\_\$ (f1.0). FILTER BY filter \$. EXECUTE . FREQUENCIES VARIABLES=loc8 /ORDER= ANALYSIS . USE ALL. COMPUTE filter\_\$=(course9 = 'HUM190'). • ;. VARIABLE LABEL filter\_\$ "course9 = 'HUM190' (FILTER)". VALUE LABELS filter\_\$ 0 'Not Selected' 1 'Selected'. 1.00 FORMAT filter\_\$ (f1.0). FC FILTER BY filter \$. -pEXECUTE . ē).. FREQUENCIES Area.  $_{\rm e}{\rm Ve}$ VARIABLES=loc9 /ORDER= ANALYSIS . /C USE ALL. ປລະ CC. COMPUTE filter\_\$=(course10 = 'HUM190'). :/\*: VARIABLE LABEL filter \$ "course10 = 'HUM190' (FILTER)". VALUE LABELS filter \$ 0 'Not Selected' 1 'Selected'. 1 ml  $- \sum_{i=1}^{n}$ FORMAT filter\_\$ (f1.0). FILTER BY filter \$. EXECUTE . FREQUENCIES VARIABLES=loc10 /ORDER= ANALYSIS . USE ALL. COMPUTE filter\_\$=(course11 = 'HUM190'). VARIABLE LABEL filter\_\$ "course11 = 'HUM190' (FILTER)". VALUE LABELS filter \$ 0 'Not Selected' 1 'Selected'. FORMAT filter \$ (f1.0). FILTER BY filter \$. EXECUTE . FREQUENCIES VARIABLES=loc11 /ORDER= ANALYSIS . USE ALL. COMPUTE filter\_\$=(course12 = 'HUM190'). VARIABLE LABEL filter\_\$ "course12 = 'HUM190' (FILTER)". VALUE LABELS filter\_\$ 0 'Not Selected' 1 'Selected'. FORMAT filter\_\$ (f1.0). FILTER BY filter \$. EXECUTE . **FREQUENCIES** VARIABLES=loc12 /ORDER= ANALYSIS .

# Frequencies ~ 2002-03 HUM 1900 Credits by Campus

#### Statistics

Course Location

I.

÷

• : • :

'|

N	Valid	1751
	Missing	0

		Frequency	Percent	Valid Percent	Cumulative Percent
Valid	AH	612	35.0	35.0	35.0
	HL	290	16.6	16.6	51.5
	OR	370	21.1	21.1	72.6
	RO	479	27.4	27.4	100.0
	Total	1751	100.0	100.0	

## Frequencies ~ 2003-04 HUM1900\_creditsbycampus\_OTD NOT INCLUDING SPRING 2004

Statistics

		Course Prefix	Course Number	Course Location
Ν	Valid	1734	1734	1734
	Missing	0	0	0

# **Frequency Table**

#### **Course Prefix**

		Frequency	Percent	Valid Percent	Cumulative Percent
Valid	HUM	1734	100.0	100.0	100.0

#### **Course Number**

		Frequency	Percent	Valid Percent	Cumulative Percent
Valid	1900	1734	100.0	100.0	100.0

		Frequency	Percent	Valid Percent	Cumulative Percent
Valid	AH	617	35.6	35.6	35.6
	HL	252	14.5	14.5	50.1
	OR	425	24.5	24.5	74.6
	RO	440	25.4	25.4	100.0
	Total	1734	100.0	100.0	

# Frequencies ~ 2003-04 HUM1900\_OTD credits by campus

#### Statistics

		Course Prefix	Course Number
Ν	Valid	1898	1898
	Missing	0	0

# **Frequency Table**

#### **Course Prefix**

		Frequency	Percent	Valid Percent	Cumulative Percent
Valid	HUM	1898	100.0	100.0	100.0

#### **Course Number**

		Frequency	Percent	Valid Percent	Cumulative Percent
Valid	1900	1898	100.0	100.0	100.0

# Frequencies

#### Statistics

Course Location

Ν	Valid	1898
	Missing	0

		Frequency	Percent	Valid Percent	Cumulative Percent
Valid	AH	677	35.7	35.7	35.7
	HL	289	15.2	15.2	50.9
	OR	463	24.4	24.4	75.3
	RO	469	24.7	24.7	100.0
	Total	1898	100.0	100.0	