Foster, Gail

From:

Fox, Eleanor

Sent:

Wednesday, March 19, 2003 8:45 AM

To:

Foster, Gail

Subject: RE: HCA/HEA for CRC

sent :-)

----Original Message----

From: Foster, Gail

Sent: Tuesday, March 18, 2003 12:58 PM

To: Fox, Eleanor

Subject: HCA/HEA for CRC

Afternoon Eleanor,

The CRC report is ready for your review. Make sure you select the 0102 revision.

Gail M. Foster

Office of Institutional Research Pontiac Place 140 S. Saginaw, 6th Floor Pontiac, MI 48342

P: (248) 232-4869

F: (248) 232-4860

E: gmfoster@oaklandcc.edu



Degree and Credit Hour Trends Report Worksheet

Requestor:	Curriculum to be Reviewed:	Due: 3/18/03
Coordinator:	HEALTH CARE ASMINIS	TRATION
Carolyn Nacy	11 -11013	
as of of the same		
Report to consist of the	following:	
•		
Degree Prefixes:	HCA/HEA	
Course Codes:	HCA	
Bookmarks:		7
Intro Section:	Program Title Report for CRC	100%
	Program Prefix Table of Contents	100%
Degree Trends	Program Title Degree Trends Report	100%
Section		
	Program Prefix Degree Trends Summ	nary 100%
	Program Prefix Ten Year Trend	100%
	Program Prefix Rate of Change	100%
	Program Prefix Three Year Moving M	ean 100%
	100%	
	College-wide Ten Year Trend	1
Credit Hour Trends		
Section:	Course Title Credit Hour Trends Repo	ort 100%
:	Course Code Credit Hour Trends Sun	nmary 100%
	Course Code Ten Year Trend	100%
	Course Code Three Year Moving Mea	
	Course Code Rate of Change	158%
	College-wide Ten Year Trend	100%
	y	

Foster, Gail

From:

Oneill-nacy, Caroline

Sent:

Tuesday, December 03, 2002 10:32 AM

To:

Foster, Gail

Subject:

RE: Curriculum Review Committee

Hi Gail.

Sorry for my slow response. Somehow I missed your e-mail. Yes, you are correct in your thinking. I am only working on the project and not in charge of the program so I will double check to see if there is any additional data required.

Carolyn Nacy

ext:2918

ceoneill@occ.cc.mi.us

----Original Message----

From:

Foster, Gail

Sent:

Wednesday, November 27, 2002 12:31 PM

Cc:

Oneill-nacy, Caroline Powell, Robert

Subject:

Curriculum Review Committee

Good Afternoon Carolyn,

I explained my dilemma to Bob Powell, who has suggested I take my questions to the coordinators. So here I am. One of the problems I have had with the CRC schedule is not knowing exactly what you want when I receive only a Program/Discipline Codes, especially when they are the old or new codes mixed.

For HCA, I am assuming you want Health Care Administration (old code ${\sf HEA}$)

* HCA.AAS

Health Care Administration

* HCA.CA

Health Care Administration Certificate of

Achievement

Are there any other elements?

Please help me clarify this issue so I can put the appropriate data together.

Thanks,

Gail M. Foster

Office of Institutional Research Pontiac Place 140 S. Saginaw, 6th Floor Pontiac, MI 48342

P: (248) 232-4869 F: (248) 232-4860

E: gmfoster@occ.cc.mi.us

Institutional Research Report

Health Care Administration (1992-2002)
Degree and Credit Hour Trends Reports
for
Curriculum Review Committee



TABLE OF CONTENTS

Health Care Administration Degree Trends Report

HCA/HEA Degree Trends Summary

HCA/HEA Ten Year Trend

HCA/HEA Rate of Change

HCA/HEA Three Year Moving Mean

Collegewide Ten Year Trend

Health Care Administration Credit Hour Trends Report

HCA Credit Hour Trends Summary

HCA Ten Year Trend

HCA Three Year Moving Mean

HCA Rate of Change

Collegewide Ten Year Trend



Degree Trends Report Health Care Administration HEA 2001-02

Prepared by:
Oakland Community College
Office of Institutional Research
March 18, 2003

Oakland Community College Degrees Trends Report Health Care Administration (HEA) 1992-93 through 2001-02

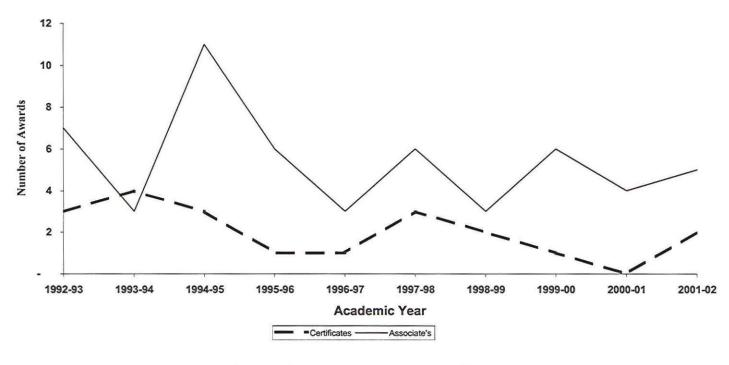
The Degree Trends Report is developed by the Office of Institutional Research based on data compiled from official college records which are submitted to the State of Michigan for IPEDS (Integrated Post-Secondary Education System) Annual Degrees Conferred Report. The Degrees Trends Report examines trends of OCC degrees, based on specific programs. The standard format offers information on certificates and associate's degrees awarded. In the event that a given program offers only a certificate or an associate's degree, information describing the other type of award will not be provided.

Trends over a specified period of time are illustrated by the following graphs for Health Care Administration (HEA)

- Ten year trend showing the annual awards conferred in Health Care Administration
- Rate of change in annual awards conferred in Health Care Administration
- The three year Moving Mean for annual awards conferred in Health Care Administration
- Ten year trend in awards conferred collegewide.

Questions regarding this report can be addressed to the Office of Institutional Research at (248) 341-2123

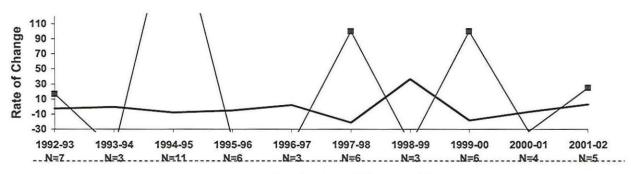
Oakland Community College Associates Degrees and Certificates Awarded Health Care Administration 1992-93 through 2001-02



Academic Yr.	Certificates	<u>Associates</u>		
1992-93	3	7		
1993-94	4	3		
1994-95	3	11		
1995-96	1	6		
1996-97	1	3		
1997-98	3	6		
1998-99	2	3		
1999-00	1	6		
2000-01	0	4		
2001-02	2	5		

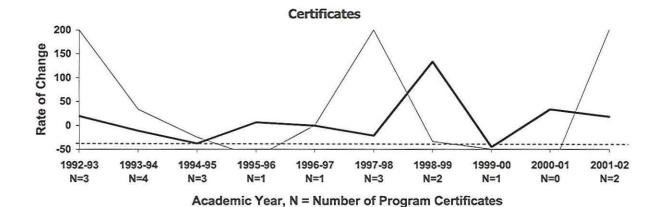
Oakland Community College Rate of Change in Annual Awards College-wide 1992-93 through 2001-02

Associate's Degrees



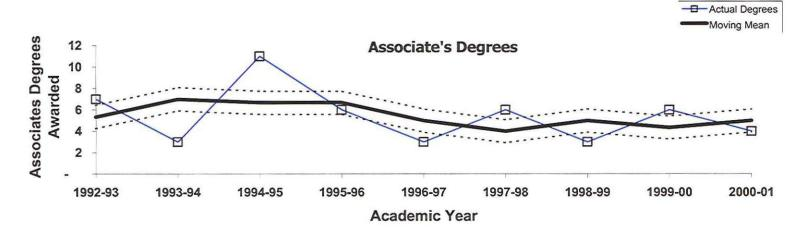
Academic Year, N = Number of Program Degrees

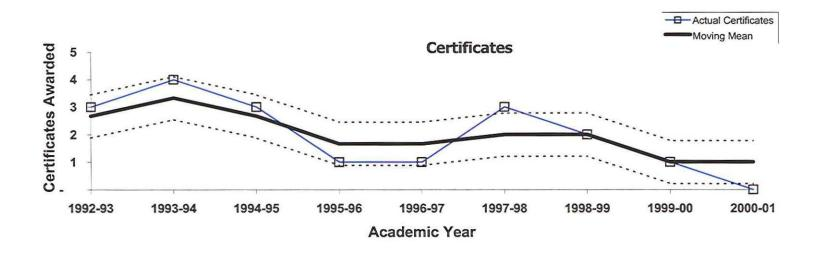




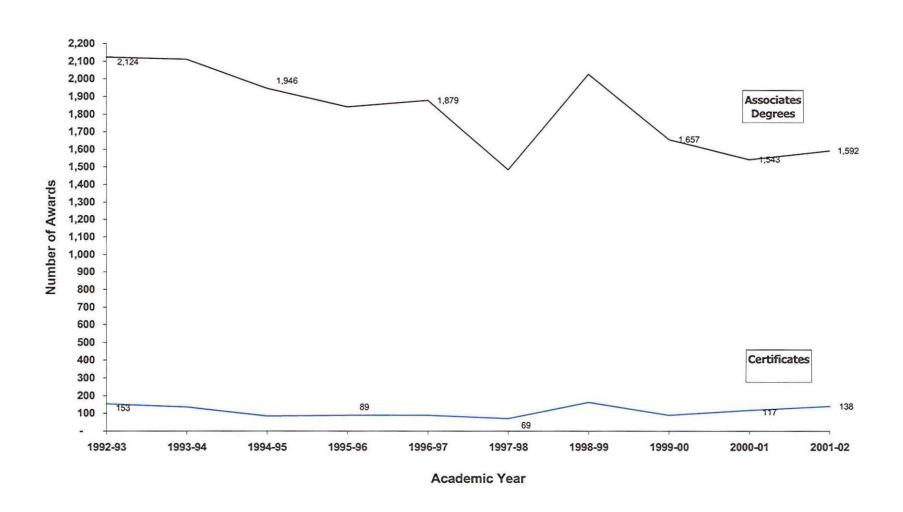
College-wide Program Rate of Change

Oakland Community College Three Year Moving Mean in Annual Awards Health Care Administration 1992-93 through 2000-01





Oakland Community College Associates Degrees and Certificates Awarded College-wide 1992-93 through 2001-02





Credit Hour Trends Report Health Care Admin. HCA 2001-02

Prepared by:
Oakland Community College
Office of Institutional Research
March 18, 2003

Oakland Community College Credit Hour Trends Report Health Care Admin. 1992-93 through 2001-02

Each year the Office of Institutional Research prepares the Credit Hour Trends report, based on data submitted to the State of Michigan in the annual ACS-6 (Activities Classification Structure) process. This report is based on each course section's official count date (1/10th Day). The Credit Hour Trends report examines annual (July 1 - June 30) enrollment trends of OCC disciplines, based on course prefix codes.

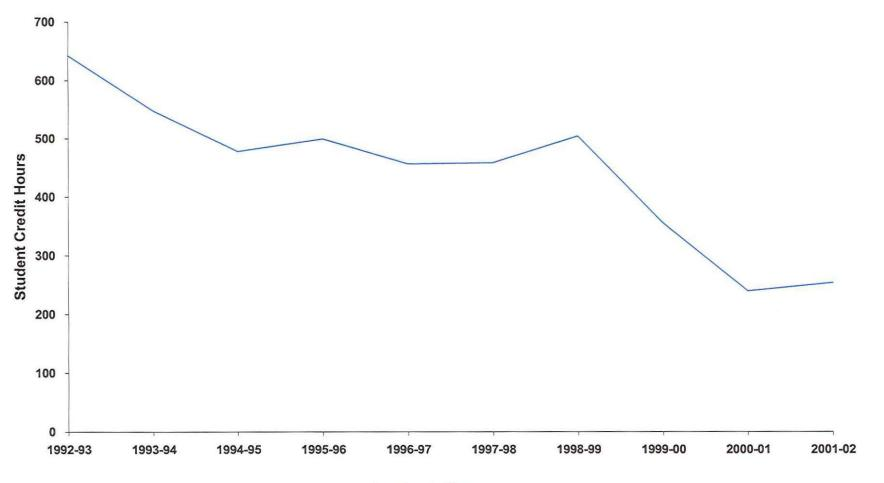
Trends over a specified period of time are illustrated by the following graphs for Health Care Admin..

- Graph depicting ten year trend in student credit hours generated by Health Care Admin.
- Graphs depicting 3-year moving mean and rate of change in student credit hours for Health Care Admin..
- Ten year trend in annual credit hours generated Collegewide.

Questions regarding this report can be addressed to the Office of Institutional Research at (248) 341-2123.

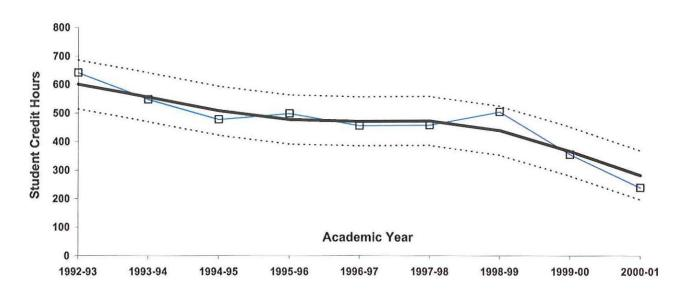
Oakland Community College Ten Year Trend in Student Credit Hours Health Care Admin. 1992-93 through 2001-02

	1992-93 SCH	1993-94 SCH	1994-95 SCH	1995-96 SCH	1996-97 SCH	1997-98 sch	1998-99 sch	1999-00 SCH	2000-01 SCH	2001-02 SCH	5-Year % Change	10-Year % Change
Health Care Admin.	642	548	478	499	456	458	504	355	239	253	-44.8	-60.6
College Wide Totals	528,686	501,553	471,593	451,159	443,471	431,521	440,448	438,997	453,054	447,928	3.8	-15.3

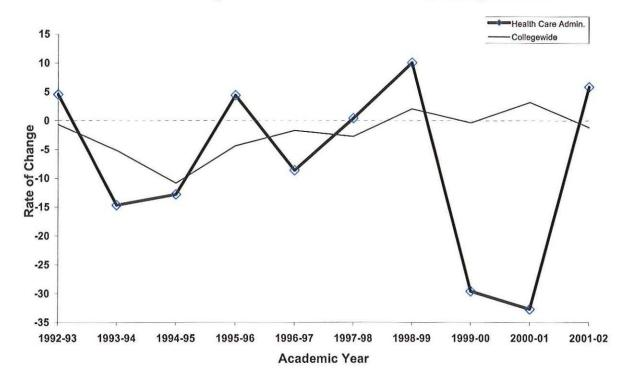


Oakland Community College 3 - Year Moving Mean Health Care Admin. 1992-93 through 2000-01

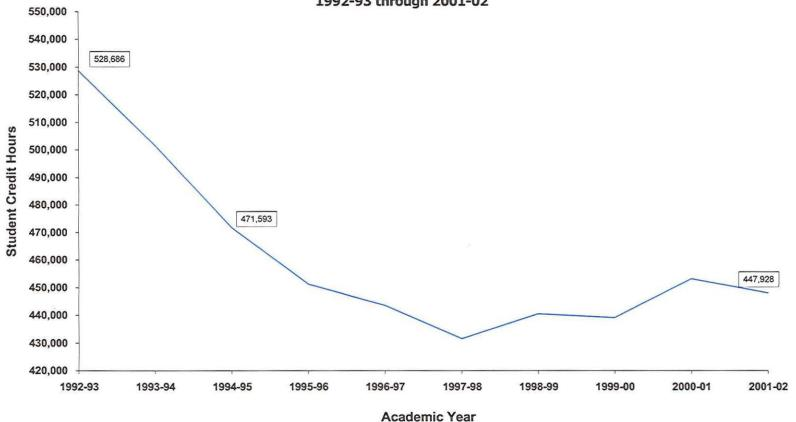




Rate of Change in Student Credit Hours 1992-93 through 2001-02



Oakland Community College Ten Year Trend in Student Credit Hours College-wide 1992-93 through 2001-02



1993-94	1994-95	1995-96	1996-97	1997-98	1998-99	1999-00	2000-01	2001-02
501,553	471,593	451,159	443,471	431,521	440,448	438,997	453,054	447,928

1992-93 528,686