# **Computer Specialist Need Assessment - Final Report**

October, 1989

Henry Austin, PhD Principal Investigator

#### Acknowledgements

- To the OCC Research Council for encouragement and support; especially Mike Crow and Dan Jaksen.
- To the OCC Information Technology Services division for assistance in the preparation of the ex-student survey data; especially Henry Freigruber and Al McCord.
- **To Tom Haug** of the Orchard Ridge LRC for assistance in the use of the Dialogue literature data base.
- To the Oakland County Economic Development Commission and the Oakland Schools for use of their data base of county employers; espescially Marlys Vickers and John Skewes.
- To the OCC Computer Information Science faculty for the hours of work and meetings leading to the formulation of the proposed CIS curriculum; especially to Don Mann for want-ad content analysis, Larry Molloy for the analysis of both computer specialist curriculum from other institutions and want-ad content and Ron Pavlak for coordinating and documenting the preparation of the CIS curriculum proposal.

#### Reference Technique

The bibliography is in alphabetic sequence by author name, with a sequence number assigned to each reference. Bibliographic citations within the body of the report are by reference sequence number within parentheses; ie. (10) is a citation to the tenth entry in the bibliography.

References to the appendices of the report are by appendix letter and sometimes page number, also enclosed in parenthesis; ie. (A:3) would be a citation to the third page in appendix A.

Combination references to both the bibliography and appendices contain the bibliographic citation first followed by the citation to the appendix; ie (12, D:3-5) would be a citation to the 12th reference in the bibliography and the third page through fifth pages in appendix D.

#### **Table of Contents**

## Acknowledgements

#### Need Assessment Report

Introduction and background	4
Current OCC programs in data processing	6
Indicators of current computer specialist employment needs	8
Literature forecasts of trends in computer technology	12
Recommendations for a new computer information science curriculum	13
Recommendations for computer system support of the CIS curriculum	15

## **Appendices**

- A: Current DPR program options and courses
- B: MESC job projections for computer specialists
- C: Report on both other programs and want-ads for computer specialists
- D: Report on surveys of both OCC ex-DPR students and county employers
- E: Report on a review of the computer technology literature
- F: Proposed computer information science curriculum for OCC
- G: Proposed computer support system for the OCC CIS curriculum

Bibliography

## Introduction and background

Introduction: Computer technology presents a moving target for instruction on the application of that technology to human purpose. Computer technology evolves at such a rapid pace that institutions offering instuctional programs utilizing this technology are constantly challenged to keep up. The rewards for keeping pace are first, a good fit between the need for educated computer specialists and the graduates of computer specialists degree programs; second, meeting the societal expectation of computer literacy for an increasing number of job positions and finally, the application of a powerful tool to the instructional process itself. The penalties for falling behind are antiquated job specialist programs and missed opportunities for raising the quality and efficiency of instruction.

Oakland Community College is attempting to keep pace by institutionalizing a process for monitoring the evolution of information technology, assessing this technology in terms of the mission and purpose of the institution and adapting itself to incorporate those aspects of information technology selected as beneficial to this mission and purpose. The report that follows represents a small beginning in this attempt.

**Background**: OCC has been meeting service area needs for computer specialist education for over twenty years. Like many of its sister community colleges, OCC is faced with updating its computer specialist education programs. The current focus on batch application software development on stand-alone mainframe computers and application package use on stand-alone MS-DOS PC computers is fast becoming obsolete. Both the trade and scholarly literatures suggest that that computer technology is rapidly evolving in the direction of distributed systems with communication links between PC workstations and mainframe data depositiories.

H. Austin

At a meeting in the spring of 1987 instigated by Mike Crow, Dean of instruction for the Orchard Ridge campus and college co-ordinator for computer instruction, the combined faculties of the DPR/OIS programs suggested an assessment process to examine service area needs in light of the predicted trends in computer technology towards linked multi-level systems. It was further agreed by the faculty that the need assessment effort should include:

- 1. A formal literature review.
- 2. MESC labor market computer specialist job projections.
- 3. Content analysis of local advertisements for computer specialists.
- 4. An examination of computer specialist instructional programs offered by sister community colleges and bachelor-level institutions.
- 5. Follow-up survey of DPR program ex-students.
- 6. Survey of potential computer specialist employers in the OCC service area.

The need assessment project was approved by Dan Jaksen, Orchard Ridge campus president, and the college research council. The author was contracted as principle investigator for the project by the research council.

#### Current OCC programs in data processing

OCC currently offers a variety of programs related to computers, including equipment repair, computer-aided design (CAD), computer-aided manufacturing (CAM), computer integrated manufacturing (CIM), Office Information Systems (OIS) and data processing (DPR). The primary focus of this study is on the data processing program, since data processing is the primary candidate for review and updating due to both the relative currency of other computer-related programs compared to DPR and the long period of time since DPR was last extensively reviewed in the early 1970's. There is some overlap in the missions of the various computer programs at the college, especially between DPR and OIS, so that a review of the DPR program will generate information pertinent to OIS and the other computer-related programs at OCC.

At present, OCC offers an Associate degree program in DPR with four options. Appendix A contains excerpts from the 1989-90 OCC catalog of the coursework requirements for the four DPR options and descriptions of all of the DPR course offerings.

The oldest and most popular of the DPR options is business computer programming, which has not been reviewed since the early 70's. This program offers courses in Assembler and a variety of third-generation procedural languages with a concentration in COBOL. The implied context is programming for batch applications on a large stand-alone IBM mainframe environment. Program development is supported by line-mode terminals connected to an IBM3090 system running MVS/VM/CMS. Programs are created and maintained via the interactive CMS editor, with translation and testing supported by a batch que with fifteen minute turn-around. This option is the bulwark of the DPR program, producing over two-thirds of program graduates since this credential leads directly to entry-level employment.

The second degree option is the computer systems analysis option, which was installed in the late 1970's to offer a degree option to working programmers without degrees desiring a credential for career advancement. The option has not performed its intended function, since the systems analysis credential has evolved to the bachelor

H. Austin

level. Instead, many students perceive it as the least rigorous path to the DPR associates degree and pursue this credential in spite of the fact that the degree alone without work experience does not lead to employment as a systems analyst.

The third degree option is the computer science technology option, installed concurrently with the system analysis option. The intent here was to offer a program with more technical and mathematical rigor than the business programming option for employment as a programmer in a more technical or engineering environment. This option is the least popular of the four due to computer science evolving into a bachelor -level credential coupled with the rigor of the coursework in this option.

Finally, the fourth and most recent option is the small computer system technology program, installed in 1985 in reaction to the explosive growth in the number of small computer systems in the marketplace. It is perhaps too early for a definitive judgement of the success of this option, but it has not been as popular as anticipated. Many of the courses are well received, but the number of graduates is low, leading to the possibility that the persons pursuing the coursework are not interested in the associates credential.

The enrollment patterns for the DPR program over the past few years are displayed on page 8 of appendix A. Enrollments peaked in 1984 and have been in slow decline since that time. This decline is not as severe as the national trend of enrollment decline in computer education programs (17). On the one hand, enrollment stabilization could be construed as the inevitable consequence of a national trend indicating program maturity. On the other hand, given the exponential growth of computing in an increasingly information-oriented society, flat enrollment is a cause for concern that current DPR programs both locally and nationally are increasingly irrelevant to current practices in applied computer technology.

#### Indicators of current computer specialist employment needs

Introduction: This section of the report will examine the 'fit' between the current DPR curriculum at OCC and the market for computer specialist employment in southeast Michigan. The indicators for assessment include gross projections of computer employment at the federal and regional levels, content analysis of both want -ads and computer specialist offerings by sister institutions, a review of the model curriculum offerings from the national computer service organizations and finally, surveys of both DPR ex-students and area employers.

Employment projections: In the publication Workplace-2000 (54), the federal government predicts a doubling of national computer specialist employment by the year 2000 through an annual growth rate of five percent. The MESC projects a fifty percent increase in computer employment in southeast Michigan from 1985-1995 (11, B). The MESC projections also include data suggesting that the entry-level output from schools should match entry-level needs and that shortages will occur in the areas of programming for both data base applications and communication networks. Finally, to offer a comparison to the high-growth sunbelt, the state of Florida projects a twenty two percent growth in computer specialist employment between 1989 and 1994 (17). The projections are all fairly similar, projecting an annual growth rate of between four and five percent.

This growth rate is four times the national average for growth in all occupations and six times the growth rate projected for all occupations in southeast Michigan (B:1). Computer specialist employment continues as on one of the fastest-growing occupations (B:2). Consequently, programs leading to computer specialist employment continue to be justified on the basis of overall market demand.

Want-ad content analysis: In September of 1987, Don Mann, an OCC computer science faculty member, analyzed the computer want-ads from one Sunday's editions of Detroitarea papers (48, C:19-22). The analysis revealed the most demand for CICS, COBOL, RPG, data base and fourth-generation language experience. He also solicited a letter from one of the leading computer placement services, which encouraged training in COBOL, fourth-generation languages and UNIX/C (C:23).

In December of 1988, 142 want-ads from the Detroit Free Press, the Detroit News and Computerworld magazine were examined by Larry Molloy, another member of the OCC computer science faculty (51, C:3-4). The most frequently mentioned topics were similar to the Mann analysis; the programming languages COBOL, RPG, 'C' and CICS, a variety of data base/application generator packages and a variety of personal productivity packages.

The current DPR program has extensive coursework in COBOL and personal productivity software, some coursework in 'C' and database, but does not offer coursework in either RPG or CICS.

Offerings of other institutions: Larry Molloy also analyzed the offerings of both sister and transfer institutions by course title and requirements (51, C:5-18). The author did a parallel analysis of the courses offered by sister institutions (20, C: 25). The conclusions from these analyses are:

- 1. OCC is congruent with sister institutions in the areas of introductory courses, COBOL, productivity package software and systems analysis concepts.
- 2. RPG is a language offered by most sister institutions but not OCC.
- OCC lags behind the leading edge schools in the areas of telecommunications, data base/application generators, artificial intelligence and programming productivity tools.
- 4. There are major difficulties in transferring OCC courses as comparable classes to the four-year institutions in Michigan.
- The CIS designation Computer Information Science/Systems has replaced DPR as the course prefix in the leading-edge schools.

Model Curricula: The existing DPR options fit well with both the model curriclum for community colleges from the ACM (45) and the first two years of the model undergraduate curriculum in computer information systems from the DPMA (15). However, there is some concern about the relevancy of these models to OCC at the current time. The ACM model was published in 1977 and is currently in the initial stages of revision. The DPMA model was published in 1981 and is directed to four-year programs; OCC 'fits' in the sense that the existing DPR option conforms to the old ACM model and that several existing DPR courses meet the requirements of the first two years of the DPMA model.

**Survey of DPR ex-students:** The author surveyed a sample of DPR ex-students in the Spring of 1988 (18, D:1-10). In summary, the ex-students.....

- 1. ...gave high marks to the quality of DPR coursework (D:4).
- 2. ...would recommend OCC to others for computer education (D:6).
- 3. ...are over 94% employed; 68% employed in a computer-related job; computer environment at work dissimilar to the computer environment at OCC (D:5).
- ...ranked COBOL, IOCS, database application generation and telecommunications as the most important programming topics for job preparation (D:7).
- 5. ...ranked operating systems, systems analysis and problem solving as the most important conceptual topics for job preparation (D:8).
- 6. ...ranked written and verbal communication as the most important support topics for job preparation (D:10).

Although ranked high in overall quality, the DPR program appears deficient in the areas of telecommunications, data base and computer environment. The students were trained on a time-sharing mainframe to write batch-oriented programs, but were employed on systems using mid-range and personal computers with extensive data base and communications facilities.

Area employer survey: The author surveyed a sample of Oakland county employers (19, D:1-10), also in the Spring of 1988. In summary, the employers....

- ...agree with students on the importance of written/ verbal communication support courses (D:10).
- ...are using a preponderance of small or mixed-level computer system configurations (D:11) with operating environments predominantly IBM-MVS on large systems, MS-DOS on personal systems and a variety on mid-range systems (D:12).
- 3. ... are using computer communications in most cases (D:13-14).
- ...acquire over half of their application software through contracting or package purchase (D:16).
- 5. ... use COBOL and 4th generation languages for program development (D:17).
- ...have over two thirds of their employees using computer output directly tied to the computer as end-users (D:18) working with a wide range of personal productivity software (D-19).
- 7. ...project application programmers and OIS/PC specialists as the two largest categories for future computer employment needs (D:21- 22).

The DPR options meet employer demands for COBOL and productivity software, but again are deficient in the areas of computer communications and 4th generation languages. An additional concern related to communications is the lack of a linked, multi-level computer environment at OCC to match the wide variety of computer environments found in the service area.

Summary: Demand for computer specialists is projected to remain strong, but the job content is changing to refect the shift towards more complex, networked computer systems supporting end-user interaction as well as the traditional tasks of supporting batch applications and program development. The DPR program needs updating to reflect these changes, particularly in the areas of computer communications, 4th generation languages and a linked, multi-level computer system environment.

#### Literature forecasts of trends in computer technology

Computer trade journals, scholarly publications and recent books were scanned for references to evolving trends in computer technology over the next ten years. Particularly helpful in this regard was the Dialogue data base search system recently installed in the LRC's of OCC. The accumulated reference material was divided into five categories and is discussed in detail in appendix E. What follows is a summary of the major findings within each of those five categories:

- The evolution of computer technology is inter-related with major individual and social changes as the industrial age is transformed into the information age.
- 2. First-generation personal computers are rapidly evolving into more powerful and capable tools called workstations.
- Communication networks are evolving in tandem with workstations in order to tie work stations to each other, to shared resources and to other networks.
- 4. Networks are incompatible with closed, vendor-specific hardware platforms. Open system environments based on UNIX are evolving together with communication networks of workstations.
- 5. Software development is in crisis because of both the huge increase in demand for software and the major changes in software itself arising from the emergence of workstations, networks and open system philosophy. The strategies for meeting this crisis include empowering end-users with better software tools to ease the demand for new software and to improve the efficiency of software development through process control and automated code generation.

These trends coupled with the findings from the surveys of ex-DPR students and county employers point to the need for major revisions in the OCC computer curriculum to keep pace with evolving standards and practices.

#### Recommendations for a new computer information science curriculum

At a series of meetings over the past year, the computer science faculty have constructed a new curriculum in computer information science (CIS) in response to the findings from the need assessment process. The proposed CIS curriculum is displayed in appendix F. The major curricular recommendations are listed below, along with the need assessment concerns they address:

- Replace DPR with CIS as the course designator to both better reflect the new curriculum content and bring OCC in line with the course desgnation used by leading-edge sister institutions.
- 2. Discontinue the computer science option pending the outcome of both the completion of the new model curriculum from the ACM and a closer analysis of the transfer requirements to bachelor programs.
- 3. Replace the options for systems analysis, business computer programming and small computer technology with a single associates degree program in computer application development and one year certificate programs in application packages and computer programming. With the increasing importance of networks of computers of different sizes and the trend towards application development on workstations, distinctive programs for mainframes and small computers are no longer necessary. The certificate options can serve as umbrellas for service courses for students interested in end-user packages and specific programming languages.
- 4. Two new one-credit courses in computer literacy (CIS100) and programming literacy (CIS101) as service courses to other disciplines and remedial courses for prospective computer students lacking basic skills and concepts.
- 5. A new course in Expert systems and AI (CIS130) to acquaint students with these increasingly important techniques identified in the literature.

- 6. A new course in special topics (CIS180) to allow the introduction of important emerging topics into the curriculum, such as object-oriented systems.
- 7. A new course in operating systems and architecture (CIS230) to meet the need for content in these areas expressed in the literature and by both ex-students and employers in the surveys.
- 8. A new course for intern practice (CIS240.4) to meet the need for applied experience for qualified students.
- 9. Minor course revisions to incorporate 'C' as the learning vehicle for programming (CIS112, CIS190 and CIS281). An in-depth experience with a single language which has practical utility is superior to learning several languages, some of which are not used in the workplace. 'C' is cited in both the want-ad analysis and the literature as being increasingly important.
- 10. Minor revisions to the COBOL series (CIS215 and CIS 245) to place a greater stress on application development tools and linkages to data bases and communication systems identified as important in the literature, want-ad analysis and surveys.
- 11. To make room for additions, a shift of the two Assembler courses (CIS 120, CIS220), Fortran (CIS115) and PL/I (CIS216) into the certificate program in computer programming.
- 12. Reactivate the RPG course (CIS123) as a service course in the programming certificate option in response to the want ad and survey findings.

#### Recommendations for computer system support of the CIS curriculum

To date, the computer science faculty have not completed their recommendations for the computer system environment to support the new CIS curriculum. The plan outlined below is the author's opinion of what is needed based on the literature review, surveys and demands of the new curriculum:

- 1. A campus network capable of supporting current MS-DOS/Windows and Macintosh PCs, workstations and X-window terminals.
- 2. The network should be UNIX-based and express the open systems philosophy by supporting a variety of desktop hardware platforms.
- 3. Servers on the network to support a gateway to the IBM mainframe, modems for dial-up, electronic mail, printers and network mass storage.
- 4. Network facility for distributed applications.
- 5. Network facility for CASE tools and object-oriented application construction.
- 6. Application development primarily via interactive workstations with network support for data base, tools, gateways and peripherals.

OCCUPATIONAL ANALYSIS Detroit Metro Area APPENDE 6/27/ CLUSTER: COMPUTER AND INFORMATION SCIENCES MESC PROTECTION

The demand for computer programmers and systems analysts is projected to remain strong in Michigan. Long term employment is expected to rise much faster than the average for all occupations. The rapid employment gains in these fields led to a substantial increase in post secondary training. Current post secondary training levels appear to provide an adequate supply of workers, but shortages may still occur in specialized areas. Job prospects should be best for college graduates trained in a variety of computer languages, particularly newer languages that apply to data base management and computer networking. It is also important to note that computer literacy is increasingly needed in a broad range of work settings and occupations.

## OCCUPATIONAL SUPPLY SUMMARY: Detroit Metro Area CLUSTER: COMPUTER AND INFORMATION SCIENCES SUPPLY

Total	2045
Secondary Vocational Education	0
Post Secondary Education	<b>6</b> 74
Private Vocational Education	803
Apprenticeship Training	D
Four Year College & Professional	548

#### OCCUPATIONAL DEMAND SUMMARY: Detroit Metro Area

ι.	EMPLO	DYMENT		OPENINGE
<i>.</i>	1985	1995	TOTAL	REPLOM
Cluster	20150	29900	1115	14[
Computer programmers Computer systems analysts, EDP	12150 8000	18800 11100	735 380	7Ľ 7Ľ

AUEDACE

## OCCUPATIONAL SUPPLY/DEMAND INDICATORS: Detroit Metro Area

	CLUSTER: COMPUTER AND INFORMATION SCIENCES				
	Occupational Employment Growth Rates	Comparis	01		
	***************************************	Cluster ->	Total		
	United States (1985-2000):	72.2	19.2		
	Area (1985-1995):	48.4	8.2		
	Michigan Statewide (1985-1995):	45.3	7.5		
	Supply/Demand & Student Follow-up	Comparison			
	2====2222=============================	Cluster ->	Total		
	Area Supply/Projected Demand Ratio:	1.8	1.0		
	Statewide Secy. VocEd Unemp Ratio:	¥	×		
	Statewide Post Secy. & 4 Yr Unemp Ratio:	13.7	11.6		
¥Ω	Data Not Available Or Not Applicable.				

B-1

Detroit Metro Area OCCUPATIONS BY GROWTH RATE Search Condition: SVP > 4 & SVP < 8& OPENS > 40 & RATE > 11 Output Sort Order: RATE Descending

<u>,</u>

A service and a service of the

Cutoff=c

6/27/89

		_	_			_
0.001 10 10 10 10 10	05&D	EMPL		RECA		
OCCUPATION	CODE	1785	1995	GROWTH	%CHG	OPENING
22222222	====	====	====	*****	====	
Aircraft pilots & fl. engineer	D	1150	1800	<u> </u>	56.5	<u>75</u>
Computer programmers	21	12150	18800	6650	54.7	735
Aircraft mech. & engine special.	70	700	1050	350	50.0	45
Securities & fin. serv. sales	0	3700	5800	1700	48.7	430
Social welfare service aides	۵	2800	4000	1200	4Z.9	<b>2</b> 50
Emp. interviewers, emp. serv.	۵	850	1200	350	41.2	65
Paralegal personnel	14	750	1050	300	40.0	50
Law clerks	۵	1000	1400	400	40.0	100
Computer systems analysts, EDP	Z1	8000	11100	3100	38.7	380
Registered nurses	48	27750	37550	7800	35.3	1670
Electri. & electro. technicians	23	5400	7300	1700	35.2	270
Medical assistants	40	3850	5150	1300	33.8	220
Teachers, preschool & kindergart	e D	4150	5450	1300	31.3	<b>2</b> 50
Computer op., ex. periph. eqpt.	11	4900	6300	1400	28.6	170
New accounts clerks	0	700	1150	250	27.8	55
	-					
Social workers	06	5800	7400	1600	27.6	300
Real estate appraisers	6	550	700	150	27.3	<b>5</b> 5
Optometrists	78	550	700	150	27.3	65
Artists & commercial artists	20	4600	5850	1250	27.2	245
Elec. home enter. eq. repair	23	800	1000	200	25.0	50
Loan & credit clerks	0	1200	1500	300	25.0	60
Opticians, dispensing & measurin		1250	1550	300	24.0	۵۵ ۲۵
Housekeepers, institutional		2100	2600	500	23.8	160
AO health prof. & paraprofess.	0	4800	5700	1100	23.0 22.9	190
Dental hygienists	31	2000	2450	450	22.5	55
Carpenters	56	<b>7</b> 700	12100	2200	22.3 22.2	55D
Dental assistants	30	3200	3700	700	ZZ.Z Z1.7	
P.R. specialists & pub. writer	0	1150	1400	250	21.7	100
Off. mach. & cash reg. servicer	23	700	850	150	Z1.7 Z1.4	<b>6</b> 5
Teachers & instruc., voc. educ	23	3300	4000	190 700		45
reachers & fistruc.) vuc. euuc	U	3300	4000	700	21.2	220
AO management support worker	۵	14200	17200	3000	21.1	880
Brokers, real estate	,	<b>7</b> 50		200	-	
Instructors, adult nonvoc. educ.	6	2400	1150 2700		21.1	80
Concrete & terrazzo finishers	0	1700		500	20.8	160
Cabinetmakers & ben. carpenter			2050	350	20.6	85
Rooters	76 59	750	<b>900</b>	150	20.0	55
Operating engineers		2500	3000	500	20.0	90
Heat., A/C & refrig. mech. & rep	61	2600	3100	500	17.2	120
Counselors		3400	4050		.17.1	155
Dietetic technicians	0	1350	1600	250	18.5	55
	0	1100	1300	200	18.2	60
Photographers	17	1650	1950	300	18.2	100
Designers, ex. interior design	٥	6350	7500	1150	18.1	<b>3</b> 35
Sales agents, real estate	6	8850	10400	1550	17.5	725
Cooks, restaurant	53	9300	10700	1600	17.2	460
Cooks; instit. or cafeteria	53	4400	5150	750	17.0	215

• .

6/27/89

3

Computer programmers - DISTRIBUTION By INDUSTRY (Michigan) Page 1 of 1 Search Condition: Output Sort Order: EMP85 Descending Cutoff = 50

off = 50			
	SIC	1985	Percent
Industry Title	CODE	Employment	Distribution
		2222222222 COCC	
Computer and Data Processing Servi	737	7397	41.74 7.41
Motor Vehicles and Equipment Colleges & Universities	371	1668 781	5.54
	822	701 753	5.38
Miscellaneous Business Services	739		1.81
Commercial and Stock Savings Banks	602	321 300	1.67
Hospitals	806 730	260	1.67
Local Government, Exc.Educ & Health Machinery, Equipment, and Supplies	508	230	1.30
Gas Companies and Systems	492	235	1.22
Fire, Marine, and Casualty Insuran	633	205	1.16
Drugs	<b>2</b> 83	203	1.15
Federal Government	203 710	194	1.13
State Government;Exc.Educ & Health	710 720	174	1.08
Personal Credit Institutions	614	182	1.03
Engineering;Ärchitect.;Surveying S	871	181	1.03
Engineering)Architett.)Surveying S	0/1		1.02
Elementary & Secondary Schools	821	168	0.95
Groceries and Related Products	514	168	0.95
Life Insurance	631	166	0.94
Metalworking Machinery	354	137	0.77
Miscellaneous Plastics Products	307	134	0.76
Accounting, Auditing, & Bookkeeping	873	131	0.74
Savings and Loan Associations	61Z	117	0.67
Motor Vehicles and Auto Parts and	501	100	0.56
Construction and Related Machinery	353	<b>9</b> 7	0.55
Mailing,Repro.,Comm.Art,& Steno. 5	733	76	0.54
Trucking, Local and Long Distance	421	. 87	0.50
Office; Computing Machinery	357	78	0.44
Noncommercial Educ.,Scient.,Resear	872	75	<b>D.4</b> Z
Office Furniture	252	0ל	0.40
General Industrial Machinery	356	<b>6</b> 5	0.37
Miscellaneous Machinery, Except El	357	64	0.36
Telephone Communication	481	61	D.34
Industrial Organic Chemicals	286	58	0.33
Electrical Goods	506	56	0.32
Fabricated Structural Metal Produc	344	55	0.31
Religious Organizations	866	54	0.30
Metal Stampings	346	53	0.30
Insurance Agents,Brokers,& Service	641	50	D.28
Refrigeration and Service Machiner	358	46	··, <b>0.26</b>
Offices Of Physicians	801	44	0.25
Commercial Printing	275	43	0.24
Preserved Fruits and Vegetables	203	41	D.23
Engines and Turbines	, 351	40	0.23
Legal Services, Total	811	39	0.22
Department Stores	531	38	0.21
Hardware, Plumbing, and Heating Su	507	38	0.21
Blast Furnaces and Basic Steel Pro	331	38	0.21
Cutlery, Hand Tools, and Hardware	342	37	0.21
Personnel Supply Services	736	35	0.20
	-	· -	

APPENDIX C L. MOLLOY

Attachment #1.A

WANT AD SURVEY - RESULTS BY TOPIC Listed by total number of ads requesting the topic

Data for all ads         Ads placed by a particular company         Ads placed by a placement org.           TOPIC         found         ads found         COUNT         X         COUNT         X           COBOL         69         48.6%         44         64%         25         36%           RPG-TOTAL         41         28.9%         25         61%         16         39%           RPG-TOTAL         11         36         25.4%         22         61%         14         39%           CLOS         19         13.4%         7         37%         12         63%           Micro Apps.         17         12.0%         14         62%         3         20%           MS-DOS         15         10.6%         12         80%         3         20%           VAX         14         9.9%         10         71%         4         29%           UNIX         13         9.2%         7         54%         64%         436%           FORTRAN         11         7.7%         7         64%         436%         FOR           DC/DB         12         8.5.6%         2         25%         6         75%           <	Total Ads E	xamined:	142				
TOPIC       found       ads       found       COUNT       %       COUNT       %         COBOL       69       48.6%       44       64%       25       36%         RFG-TOTAL       41       28.9%       25       61%       16       39%         C       25       17.6%       15       60%       10       40%         CICS       19       13.4%       7       37%       12       63%         Micro Apps.       17       12.0%       14       82%       3       18%         PL/I       16       11.3%       5       31%       11       69%         MS-DOS       15       10.6%       12       80%       3       20%         VAX       14       9.9%       10       71%       4       29%         UNIX       13       9.2%       7       54%       6       46%         DC/DB       12       8.5%       3       25%       9       75%         DC/DE       12       8.5%       7       78%       2       22%       7       78%         DCL       9       6.3%       2       25%       6       75%       3 <td></td> <td></td> <td>all ads</td> <td>Ads placed by a</td> <td>Ads</td> <td>placed</td> <td>by a</td>			all ads	Ads placed by a	Ads	placed	by a
COBOL         69         48.6%         44         64%         25         36%           RPG TOTAL         41         28.9%         25         61%         14         39%           RPG III         36         25.4%         22         61%         14         39%           C         25         17.6%         15         60%         10         40%           CICS         19         13.4%         7         37%         12         63%           Micro Apps.         17         12.0%         14         82%         3         18%           PL/I         16         11.3%         5         31%         11         65%           MS-DOS         15         10.6%         12         80%         3         20%           MS-DOS         15         10.6%         12         80%         3         25%         9         75%           DC/DB         12         8.5%         3         25%         9         75%           DAta Base         11         7.7%         7         64%         436%           FORTRAN         11         7.7%         7         78%         22%         7           <		# ads %	of all	particular comp			org.
RPG-TOTAL       41       28.9%       25       61%       16       39%         RPG III       36       25.4%       22       61%       14       39%         C       25       17.6%       15       60%       10       40%         CICS       19       13.4%       7       37%       12       63%         Micro Apps.       17       12.0%       14       82%       3       18%         Micro Apps.       17       12.0%       14       82%       3       18%         MS-DOS       15       10.6%       12       80%       3       20%         MS-DOS       15       10.6%       12       80%       3       20%         VAX       14       9.9%       10       71%       4       29%         UNIX       13       9.2%       7       54%       6       46%         DC/DB       12       8.5%       3       25%       9       75%         Data Base       11       7.7%       7       64%       4       36%         JCL       9       6.3%       7       78%       22%       7       78%         JCL	TOPIC		ls found	COUNT			
RPG III       36       25.4%       22       61%       14       39%         C       25       17.6%       15       60%       10       40%         CICS       19       13.4%       7       37%       12       63%         Micro Apps.       17       12.0%       14       82%       3       18%         PL/I       16       11.3%       5       31%       11       69%         MS-DOS       15       10.6%       12       80%       3       20%         ASSEMBLER       14       9.9%       14       100%       0       0%         VAX       13       9.2%       7       54%       6       46%         DE2       12       8.5%       3       25%       9       75%         Data Base       11       7.7%       7       64%       36%       2       22%       7       78%         JCL       9       6.3%       7       78%       2       22%       7       78%         JCL       9       6.3%       7       78%       1       13%       1       1       3%       2       2%       6       7%       8% <td>COBOL</td> <td>69</td> <td></td> <td></td> <td></td> <td></td> <td></td>	COBOL	69					
C       25       17.6%       15       60%       10       40%         CICS       19       13.4%       7       37%       12       63%         Micro Apps.       17       12.0%       14       82%       3       18%         PL/I       16       11.3%       5       31%       11       69%         MS-DOS       15       10.6%       12       80%       3       20%         MS-DOS       15       10.6%       12       80%       3       20%         VAX       14       9.9%       10       71%       4       29%         UNIX       13       9.2%       7       54%       6       46%         DE2       12       8.5%       3       25%       9       75%         Data Base       11       7.7%       7       64%       4       36%         JCL       9       6.3%       2       22%       7       78%         JCL       9       6.3%       7       78%       2       22%         MS       9       6.3%       2       25%       6       75%         JCL       9       6.5%       2 <td></td> <td></td> <td></td> <td></td> <td></td> <td></td> <td></td>							
CICS       19       13.4%       7       37%       12       63%         Micro Apps.       17       12.0%       14       82%       3       18%         PL/I       16       11.3%       5       31%       11       69%         MS-DOS       15       10.6%       12       80%       3       20%         ASSEMBLER       14       9.9%       10       71%       4       29%         UNIX       13       9.2%       7       54%       6       46%         DE2       12       8.5%       3       25%       9       75%         Dc/DB       12       8.5%       3       25%       9       75%         Data Base       11       7.7%       8       73%       3       27%         JDL       9       6.3%       2       22%       7       78%         JCL       9       6.3%       7       88%       13%         FOCUS       8       5.6%       7       88%       13%         FOCUS       8       5.6%       2       25%       6       75%         ORACLE       8       5.6%       2       25%							
Micro Apps.       17       12.0%       14       82%       3       18%         PL/I       16       11.3%       5       31%       11       69%         MS-DOS       15       10.6%       12       80%       3       20%         ASSEMBLER       14       9.9%       10       71%       4       29%         VAX       14       9.9%       10       71%       4       29%         UNIX       13       9.2%       7       54%       6       46%         DB2       12       8.5%       3       25%       9       75%         Dc/DB       12       8.5%       3       25%       9       75%         Data Base       11       7.7%       7       64%       4       36%         FORTRAN       11       7.7%       7       64%       136%       13%         JCL       9       6.3%       7       88%       1       13%         JCL       9       6.3%       7       78%       2       22%         MSTOS       8       5.6%       2       25%       6       75%         ORACLE       8       5.6%							
PL/I       16       11.3x       5       31x       11       69x         MS-DOS       15       10.6x       12       80x       3       20x         ASSEMBLER       14       9.9x       14       100x       0       0x         VAX       14       9.9x       10       71x       4       29x         UNIX       13       9.2x       7       54x       6       45x         DE2       12       8.5x       3       25x       9       75x         Dc/DB       12       8.5x       3       25x       9       75x         Data Base       11       7.7x       8       73x       3       27x         IMS       9       6.3x       2       22x       7       78x         JCL       9       6.3x       7       78x       2       22x         MS       9       6.3x       7       78x       2       22x       7       78x         JCL       9       6.3x       7       78x       2       25x       6       75x         JCL       9       6.3x       2       25x       6       75x       120x				-			
MS-DOS     15     10.6%     12     80%     3     20%       ASSEMBLER     14     9.9%     14     100%     0     0%       VAX     14     9.9%     10     71%     4     29%       UNIX     13     9.2%     7     54%     6     46%       DB2     12     8.5%     3     25%     9     75%       Data Base     11     7.7%     7     64%     4     36%       FORTRAN     11     7.7%     8     73%     3     27%       JCL     9     6.3%     7     78%     2     22%       BASIC     8     5.6%     2     25%     6     75%       ORACLE     8     5.6%     2     25%     6     75%       Masisting     5     3.5%<							
ASSEMBLER       14       9.9%       14       100%       0       0%         VAX       14       9.9%       10       71%       4       29%         UNIX       13       9.2%       7       54%       6       46%         DB2       12       8.5%       3       25%       9       75%         Data Base       11       7.7%       7       64%       4       36%         FORTRAN       11       7.7%       8       73%       3       27%         JCL       9       6.3%       2       22%       7       78%         JCL       9       6.3%       7       78%       2       22%         MS       9       6.3%       2       25%       6       75%         JCL       9       6.3%       2       25%       6       75%         JCL       9       6.3%       2       25%       6       75%         JCL       9       6.3%       2       25%       6       75%         ORACLE       8       5.6%       2       25%       6       75%         ORACLE       8       5.5%       0       0							
VAX       14       9.9%       10       71%       4       29%         UNIX       13       9.2%       7       54%       6       46%         DB2       12       8.5%       3       25%       9       75%         Data Base       11       7.7%       8       73%       3       27%         JCL       9       6.3%       2       22%       7       78%         JCL       9       6.3%       2       25%       6       75%         BASIC       8       5.6%       2       25%       6       75%         GRACLE       8       5.6%       2       25%       6       75%         MBASE       5       3.5%       3       60%       2       40%         Networking       5       3.5%       3       60%       2       40%         SQL       5       3.5%       3							
UNIX       13       9.2%       7       54%       6       46%         DB2       12       8.5%       3       25%       9       75%         DC/DB       12       8.5%       3       25%       9       75%         Data Base       11       7.7%       7       64%       4       36%         FORTRAN       11       7.7%       7       64%       4       36%         JCL       9       6.3%       2       22%       7       78%         JCL       9       6.3%       7       78%       2       22%         BASIC       8       5.6%       2       25%       6       75%         ORACLE       8       5.6%       2       25%       6       75%         dBASE       5       3.5%       3       60%       2       40%         RPG II       5       3.5%       3       60%       2       40%         RPG II       5       3.5%       3       60%       2       40%         MVS       4       2.8%       3       75%       1       25%         MVS       4       2.8%       3							
DB2       12       8.5%       3       25%       9       75%         Dc/DB       12       8.5%       3       25%       9       75%         Data Base       11       7.7%       7       64%       4       36%         FORTRAN       11       7.7%       8       73%       3       27%         IMS       9       6.3%       2       22%       7       78%         JCL       9       6.3%       2       22%       7       78%         JCL       9       6.3%       7       88%       1       13%         FOCUS       8       5.6%       2       25%       6       75%         ORACLE       8       5.5%       3       60%       2       40%         RPG II       5       3.5%       3       60%       2       40%         RVS       4       2.8%       3 <t< td=""><td></td><td></td><td></td><td></td><td></td><td>-</td><td>-</td></t<>						-	-
DC/DB       12       8.5%       3       25%       9       75%         Data Base       11       7.7%       7       64%       4       36%         FORTRAN       11       7.7%       8       73%       3       27%         JMS       9       6.3%       2       22%       7       78%       2       22%       7       78%       2       22%       7       78%       2       22%       7       78%       2       22%       7       78%       2       22%       7       78%       2       22%       7       78%       2       22%       6       75%       GAS       2       25%       6       75%       GAS       2       25%       6       75%       GAS       2       25%       6       75%       GAS       GAS       2       25%       6       75%       GAS       GAS       2       40%       1       20%       Networking       5       3.5%       3       60%       2       40%       1       20%       Ads       1       33%       2       67%       Macintosh       3       2.1%       1       33%       2       67%       NoVELL       3 <td< td=""><td></td><td></td><td></td><td></td><td></td><td></td><td></td></td<>							
Data Base       11       7.7%       7       64%       4       36%         FORTRAN       11       7.7%       8       73%       3       27%         IMS       9       6.3%       2       22%       7       78%         JCL       9       6.3%       2       22%       7       78%         JCL       9       6.3%       7       78%       2       22%         BASIC       8       5.6%       2       25%       6       75%         ORACLE       8       5.6%       3       60%       2       40%         Networking       5       3.5%       0       0%       5       100%         SQL       5       3.5%       0							
FORTRAN       11       7.7%       8       73%       3       27%         IMS       9       6.3%       2       22%       7       78%         JCL       9       6.3%       7       78%       2       22%         BASIC       8       5.6%       7       78%       2       22%         BASIC       8       5.6%       2       25%       6       75%         ORACLE       8       5.6%       2       25%       6       75%         Meworking       5       3.5%       3       60%       2       40%         SQL       5       3.5%       0       0%       5       100%         MVS       4       2.8%       3 <t< td=""><td> •</td><td></td><td></td><td></td><td></td><td></td><td></td></t<>	•						
IMS       9       6.3%       2       22%       7       78%         JCL       9       6.3%       7       78%       2       22%         BASIC       8       5.6%       7       88%       1       13%         FOCUS       8       5.6%       2       25%       6       75%         ORACLE       8       5.6%       2       25%       6       75%         ORACLE       8       5.6%       2       25%       6       75%         dBASE       5       3.5%       3       60%       2       40%         Networking       5       3.5%       3       60%       2       40%         SQL       5       3.5%       3       60%       2       40%         SQL       5       3.5%       3       60%       2       40%         MVS       4       2.8%       3       75%       1       25%         Movel       3       2.1%       1       33%       2       67%         Macintosh       3       2.1%       1       33%       2       67%         Movel       3       2.1%       1       33							
JCL       9       6.3%       7       78%       2       22%         BASIC       8       5.6%       7       88%       1       13%         FOCUS       8       5.6%       2       25%       6       75%         ORACLE       8       5.6%       2       25%       6       75%         MBASE       5       3.5%       3       60%       2       40%         Networking       5       3.5%       3       60%       2       40%         SQL       5       3.5%       0       0%       5       100%         CMS       4       2.8%       3       75%       1       25%         Macintosh       3       2.1%       1       33%       2       67%         MovelL       3       2.1%       1       33%       2       67%         Macintosh       3       2.1%       3							
BASIC       8       5.6%       7       88%       1       13%         FOCUS       8       5.6%       2       25%       6       75%         ORACLE       8       5.6%       2       25%       6       75%         OBASE       5       3.5%       4       80%       1       20%         Metworking       5       3.5%       3       60%       2       40%         Networking       5       3.5%       3       60%       2       40%         SQL       5       3.5%       3       60%       2       40%         SQL       5       3.5%       0       0%       5       100%         CMS       4       2.8%       3       75%       1       25%         Macintosh       3       2.1%       1       33%       2       67%         MOVELL       3       2.1%       1       33%       2       67%         MADA       1       0.7%       0       0%       1       100%         C       QUESTIONS       Count Percent of       25       that ad type         Ads listing both C and DB/DC       4       16% <td< td=""><td></td><td></td><td></td><td></td><td>_</td><td></td><td></td></td<>					_		
FOCUS       8       5.6%       2       25%       6       75%         ORACLE       8       5.6%       2       25%       6       75%         OBASE       5       3.5%       4       80%       1       20%         Networking       5       3.5%       3       60%       2       40%         Networking       5       3.5%       3       60%       2       40%         SQL       5       3.5%       3       60%       2       40%         SQL       5       3.5%       0       0%       5       100%         CMS       4       2.8%       2       50%       2       50%         MS       4       2.8%       3       75%       1       25%         Macintosh       3       2.1%       1       33%       2       67%         MACAL       3       2.1%       1       33%       2       67%         MACAL       3       2.1%       1       33%       2       67%         MAS       1       0.7%       0       0%       1       100%         CQUESTIONS       Count Percent of       25 <t< td=""><td></td><td></td><td></td><td></td><td></td><td></td><td></td></t<>							
ORACLE       8       5.6%       2       25%       6       75%         dBASE       5       3.5%       4       80%       1       20%         Networking       5       3.5%       3       60%       2       40%         RPG II       5       3.5%       3       60%       2       40%         SQL       5       3.5%       0       0%       5       100%         SQL       5       3.5%       0       0%       5       100%         CMS       4       2.8%       2       50%       2       50%         MVS       4       2.8%       3       75%       1       25%         Macintosh       3       2.1%       1       33%       2       67%         NOVELL       3       2.1%       1       33%       2       67%         MADA       1       0.7%       0       0%       1       100%         C       QUESTIONS       Count Percent of       25       that ad type         Ads listing both C and DBSIC       3       12%       4       16%         Ads listing both C and DB/DC       4       16%       20%							
dBASE       5       3.5%       4       80%       1       20%         Networking       5       3.5%       3       60%       2       40%         RPG II       5       3.5%       3       60%       2       40%         SQL       5       3.5%       3       60%       2       40%         SQL       5       3.5%       0       0%       5       100%         CMS       4       2.8%       2       50%       2       50%         MVS       4       2.8%       3       75%       1       25%         Macintosh       3       2.1%       1       33%       2       67%         NOVELL       3       2.1%       1       33%       2       67%         PASCAL       3       2.1%       3       100%       0       0%         ADA       1       0.7%       0       0%       1       100%         CQUESTIONS       Count Percent of       25       that ad type         Ads listing both Assembler and C       3       12%       Ads       1       10%         Ads listing both C and DB/DC       4       16%       Count Percent							-
Networking       5       3.5%       3       60%       2       40%         RPG II       5       3.5%       3       60%       2       40%         SQL       5       3.5%       0       0%       5       100%         CMS       4       2.8%       2       50%       2       50%         MVS       4       2.8%       3       75%       1       25%         Macintosh       3       2.1%       1       33%       2       67%         MoveLL       3       2.1%       1       33%       2       67%         NOVELL       3       2.1%       1       33%       2       67%         PASCAL       3       2.1%       3       100%       0       0%         ADA       1       0.7%       0       0%       1       100%         CQUESTIONS       Count Percent of       25       that ad type       36%         Ads listing both Assembler and C       7       28%       28%         Ads listing both C and BASIC       3       12%       4       16%         Ads listing both C and DB/DC       4       16%       16%       16%							
RPG II       5       3.5%       3       60%       2       40%         SQL       5       3.5%       0       0%       5       100%         CMS       4       2.8%       2       50%       2       50%         MVS       4       2.8%       2       50%       2       50%         MACINTOSH       3       2.1%       1       33%       2       67%         NOVELL       3       2.1%       1       33%       2       67%         PASCAL       3       2.1%       1       33%       2       67%         PASCAL       3       2.1%       3       100%       0       0%         ADA       1       0.7%       0       0%       1       10%         C QUESTIONS       Count Percent of         Cotal C ads found       25       that dtype       36%         Ads listing both Assembler and C       7       28%       28%         Ads listing both C and BASIC       3       12%       4       16%         Ads listing both C and DB/DC       4       16%       Count Percent of       4       16%         Mas listing C       4							
SQL       5       3.5%       0       0%       5       100%         CMS       4       2.8%       2       50%       2       50%         MVS       4       2.8%       3       75%       1       25%         Macintosh       3       2.1%       1       33%       2       67%         NOVELL       3       2.1%       1       33%       2       67%         PASCAL       3       2.1%       1       33%       2       67%         PASCAL       3       2.1%       3       100%       0       0%         ADA       1       0.7%       0       0%       1       100%         C QUESTIONS       Count Percent of       25       that ad type         Ads listing both Assembler and C       7       28%         Ads listing both C and BASIC       3       12%         Ads listing both C and COBOL       4       16%         Ads listing both C and DB/DC       4       16%         Count Percent of       4       16%         Ads listing both C and DB/DC       7       50%         UNIX ads listing C       7       50%         UNIX ads listing C							
CMS       4       2.8%       2       50%       2       50%         MVS       4       2.8%       3       75%       1       25%         Macintosh       3       2.1%       1       33%       2       67%         NOVELL       3       2.1%       1       33%       2       67%         PASCAL       3       2.1%       1       33%       2       67%         PASCAL       3       2.1%       3       100%       0       0%         ADA       1       0.7%       0       0%       1       100%         CQUESTIONS       Count Percent of       25       that ad type         Ads listing both Assembler and C       7       28%         Ads listing both C and BASIC       3       12%         Ads listing both C and DB/DC       4       16%         Ads listing both C and DB/DC       4       16%         Ads listing both C and DB/DC       4       16%         Ads listing C       7       50%         UNIX ads listing C       9       69%         BASIC ads listing C       3       38%         COBOL ads listing C       4       6% <td></td> <td></td> <td></td> <td></td> <td></td> <td></td> <td></td>							
MVS       4       2.8%       3       75%       1       25%         Macintosh       3       2.1%       1       33%       2       67%         NOVELL       3       2.1%       1       33%       2       67%         PASCAL       3       2.1%       1       33%       2       67%         PASCAL       3       2.1%       3       100%       0       0%         ADA       1       0.7%       0       0%       1       100%         C QUESTIONS       Count Percent of       25       that ad type         Ads listing both Assembler and C       7       28%         Ads listing both C and BASIC       3       12%         Ads listing both C and COBOL       4       16%         Ads listing both C and DB/DC       4       16%         Ads listing both C and DB/DC       4       16%         Ads that also include C:       7       50%         Assembler ads listing C       9       69%         BASIC ads listing C       9       69%         BASIC ads listing C       4       6%							
Macintosh32.1%133%267%NOVELL32.1%133%267%PASCAL32.1%133%267%PASCAL32.1%3100%00%ADA10.7%00%1100%C QUESTIONSCount Percent of25that ad typeAds listing both Assembler and C728%Ads listing both UNIX and C936%Ads listing both C and BASIC312%Ads listing both C and COBOL416%Ads listing both C and DB/DC416%Ads that also include C:750%Assembler ads listing C969%BASIC ads listing C338%COBOL ads listing C46%							
NOVELL32.1%133%267%PASCAL32.1%3100%00%ADA10.7%00%1100%C QUESTIONSCount Percent of25 that ad typeAds listing both Assembler and C728%Ads listing both C and BASIC312%Ads listing both C and DB/DC416%Ads that also include C:750%Ads that also include C:969%Assembler ads listing C969%BASIC ads listing C338%COBOL ads listing C46%						_	
PASCAL32.1%3100%00%ADA10.7%00%1100%C QUESTIONSCount Percent ofTotal C ads found25 that ad typeAds listing both Assembler and C728%Ads listing both UNIX and C936%Ads listing both C and BASIC312%Ads listing both C and COBOL416%Ads listing both C and DB/DC416%Ads that also include C:750%Assembler ads listing C969%BASIC ads listing C338%COBOL ads listing C46%							
ADA10.7%00%1100%C QUESTIONSCount Percent of 25 that ad typeTotal C ads found25 that ad typeAds listing both Assembler and C728%Ads listing both UNIX and C936%Ads listing both C and BASIC312%Ads listing both C and COBOL416%Ads listing both C and DB/DC416%Ads that also include C:750%Assembler ads listing C969%BASIC ads listing C338%COBOL ads listing C46%							
C QUESTIONSCount Percent ofTotal C ads found25 that ad typeAds listing both Assembler and C7Ads listing both UNIX and C9Ads listing both C and BASIC3Ads listing both C and COBOL4Ads listing both C and DB/DC4Ads listing C7Sox9BASIC ads listing C9COBOL ads listing C4Ads listing C4Ads listing C3Ads listing C4Ads listing C4 <td< td=""><td></td><td></td><td></td><td></td><td></td><td></td><td></td></td<>							
Total C ads found25 that ad typeAds listing both Assembler and C728%Ads listing both UNIX and C936%Ads listing both C and BASIC312%Ads listing both C and COBOL416%Ads listing both C and DB/DC416%Count Percent of416%Ads that also include C:750%Assembler ads listing C969%BASIC ads listing C338%COBOL ads listing C46%	ADA	1	0.7%	0	0%	1	100%
Total C ads found25 that ad typeAds listing both Assembler and C728%Ads listing both UNIX and C936%Ads listing both C and BASIC312%Ads listing both C and COBOL416%Ads listing both C and DB/DC416%Count Percent of416%Ads that also include C:750%Assembler ads listing C969%BASIC ads listing C338%COBOL ads listing C46%	,	C QUESTIC	ONS		Count Per	cent of	
Ads listing both Assembler and C728%Ads listing both UNIX and C936%Ads listing both C and BASIC312%Ads listing both C and COBOL416%Ads listing both C and DB/DC416%Count Percent ofAds that also include C:7Assembler ads listing C750%UNIX ads listing C969%BASIC ads listing C338%COBOL ads listing C46%	Total C ads						
Ads listing both UNIX and C936%Ads listing both C and BASIC312%Ads listing both C and COBOL416%Ads listing both C and DB/DC416%Count Percent of416%Ads that also include C:that ad typeAssembler ads listing C750%UNIX ads listing C969%BASIC ads listing C338%COBOL ads listing C46%			embler an	d C	-		
Ads listing both C and BASIC312%Ads listing both C and COBOL416%Ads listing both C and DB/DC416%Count Percent ofAds that also include C:that ad typeAssembler ads listing C750%UNIX ads listing C969%BASIC ads listing C338%COBOL ads listing C46%				,	9		
Ads listing both C and COBOL416%Ads listing both C and DB/DC416%Count Percent of6%Ads that also include C:10%Ads that also include C:10%Assembler ads listing C7UNIX ads listing C9BASIC ads listing C3COBOL ads listing C4Ads listing C6%					3		
Ads listing both C and DB/DC416%Count Percent of Ads that also include C:Count Percent of that ad typeAssembler ads listing C750%UNIX ads listing C969%BASIC ads listing C338%COBOL ads listing C46%							
Ads that also include C:that ad typeAssembler ads listing C7UNIX ads listing C9BASIC ads listing C3COBOL ads listing C4					4		
Assembler ads listing C750%UNIX ads listing C969%BASIC ads listing C338%COBOL ads listing C46%					Count Per	cent of	
UNIX ads listing C969%BASIC ads listing C338%COBOL ads listing C46%		-			tha		pe
BASIC ads listing C338%COBOL ads listing C46%		-	g C		•		
COBOL ads listing C 4 6%							
					3		
DB/DC ads and C 4 33%					4	6%	
	DB/DC ads a	nd C			4	33%	

C-1

Attachment #1.B

	- RESULTS BY TOPIC listing by type of source	
Total Ads Examined: SURVEY RESULTS	142	
Jobs by Source: Detroit News Computerworld Detroit Free Press	Jobs by Position 105 Programmer 28 Programmer Analyst 9	80 50
Jobs by Type of Openi Company Placed Ad Placement Service	ng 93 49	
Topics listed by all sources COBOL RPG-TOTAL RPG III C CICS Micro Apps. PL/I MS-DOS ASSEMBLER VAX UNIX DB2 DC/DB Data Base FORTRAN IMS JCL BASIC FOCUS ORACLE dBASE dBASE SQL RPG II MVS CMS Macintosh NOVELL PASCAL ADA	Topics listed by particular companies only COBOL RPG-TOTAL RPG III C ASSEMBLER Micro Apps. MS-DOS VAX FORTRAN BASIC CICS Data Base JCL UNIX PL/I dBASE DB2 DC/DB MVS Networking PASCAL RPG II CMS FOCUS IMS ORACLE Macintosh NOVELL ADA	Topics listed by placement orgs. COBOL RPG-TOTAL RPG III CICS PL/I C DB2 DC/DB IMS FOCUS ORACLE UNIX SQL Data Base VAX FORTRAN Micro Apps. MS-DOS CMS JCL Macintosh Networking NOVELL RPG II ADA BASIC dBASE MVS ASSEMBLER

C-2

List of Computer Classes - Alphabetical sequence

		Course t	itle	offere	ed by	:	
Course		# 2 yr		# 4 yr	×,	Total	*
Title		schools		chools		chools	
Accounting Systems	200	1	8%	0	0%	1	3%
Advanced BASIC	300	2	15%	1	5%	3	9%
Advanced C' programming Language	200	1	8%	0	0%	1	3%
Advanced COBOL Programming	200	1	8%	2	10%	3	9%
Advanced Computer Organization	400	0	0%	1	5%	1	3%
Advanced Comp. Prog COBOL II	<b>20</b> 0	· 1	8%	0	0%	1	3%
Advanced Concepts in Computer Science	<b>5</b> 00	0	0%	1	5%	1	3%
Advanced Concepts in Parsing	<b>50</b> 0	0	0%	1	5%	1	3%
Advanced Concepts in Software Development	<b>5</b> 00	0	0%	1	5%	1	3%
Advanced Database Concepts	400	.0	0%	1	5%	1	3%
Advanced Database with 4th Generation Languages	<b>40</b> 0	1	8%	0	0%	1	3%
Advanced FORTRAN	<b>20</b> 0	0	0%	1	5X	1	3%
Advanced Information Systems	<b>20</b> 0	1	8%	0	0%	1	3%
Advanced Microcomputer Concepts for Teachers	500	0	0%	1	5%	1	3%
Advanced Office Systems	<b>40</b> 0	1	8%	1	5%	2	6%
Advanced Office & Telecommunications Systems	400	0	0%	1	5%	1	3%
Advanced PASCAL for Business and Industry	<b>20</b> 0	1	8%	0	0%	1	3%
Advanced Programming Concepts(logic, C')	<b>20</b> 0	1	8%	0	0%	1	3%
Advanced Programming Concepts(OCL, RPG II)	200	1	8%	0	0%	1	3%
Advanced Programming for Microcomputers (BASIC)	<b>20</b> 0	1	8%	0	0%	1	3%
Advanced Programming Language Concepts	500	0	0%	1	5%	1	3%
Advanced Prog. Applications(PASCAL)- Math Dept.	200	1	8%	0	0%	1	3%
Advanced RPG Programming	<b>30</b> 0	1	8%	0	0%	1	3%
Advanced Software Appl. for the Micro(WP,DB,SS)	<b>20</b> 0	1	8%	0	0%	1	3%
Advanced Software Design(C', LISP, ADA, SNOBOL)	400	1	8%	0	0X	1	3%
Advanced Structured COBOL	200	0	0%	1	5%	1	3%
Advanced Structured COBOL Programming	400	0	0%	1	5%	1	3%
Advanced Systems Design and Implementation	400	0	0%	1	5%	1	3%
Advanced Systems Design & Management	400	0	0%	1	5%	1	3%
Advanced Systems Programming&Design(uses COBOL)	400	0	0%	1	5%	1	3%
Advanced Topics in Computer and Info. Science	500	0	0%	1	5%	1	3%
Advanced Topics in Data Management	400	0	0%	1	5%	1	3%
Alternative Programming Languages(APL,LISP,ADA)	200	0	0%	1	5%	· 1	3%
An Intro to Computers with Applications	100	0	0%	1	5%	1	3%
Analysis of Algorithms	<b>60</b> 0	0	0%	1	5%	1	3%
Analysis of Computer Systems	<b>50</b> 0	. 0	0%	1	5%	1	3%
Analysis of File Systems and Structures	<b>30</b> 0	0	0%	1	5%	1	3%
APL Programming	100	0	0%	1	5%	1	3%
Application Systems	<b>20</b> 0	0	0%	1	5%	1	3%
Applications in Cmp Sci(LOGO, PASCAL, BASIC, DB, SS	) 300	0	0%	1	5%	1	3%
Applications Software III/Wordstar	<b>10</b> 0	1	8%	0	0%	1	3X
Applications Software II/Lotus 123	100	1	8%	0	0%	1	3%
Applications Software I/Framework	100	1	8X	0	0%	1	32
Applications/Documentation, Design and Writing	200	Ō	0%	1	5%	1	3%
Applied CIS Developeant Project	400	Ō	0%	1	5%	1	3%
Applied Data Structures	300	Ō	0%	1	5%	ī	3%
Applied Linear Statistical Models	400	Õ	0%	1	5%	ī	3%
Applied Software Development	400	Õ	0%	ī	5%	ī	3%
Artificial Intelligence	300	ō	0%	ī	5X	i	3%
	-	_		-		-	

C-3

.

2 year

4 year

					•		
Artificial Intelligence I	<b>60</b> 0	0	0%	2	10%	2	6%
Artificial Intelligence Programming with LISP	500	0	0%	1	5%	1	3%
Assembler I (Comp Prog -)	100	3	23%	0	0%	3	9%
Assembler II ( Comp Prog - )	<b>20</b> 0	2	15%	0	0%	2	6%
Assembler Language Programming	200	0	0%	4	19%	4	12%
Assembly and Machine Language Programming	200	0	0%	1	5%	1	3%
Assembly Language I	200	0	0%	1	5%	1	3%
Assembly Language II	300	0	0%	1	5%	1	3%
Assembly Language Programming	400	0	0%	1	5X	1	3%
Assembly Language Programming and Comp. Systems	300	0	0%	1	5%	1 1	3X 3X
Assembly Language Programming - Math Dept	200	1	8%	0	0%	1	3x 3%
Audit & Control of Accounting & Info. Systems	<b>400</b> <b>3</b> 00	0. 0	0% 0%	1 1	5% 5%	1	3%
Automated Communications	<b>40</b> 0	0	0%	1	5%	1	3%
Basic Assembly Language BASIC for Business and Industry	100	1	8%	Ō	0%	1	3%
BASIC for Engineers	100	0	0%	1	5%	1	3%
BASIC for Technology ( Not for DPR majors)	200	1	8%	ō	0x	1	3%
BASIC I (BASIC Programming I, Comp Prog -)	100	4	31%	õ	0x	4	12%
BASIC II (BASIC Prog II, Int. BASIC)	200	3	23%	ŏ	0%	3	9%
BASIC Programming	100	2	15%	1	5%	3	9%
BASIC Programming for Microcomputers	100	ī	8%	ō	0%	1	3%
BASIC Prog Math Dept.	100	2	15%	1	5%	3	9%
Basic Systems Analysis	200	1	8%	Ō	0%	1	3%
Business Applications of BASIC Language	200	Ō	0%	1	5%	1	3%
Business Applications of COBOL Language I	200	Ō	0%	1	5%	1	3%
Business Applications of COBOL Language II	200	.0	0%	1	5%	1	3%
Business Applications Programming	<b>20</b> 0	1	8%	0	0%	1	3%
Business Computer Systems and Management	300	1	8%	0	0%	1	3%
Business Con. Software (W.P., data con E. Mail)	100	1	8%	0	0%	1	3%
Business Data Communiactions	<b>40</b> 0	0	0%	1	5%	1	3%
Business Data Management Software(DB, SS)	<b>20</b> 0	1	8%	0	0%	1	3%
Business FORTRAN	<b>20</b> 0	1	8%	0	0%	1	3%
Business Programming - BASIC	<b>20</b> 0	3	23%	0	0%	3	92
Business Programming - RPG III	<b>20</b> 0	1	8%	0	0%	1	3%
Business Quantitative Methods Applications	300	0	0%	1	<b>5%</b>	1	32
Business Statistics Applications	300	0	0%	1	5%	1	3%
Business Systems Analysis and Design	200	1	8%	0	0%	1	3%
Business Systems Applications	400	0	0%	1	5%	1	3%
C Programming Language	200	1	8%	0	0%	1	3%
CAD/CAM Applications	300	0	0%	1	5%	1	3%
Career Practices Seminar	200	1	8%	0	0%	1	3%
CICS Programming	200	1	8%	0	0%	1	3%
CIS Case Studies	400	1	8%	0	0%	1	3%
COBOL and File Management	200	0	0%	1	5%	1	3%
COBOL Applications	<b>4</b> 00 <b>20</b> 0	0	0%	1	5%	1	3%
COBOL I (COBOL Programming I, Comp Prog -) COBOL II (COBOL Prog. II,Comp Prog -)	200	11	85% 62%	1	33%	18	53%
COBOL III (COBOL Prog. III, Comp Prog -)	300	8 2		2	10%	10	29%
Comparative Prog. Langs(APL,LISP,LOGO,4th,Pilot)			15%	0	0%	2	6X
Comparty Lange. (BASIC, PL/I, PASCAL, FORTRAN, ALGOL)		0	0X 8X	1 0	5X 0X	1	3%
Compiler Construction(or Compir. Design)	<b>5</b> 00	0	8x 0%	4	19%	1 4	3X 12Y
Compiler Design and Implementation	500	0	0%	4	19% 5%	4	12%
Computation Theory	500 500	0	0%		5x 5x		3%
Computational Algorithms: Analysis	<b>60</b> 0	0		1		1 1	3%
Computational Modeling Laboratory	<b>50</b> 0	0	0X 0X	1	5X 5X	1	3%
Computational Modeling of Comples Systems	500	0	0%	1	5x 5x	1	3X 3X
		U	02	T	jy	T	JÅ
- · ·							

Course List - Page 2

i -

.

· .. ·

C-4

2 year

4 year

						•		
	Computational Models and Problem Solving	<b>20</b> 0	Ó	0%	1	5%	1	3%
	Computer and Info Processing (general)	100	1	8%	0	0%	1	3%
	Computer Applications in Classroom Instruction	500	0	0%	1	5%	1	3%
	Computer Applications in Educational Admin.	500	0	0%	1	5%	1	3%
	Computer Architecture	300	2	15%	0	0%	2	6%
	Computer Concepts for Public Administrators	500	0	0%	1	5%	1	3%
	Computer Concepts(WP, SS, Apps and literacy)	100	1	8%	0	0%	1	3%
	Computer Functions(DB, Langs, Lit)	100	1	8%	0	0%	1	3%
	Computer Fundamentals	100	0	0%	1	5%	1	3%
	Computer Generated Business Graphs	100	1	8%	0	0%	1	3%
	Computer Graph Structures	600	0	0%	1	5%	1	3%
	Computer Graphics	200	0	0%	2	10%	2	6%
	Computer Graphics	500	1	8%	4	19%	5	15%
	Computer Information Systems	100	0	0%	1	5%	1	3%
	Computer Literacy	100	2	15%	0	0%	2	6%
	Computer Marketing I	200	0	0%	1	5%	1	3%
	Computer Marketing II	300	0	0%	1	5%	1	3%
	Computer Networking Principles	400	Ō	0%	1	5%	1	3%
	Computer Networks and Distributed Systems	500	Ō	0%	1	5%	1	3%
	Computer Networks I	500	Ō	0%	ī	5%	1	3%
	Computer Operating Systems	500	Ō	0%	3	14%	3	9%
	Computer Operating Systems and Applications	100	Õ	0%	1	5%	1	3%
	Computer Operating Systems (Survey)	100	1	8%	Ō	0%	1	3%
	Computer Operations Internship	100	1	8%	ō	0%	1	3%
2.1	Computer Operations(operator tasks)	200	4	31%	ō	0%	4	12%
	Computer Organization	300	ō	0%	4	19%	4	12%
	Computer Organization and assembly Language	200	ŏ	0x	1	5%	i	3%
	Computer Organization and Systems	300	ŏ	0x	1	5%	1	3%
	Computer Prog Applications (Field work, careers)	200	1	8%	ō	0%	ī	3%
	Computer Program Design	100	i	8%	ŏ	0x	i	3%
	Computer Programming and Numeric Methods	200	ō	0%	1	5%	1	3%
	Computer Programming I ( uses PASCAL)	100	. 0	0%	2	10%	2	6%
	Computer Programming II (uses PASCAL)	100	. 0	0%	2	10%	2	6%
	Computer Programming in COBOL I	300	Ő	0%	1	5%	1	3%
	Computer Programming in COBOL I	300	0	0%	1	5%	1	3%
	Computer Programming In COBOL II	<b>20</b> 0	1	8%	0	0%	1	3%
		100	0	0X 0X	1	5%	1	3% 3%
	Computer Programming ( uses BASIC)		•		-		-	<b></b>
	Computer Science Content for Elementary Teachers		- 0	0%	1	5%	1	3%
	Computer Science I (uses PASCAL)	100	0	0%	2	10%	2	6% 6%
	Computer Science II (uses PASCAL)	200	0	0%	2	10%	2	6X
	Computer Science Overview	100	0	-0%.		5%	1	3%
	Computer Science Seminar	500	0	0%	1	5%	1	3%
	Computer Software Tools(SS, DB, WP)	100	1	8%	0	0%	1	3%
	Computer Systems Design	200	1	8%	0	0%	1	3%
	Computer Systems Sales and Marketing	400	1	8%	0	0%	1	3%
	Computer Theory	100	1	8%	0.	0%	1	3%
	Computer Usage for the Behaviorial Scientist	500	0	0%	1	5%	1	3%
	Computer Usage(Business)	100	1	8%	0	0%	1	37
	Computerized Accounting Systems	200	1	8%	0	0%	1	3%
	Computers and Mankind	200	0	0%	1	5%	1	3%
	Computers and Society	100	0	0%	3	14%	3	9%
	Computers and the Schools	400	0	0%	1	5%	1.	3%
	Computers for the Non-Specialist	100	0	0%	1	5%	1	3%
	Computers in Business	100	2	15%	0	0%	2	6%
	Computers in Business I	<b>20</b> 0	0	0%	1	5%	1	3%
	Computers in Business II	<b>3</b> 00	0	0%	0	0%	0	0%
	• •							

Course List - Page 3

C-5

2 year

Computing and Data Processing Math	100	0	0%	0	0%	0	0%
Computing for Elementary School Teachers	<b>20</b> 0	0	0%	1	5%	1	3%
Cooperative Education	400	0	0%	1	5%	1	3%
Cooperative Education in Computer Science	300	0	0%	1	5%	1	3%
Cooperative Education Project	400	Ō	0%	1	5%	1	3%
Cooperative Ed. in Operatns Research & Info Syst	300	ŏ	0%	1	5%	1	3%
Cooperative Field Experience	300	Ő	0%	i	5x	1	3%
	200	0 0	0%	1	5%	1	3%
Co-op I : Computer Operations				1	5%	1	3%
Co-op II: Programming/Analysis	400	0	0%				
Co-op Operations	200	1	8%	0	0%	1	3%
Co-op Programming	200	1	8%	0	0%	1	3%
Current Topics	400	0	0%	1	5%	1	3%
Data and File Structures	300 -	0	0%	1	5%	1	3%
Data Base Concepts	<b>20</b> 0	1	8%	0	0%	1	3%
Data Base Concepts	<b>3</b> 00	0	0%	1	5%	1	3%
Data Base Concepts and Facilities	300	0	0%	1	5%	1	3%
Data Base Concepts & Applications / dBASE	<b>20</b> 0	1	8%	0	0%	1	3%
Data Base Design	400	1	8%	1	5%	2	6%
Data Base Implementation	400	0	0%	1	5%	1	3%
Data Base Management Systems I	600	Ō	0%	1	5%	1	3%
Data Base Management( or DB Mgt Systems)	400	1	8%	6	29%	7	21%
Data Base Principles	400	ō	0%	ĩ	5%	1	3%
Data Base Processing(and Utilities)	200	3	23%	ō	0x	3	9%
	300	0	0%	1	5%	1	3%
Data Base Program Development			0%	1	5%	1	3%
Data Base Program Development	300	0					
Data Base Systems	400	0	0%	2	10%	2	6X
Data Communications	200	0	0%	0	0%	0	0%
Data Communications and Networks	400	2	15%	1	5%	3	9%
Data Files and Data Bases	300	1	8%	0	0%	1	3%
Data Management Concepts	400	0	0%	1	5%	1	3%
Data Processing Policy and Management	400	0	0%	1	5 <b>%</b>	1	3%
Data Processing Project	<b>50</b> 0	0	0%	1	5%	1	3%
Data Structures	500	0	0%	2	10%	2	6%
Data Structures	200	2	15%	2	10%	4	12%
Data Structures and Algorithms	<b>20</b> 0	0	0%	2	10%	2	6%
Data Structures and File Processing	300	0	0%	2	10%	2	6%
Decision Support and Expert Systems	400	Ō	0%	1	5%	1	3%
Decision Support Systems	400	2	15%	2	10%	4	12%
Design and Analysis of Algorithms	500	õ	0%	1	5%	1	3%
Design and Anlys. of Algorithms&Data Structures	300	ŏ	0x	1	5%	1	3%
	<b>500</b>	-		-			
Digital Computer Design		1	8%	1	5%	2	6X
Digital Image Processing	<b>50</b> 0	0	0%	1	5%	1	3%
Directed Studies in Computer Information Systems		0	0%	1	5%	1	3%
Directed Study	400	0	0%	2	10%	2	6%
Directed Study in Computer Science	400	0	0X	2	10 <b>%</b>		<b>6%</b>
Discrete mathematical Structures	<b>30</b> 0	0	0%	1	5%	1	3%
Discrete Simulation	400	0	0%	1	5%	1	3%
Distributed Data Processing	400	0	0%	2	10%	2	6%
Distributed Systems I	500	0	0%	1	5X	1	3%
EDP Audit and Controls	400	0	0%	· 1	5%	- 1	3%
Electronic Instrumentation: Interfacing Technique		Ō	0%	ī	5%	ī	3%
Electronic Spreadsheet Applications (SS)	100	ō	0X	ī	5%	1	3%
Electronic Spreadsheets(Lotus SS)	200	2	15%	ō	0x	2	6X
Elementary Programming Projects	200	0 0	0%	1			
Evaluation & Application of Computer Hardeware	400	0	0%	-	5%	1	3%
		_		1	5X	1	37
Expert Systems Programming / LISP	400	1	8%	0	0%	1	3%

C-6

2 year

Fault-Tolerant Computer Architecture	<b>60</b> 0	0	0%	1	5%	1	3%
Field Experience	100	1	8%	0	0%	1	3%
File and Data Base Management	<b>20</b> 0	0	0%	1	5%	1	3%
File Manipulation Techniques	<b>3</b> 00	0	0%	1	5%	1	3%
Flowcharting and Structured Design	100	0	0%	0	0%	0	0%
FORTRAN for Business Applications	400	0	0%	1	5%	1	3%
FORTRAN IV	100	1	8%	1	5%	2	6%
FORTRAN Programming	<b>20</b> 0	1	8%	2	10%	3	9%
FORTRAN Prog Math Dept.	<b>20</b> 0	1	8%	1	5%	2	6%
FORTRAN(FORTRAN Programming, Comp Prog -)	<b>30</b> 0	3	23%	3	14%	6	18%
Fundamentals of Electronic Computers(general)	<b>10</b> 0	1	8%	0	0%	1	3%
Fundamentals of Pattern Recognition	400	0	0%	1	5%	1	3%
Graduate Research in Computer Science	<b>50</b> 0 ·	0	0%	1	5%	1	3%
High Level Languages(4th gen A.I.)	<b>20</b> 0	1	8%	0	0%	1	3%
Honors Thesis	500	0	0%	1	5%	1	3%
IMS Data Base Coding	400	0	0%	1	5%	1	3%
IMS Data Base Design	<b>20</b> 0	0	0%	1	5%	1	3%
IMS Data Communication Coding	400	0	0%	1	5%	1	3%
IMS Programming I	<b>20</b> 0	2	15%	0	0%	2	6%
Independent Study	<b>20</b> 0	1	8%	4	19%	5	15%
Independent Study in Computer Science	<b>40</b> 0	0	0%	2	10%	2	6%
Information and Decision Support Systems I	400	0	0%	1	5%	1	3%
Information and Decision Support Systems II	400	0	0%	1	5%	1	3%
Information Center : Function & Mgt.	<b>3</b> 00	1	8%	0	0%	1	3%
Information Resource Management	400	0	0%	1	5%	1	3%
Information Resource Management	<b>50</b> 0	0	0%	1	5%	1	3%
Information Systems	200	1	8%	1	5%	2	6%
Information Systems Analysis and Design	300	0	0%	1	5%	1	3%
Information Systems Design and Projects	400	0	0%	1	5%	1	3%
Information Systems Design using COBOL	<b>30</b> 0	0	0%	1	5%	1	3%
Information Systems Programming & Installation	400	.0	0%	1	5%	1	3%
Information Systems - Analysis and Design I	300	0	0%	2	10%	2	6%
Information Systems - Analysis and Design II	300	0	0%	1	5%	1	3%
Information Systm. for Decision Making(DB, WP, SS)	300	0	0%	1	5%	1	3%
Information Systm. Software Evaluation & Testing	400	0	0%	1	5%	1	3%
Internship	400	0	0%	4	19%	4	12%
Internship in Computer Science	300	0	02	1	5%	1	3%
Intro BASIC for Business Applications	200	1	8%	1	5%	2	6%
Intro Microcmp Concpts for Teachers (uses BASIC)	500	0	0%	1	5%	1	3%
Intro to Algorithmic Techniques	<b>30</b> 0	0	0%	1	5%	1	3%
Intro to Artificial Intelligence Techniques	<b>50</b> 0	0	0%	1	5%	1	3%
Intro to Automata Theory	<b>30</b> 0	0	0%	1	5%	1	3%
Intro to Automata Theory, Lang. and Computation	400	0	0%	1	5%	1	3%
Intro to Business Appl. Programming (uses BASIC)	200	0	0%	1	5%	1	32
Intro to Business Info Syst. (Lang. not listed)	200	Ō	0%	1	5%	1	3%
Intro to Business Telecommunications	200	1	8%	ō	0%	ī	3%
Intro to Computation Theory	400	Ō	0%	1	5%	1	3%
Intro to Computer Graphics	400	Ō	0%	ī	5%	1	3%
Intro to Computer Info Systems (General)	100	1	8%	2	102	3	9%
Intro to Computer Modeling and Simulation	500	Ō	0%	1	5 <b>X</b>	1	3%
Intro to Computer Networking	500	ō	0%	1	5%	1	3%
Intro to Computer Prog - COBOL I	100	1	8%	Ō	0x	1	3%
Intro to Computer Programming Using BASIC	100	ō	0x	ĭ	5%	1	3%
Intro to Computer Programming (logic, BASIC)	100	2	15%	ō	02	2	5x 6X
Intro to Computer Programming(FORTRAN)	100	1	8%	1	5%	2	6%
Intro to Computer Programming(No language listed)	200	2	15%	ō	0%	2	6X
		-		v	~~	£	

.

Course List - Page 5

.

•

C-7 2 year 4 year total

			_	_			
Intro to Computer Science I (uses PASCAL)	100	0	0%	2	10%	2	6%
Intro to Computer Science II (uses PASCAL)	100	0	0%	1	5%	1	3%
Intro to Computer Science III (uses PASCAL)	100	0	0%	1	5%	1	3%
Intro to Computer Science (Language not listed)	100	0.	0%	1	5%	1	3%
Intro to Computer Software Usage (1 hr)	100	1	8%	0	0%	1	3%
Intro to Computer Systems(Int to Comptng. Syst.)	400	0	0%	2	10%	- 2	6%
Intro to Computers for Business and Industry	100	1	8%	0	0%	1	3%
Intro to Computers for the Home	100	1	8%	0	0%	1	3%
Intro to Computers (uses BASIC)	100	Ō	0%	1	5%	1	3%
Intro to Computers(or Intro to Comp Sci)	100	1	8%	4	19%	5	15%
Intro to Computing	100	Ō	0%	2	10%	2	6%
Intro to Computing (uses PASCAL)	100	Õ	0%	1	5%	1	3%
Intro to Comp. Processing Operations(Op. Traing)	200	Ō	0%	1	5%	1	3%
Intro to Comp. Science I (Language not listed)	100	Ŏ	0%	1	5%	1	3%
Intro to Comp. Science II (Language not listed)		ō	0%	ī	5%	ī	3%
Intro to Data Base Mgt. ( dBASE III+)	200	1	8%	ō	0%	1	3%
Intro to Data Processing (Apps)	100	ī	8%	ī	5%	2	6%
Intro to Discrete Structures	200	ō	0%	i	5%	1	3%
Intro to FORTRAN Programming	100	ŏ	0%	1	5x	ī	3%
Intro to Information Processing(Apps & BASIC)	100	Õ	0%	1	5%	1	3%
Intro to Information Systems	500	Ő	0%	1	5%	i	3%
•	300	0 0	02	1	5%	1	3%
Intro to Information Systems	100	1	8%	Ō	0%	1	3%
Intro to LISP Programming	-					1	3% 3%
Intro to Management Science	300	0	0%	1	5% 5%	1	
Intro to Microcomputers(SS,DB,WP)	300	0	0%	1	5X		3%
Intro to Microprocessors	400	0	0%	1	. 5%	1	3%
Intro to Modelling and Simulation	500	0	0%	1	5% 5~	1	3%
Intro to Numerical Analysis	200	0	0%	1	5%	1	3%
Intro to Numerical Methods	400	0	0%	1	5%	1	3%
Intro to Operating Systems Software	300	0	0%	1	5%	1	3%
Intro to Pattern Recognition & Computer Vision	500	0	0%	1	5%	1	3%
Intro to Programming Languages (Lang not listed)	200	0	0%	1	5%	1	3%
Intro to Programming Languages (Survey several)	100	1	8%	0	0%	1	3%
Intro to Programming (Language not listed)	100	0	0%	1	5%	1	3%
Intro to Programming (uses PASCAL)	500	0	0%	1	5 <b>%</b>	1	3%
Intro to System Design and Analysis	300	0	0%	1	5%	1	3%
Intro to Theoretical Computer Science	400	0	0%	1	5 <b>%</b>	1	3%
Introductory Programming: ALGOL	300	0	0%	1	5 <b>%</b>	1	3%
Introductory Programming: FORTRAN	300	0	0%	1	5%	1	3%
Issues in Computing & Society	400	0	0%	1	5%	1	3%
Job Control Language	<b>20</b> 0	1	8%	1	5 <b>%</b>	2	6%
Languages II:Compiler Design & Construction	400	0	0X	1	5%	1	3%
Languages I: Survey of Charctr. & Implement Issues		0	0%	1	5X	1	3%
Large System Data Base	<b>2</b> 00	1	8%	0	0%	1	3X
Linear Programming	400	0.	0%	1	<b>5X</b> -	· 1	3%
Logic Circuit Design	<b>30</b> 0	0	0%	1	5X	1	3%
Logic of Programming	400	0	0%	1	5X	1	3%
LOGO	200	0	0%	1	5%	1	3%
Machine Architecture and Assembler Language	400	1	8%	0	0%	1	3%
Management Systems	300	0	0%	1	5%	1	3%
Mathematics for Computing	100	1	8%	0	0%	1	3%
Matrix Computation I	600	ō	0%	1	5%	ī	3%
Methods of Teaching Cmp Sci in Secondary Schools		Ō	0%	ī	5%	î	3%
Micro Packages	100	1	8%	ō	0x	1	3%
Microcomputer Applications	100	ō	0x	1	5%	1	3%
Microcomputer Appltn Data Base Mgt. Syst.	100	1	8%	Ô	0%	1	3%
		•		v		T	5.6
				•			

Course List - Page 5

•

1 . . .

.

C-9 2 year 4 year total

Microcomputer Appltn Electronic Filing	100	1	8%	0	0%	1	3%
Microcomputer Apptln Electronic Spreadsheet	100	2	15%	0	0%	2	6%
Microcomputer Architecture	<b>30</b> 0	1	8%	2	10%	3	9%
Microcomputer Database Concepts	100	1	8%	0	0%	1	3%
Microcomputer Designs and Applications	300	1	8%	1	5%	2	6%
Microcomputer Literacy	100	1	8%	0	0%	. 1	3%
Microcomputer Prog for Beginners(BASIC)	<b>10</b> 0	0	0%	0	0%	. 0	0%
Microcomputer Programming and Circuit Design	<b>2</b> 00	1	8%	1	5%	2	6%
Microcomputer Spreadsheet Concepts	100	1	8%	0	0%	1	3%
Microcomputer Systems and Applications	<b>30</b> 0	0	0%	1	5%	1	3%
Microprogrammed Computer Design	600	0	0%	1	5%	1	3%
Microprogramming (Microprocessors)	400	1	8%	1	5%	2	6%
Micros in Business	<b>100</b>	1	8%	0	0%	1	3%
Micro- FORTRAN	<b>30</b> 0	2	15%	0	0%	2	6%
Micro-Assembler Programming	<b>30</b> 0	2	15%	0	0%	2	6%
Micro-BASIC	<b>10</b> 0	1	8%	0	0%	1	3%
Micro-COBOL	400	1	8%	0	0%	1	3%
Micro-Computer Applications	100	4	31%	0	0%	4	12%
Micro-Data Base	100	1	8%	0	0%	1	3%
Micro-Decision Support	400	1	8%	0	0%	1	3%
 Mini & Micro Computers (Architecture, etc.)	500	0	0%	1	5%	1	
Minicomputer Laboratory	400	0	0%	1	5%	1	3%
MS-DOS Commands	100	2	15%	Ō	0%	2	6%
Numerical Analysis I: Introductory Survey	400	Ō	0%	1	5%	1	3%
Numerical Linear Algebra	300	Ō	0%	1	5%	1	3%
On-Line Computer Applications	300	1	8%	Ō	0%	1	3%
On-Line Programming	400	ō	0%	1	5%	1	3%
On-The-Job-Training	100	Ō	0%	ō	0%	ō	0%
Operating Systems	500	Ō	0%	4	19%	4	12%
Operating systems and Job Control	200	1	8%	Ō	0%	.1	3%
Operating Systems Concepts	400	ō	0%	1	5%	1	3%
Operating Systems I	300	ŏ	0x	ī	5%	î	3%
Operating Systems II	300	ŏ	0%	2	10%	2	6%
Operating Systems - Math Dept	200	ō	0%	1	5%	ī	3%
Operating Systems (OS Concepts)	300	2	15%	1	5%	3	9%
Operating Systems/UNIX	200	2	15%	ō	0%	2	6%
Operating Syst. and Computer Architecture	200	ō	07	1	5%	1	3%
Operations Research	400	ŏ	0x	1	5%	1	3%
Optimization Theory	500	ŏ	0x	1	5x	1	3%
Organization of Programming Languages	<b>20</b> 0	ŏ	0x	ō	0x	ō	0%
PASCAL	200	ŏ	0x	ĩ	5%	1	3%
PASCAL for Business and Industry	100	ŏ	0x	Ō	0x	Ō	0%
PASCAL for the Liberal Arts	100	ŏ	0x	1	5X	1.	3%
PASCAL Prog - Math Dept.	200	2	15x	ō	0x	2	6%
PASCAL Programming(Intro to -)	200	2	15%	1	5X :	3	9%
PC Operations I (Intro to use and DOS)	100	2	15%	ō	0%	2	5x 6x
PC Operations II (Use and more DOS)	100	ĩ	8%	Ő	0%	1	32
PL/I	200	Ó	0%	1	5%	1	3%
PL/I Programming I (Comp Prog -)	400	4	31%	4	19%	· 8	
PL/I Programming II	400	1	8%	-	0%	1	24%
Practical Applications on Microcomputers	100	1	8X 8X	0	0%		3%
Practicum in Programming Languages (COBOL, FORTRAN		0		0		1	3%
Principles of BASIC Programming			0%	1	5X	1	3%
	100	1	8%	0	0%	1	3%
Principles of Business Computer Systems	100	2	15%	0	0%	2	6X
Principles of COBOL Programming	100	1	8%	0	0%	1	3%
Principles of Computer Graphics	<b>20</b> 0	0	02	0	0%	0	0%

•

					•		
Principles of Computer Info. Systems (WP,DB,SS)	100	0	0%	1	5%	1	3%
Principles of Computer Programming/PASCAL	100	1	8%	· 0	0%	1	3%
Principles of Computer Science - Math Dept.	<b>20</b> 0	0	0%	1	5%	1	3%
Principles of Comp. Info. Processing(Prog & Apps		3	23%	0	0%	3	9%
Principles of Data Processing(general)	100	1	8%	1	5%	2	6%
Principles of Data-Base Management	<b>40</b> 0	0	0%	2	10%	. 2	6%
Principles of Natural Computing	500	0	0%	1	5 <b>%</b>	1	3%
Principles of Programming Languages	<b>20</b> 0	0	0%	1	5 <b>%</b>	1	3%
Principles of P. L. (ALGOL, PL/I, ADA, PASCAL, LISP)	<b>50</b> 0	0	0%	• 1	5%	1	3%
Principles of RPG Programming	100	1	8%	0	0%	1	3%
Principles of Structured Prog. (No Lang. Listed)	100	1	8%	0	0%	1	3%
Professional Concerns for Computer Scientists I		0	0%	1	5%	1	3%
Professional Concerns for Computer Scientists II		0	0%	1	5%	1	3%
Professional Practice in Computer Science	<b>40</b> 0	0	0%	1	5%	1	3%
Program Correctness and Problem Specification	<b>6</b> 00	0	0%	1	5%		3%
<b>Program</b> Design and Development(BASIC)	100	1	8%	0	0%	1	3%
Programmimg Language Concepts	<b>50</b> 0	1	8%	1	5%	2	6%
Programming Languages for Educators	<b>30</b> 0	0	0%	1	5%	1	3%
Programming and Applications with Microcomputers	200	0	0%	1	5 <b>%</b>	1	3%
Programming and Systems Techniques using RPG II	<b>20</b> 0	0	0%	1	5%	1	3%
Programming Applications I : RPG II	200	Ó	0%	1	5 <b>%</b>	1.	
Programming Applications II : COBOL	<b>20</b> 0	0	0%	1	5%	1	3%
<b>Programming Applications III : PASCAL</b>	300	0	0%	1	5%	1	3%
Programming in BASIC PLUS	<b>20</b> 0	0	0%	1	<b>5%</b>	1	3%
Programming in C'	<b>3</b> 00	2	15%	0	0%	2	6%
Programming in COBOL	<b>20</b> 0	0	0%	1	5%	1	3%
Programming in FORTRAN	<b>20</b> 0	0	0%	1	5%	1	3%
Programming Langs.: Procedural, Nonprcd. & 4th Gen		0	0%	1	5%	1	3%
Programming Language Concepts	400	0	0%	1	5 <b>%</b>	1	3%
Programming Languages (Language not listed)	400	0	0%	3	14%	3	9%
Programming Languages(BASIC,FORTRAN,PASCAL)	<b>30</b> 0	0	0X	1	5 <b>%</b>	1	3%
Programming Logic	100	1	8%	0	0%	1	3%
Programming Systems Design	500	0	0%	1	5%	1	3%
Programming Techniques	200	0	0%	1	5%	1	3%
Programming the Microcomputer for Teachers	500	0	0%	1	5%	1	3%
Programming with PL/I	<b>20</b> 0	0	0%	1	5%	1	3%
Programming with 'C'( C' Prog.)	200	1	8%	0	0%	1	3%
Programminng in BASIC	100	0	0%	1	5%	1	3%
Progra. Lang. (PASCAL, ALGOL, PROLOG, LOGO, FORTRAN)	300	0	0%	1	5%	1	3%
Quantative Computer Methods	200	1	8%	0	0%	1	3%
Quantitive Methods for Management	200	0	0%	1	5%	1	3%
Beading and Research	500	0	0%	1	5%	1	3X
Report Program Generator	200	0	0%	1	5%	1	3%
Robotics Applications	300	0	0%	1	5%	1	3X
<b>BPG II - Advanced BPG II</b>	<b>2</b> 00	3	23%	0	0%	3	9%
RPG III	<b>2</b> 00	1	8%	1	5%	2	6%
RPG II(RPG)	100	4	31%	1	5%	5	15%
RPG Programming I	200	2	15%	2	10%	4	12%
RPG Programming II	<b>20</b> 0	3	23%	0	0%	3	9%
Scientific Programming in FORTRAN 77	<b>20</b> 0	0	0%	1	5%	1	3%
Scientific Programming (uses FORTRAN)	<b>50</b> 0	0	0%	1	5%	1	3%
Selected Research Topics in Computer Science	400	0	0%	1	5%	1	3%
Seminar and Project Design for educators	400	0	0%	1	5%	1	3%
Seminar in Systems Design	300	2	15%	0	0%	2	6%
Senior Thesis	500	0	0%	1	5%	1	3%
Simualtion of Discrete Event Systems	500	0	0%	1	5%	1	3%

Course List - Page 8

-

-

C-10

	Simulation of Continuous Systems	500	0	0%	· 1	5%	1	3%
	Simulation Using FORTRAN	300	0	0%	1	5%	1	3%
	Small Computer Appl. Software(DB, SS, WP)	<b>20</b> 0	1	8%	0	0%	1	3%
	Small Computer Systems Architecture	<b>20</b> 0	1	8%	0	0%	1	3%
	Software and Hardware Concepts	300	0	0%	1	5%	· 1	3%
	Software and Hardware Selection & User Training	400	1	8%	0	0%	. 1	3%
	Software Applications II (Business Software)	300	1	8%	0	0%	1	3%
,	Software Applications ( Survey types of apps)	100	2	15%	0	0%	2	6%
	Software Desing and Programming Techniques	200	0	0%	1	5%	1	3%
	Software Engineering	400	0	0%	2	10%	2	6%
	Software Engineering I	400	0	0%	1	5%	1	3%
	Software Engineering II	400	0	0%	1	5%	1	3%
	Software Engineering Principles	<b>400</b> ·		0%	1	5X	1	3%
	Software Systems Development	500	0	0%	1	5%	1	3%
	Software Tools(WP,DB,SS)	100	0	0%	0	0%	0	0%
	Special Problems	300	0	0%	1 1	5% 5%	1	3% 3%
	Special Projects in Computer Science	400	0	0%	_	5% 5%	1 1	3% 3%
	Special Studies	400	0	0X 0X	1 2	5%	2	5% 6%
	Special Topics	<b>30</b> 0 <b>20</b> 0	0	0%		10% 5%	1	3%
	Special Topics in Computer Information Systems		0		1 2	10%	2	5x 6%
	Special Topics in Computer Science	500	0	0%	2 4	19%	4	12%
	Special Topics in Computer Science	400	0	0X 0X	4	19% 5%	4	3%
	Special topics in Computer Science for Education		0	0%	1	5x 5x	1	3%
	SPSS : Computerized Analysis for Research Structured COBOL	100 100	0 0	0%	1	5x 5x	1	3%
	Structured COBOL Programming I	200	0	0%	1	5%	1	3%
	Structured COBOL Programming I Structured COBOL Programming II	200	0	0%	1	5%	1	3%
	Structured COBOL Programming II Structured COBOL Programming III	200	0	0%	1	5%	1	3%
	Structured Program Design	300	Ö	0%	1	5%	1	3%
	Structured Program Design (Lang not listed)	200	Ő	0%	1	- 5%	î	3%
	Structured Programming in BASIC	100	1 1	8%	ō	07	1	3%
	Structured Programming in COBOL	200	ō	0%	1	5%	î	3%
	Structured Programming With PASCAL	100	1	8%	ō	0%	1	3%
	Structures of Compilers I	600	Ō	0%	1	5%	ī	3%
	Survey of Computer Science	500	0	0%	1	5%	1	3%
	Survey of Computing	100	0	02	1	5%	1	3%
	Survey of Modern Programming Languages	100	1	8%	0	0%	1	3%
	Switching Theory	400	0	0%	1	5%	1	3%
	System Analysis and Design Workshop I	400	0	0%	1	5%	1	3%
	System Analysis and Design Workshop II	400	0	0%	1	5%	1	3%
	System Simulation	<b>30</b> 0	0	.0%	1	5X	1	3%
·	Systems Analysis	<b>10</b> 0	1	8%	2	10%	3	9%
	Systems Analysis and Design II	<b>20</b> 0	1	8%	0	0%	1	3%
	Systems Analysis and Design ( I )	<b>20</b> 0	2	15%	3	14%	5	15%
	Systems Design	400	0	0%	1	5%	1	3%
	Systems Developemnt II (apply first course)	<b>20</b> 0	1	8%	0	0%	1	3%
	Systems Development I/& Design( Syst. Analyst.)	<b>20</b> 0	1	8X	0	0%	1	3%
	Systems Development Methods ( Syst. Analyst)	<b>20</b> 0	2	15%	0	0%	2	<b>6%</b>
	Systems Development Project	400	1	8X	0	0%	1	3%
	Systems I ( Business Systems)	100	1	8%	0	0%	1	3%
	Systems II (Systems Analyst)	200	- 1	8%	0	0%	1	3%
	Systems Implementation	400	0	0%	1	5%	1	3%
	Systems Management	400	0	0%	1	5%	1	3%
	Systems Organization and Analysis	400	0	0%	1	5%	1	3%
	Systems Programming	400	0	0%	1	5 <b>%</b>	1	3%
	Systems Programming Concepts	<b>20</b> 0	. 0	0%	1	5%	1	3%

Course List - Page 9

e - . . .

C-11

2 year

4 year

Systems Programming II	300	0	0%	1	5 <b>X</b>	1	3%
Systems Programming I(Assembler, C')	300	0	0%	1	5%	1	3%
Systems Programming/ C'	200	1	8%	0	0%	1	3%
Systems Software	300	0	0%	1	5%	1	3%
SYS/36 Operations I	<b>10</b> 0	1	8%	0	0%	1	3%
SYS/36 Operations II	100	1	8%	0	0%	. 1	3%
Teaching of Computer Science	<b>20</b> 0	0	0%	1	5 <b>%</b>	1	3%
Teaching of Secondary School Computer Science	400	0	0%	. 1	5%	1	3%
Telecomminications	<b>20</b> 0	1	8%	0	0%	1	3%
<b>Telecommunications and Teleprocessing</b>	400	0	0%	1	5%	1	3%
Theory of Adaptable Systems	600	0	0%	1	5%	1	3%
Theory of Computation	500	0	0%	3	14%	3	9%
Theory of Computer Graphics	<b>50</b> 0	0	0%	1	5%	1	3%
Theory of Computing	300	0	0%	1	5%	1	3%
Thesis	400	0	0%	1	5%	1	3%
Topics	400	0	0%	1	5%	1	.3%
Topics in Computer and Information Science	400	0	0%	1	5%	1	3%
Topics in Computer Information Systems	500	0	0%	1	5%	1	3%
Topics in Computer Science	300	0	0%	2	10%	2	6%
UNIX Operating System/ C' Language	100	1	8%	0	0%	1	3%
Utility Routines and Operating Systems	400	1	8%	0	0%	1	3%
Work Experience	200	1	8%	0	0%	1	3%

2 year

- -

4 year

Analysis of Course Offerings By Type of school

Notes:

۱

- 1) Any classes listed as Data Entry or Keyboarding classes were not included in the survey
- 2) The Level catagory is listed only as a guide. The 100 etc. comes from the course number listed in the catalog. In cases like Computer Graphics that are offered in several levels they were grouped into a high and a low level.

	Т	ERMS LIS	TED BY TO	TAL COUN	Г	
Classes that	2 yr sch.	2 yr	4 yr	4 yr		total
have the string:	count a		count a	vg/sch	count a	vg/sch
COBOL	26	2.00	30	1.43	56	1.65
Appl	22	1.69	32	1.52	54	1.59
BASIC	28	2.15	16	0.76	44	1.29
Micro	29	2.23	15	0.71	44	1.29
Data Base	12	0.92	19	0.90	31	0,91
PASCAL	9	0.69	22	1.05	31	0.91
FORTRAN	11	0.85	19	0.90	30	0.88
Analysis	6	0.46	22	1.05	28	0.82
<b>Operating</b> Sys	7	0.54	16	0.76	23	0.68
RPG	17	1.31	6	0.29	23	0.68
Assem	9	0.69	11	0.52	20	0.59
PL/I	6	0.46	7	0.33	13	0.38
SS	7	0.54	6	0.29	13	0.38
Data Stru	2	0.15	10	0.48	12	0.35
Structured	3	0.23	9	0.43	12	0.35
Architecture	5	0.38	5	0.24	10	0.29
C'	8	0.62	1	0.05	9	0.26
Decision	3	0.23	6	0.29	9	0.26
Graphics	1	0.08	8	0.38	9	0.26
Network	2	0.15	5	0.24	7	0.21
Edu	0	0.00	6	0.29	6	0.18
IMS	2	0.15	3	0.14	5	0.15
Intell	0	0.00	5	0.24	5	0.15
Distributed	0	0.00	4	0.19	4	0.12
APL	0	0.00	3	0.14	3	0.09
Expert	1	0.08	1	0.05	2	0.06
UNIX	1	0.08	0	0.00	1	0.03

. ·

Atachment #2.C

#### Listing of key strings by type of school

List by total count List by 2 year count COBOL Appl BASIC Micro Data Base PASCAL FORTRAN Analysis **Operating Sys** RPG Assem PL/I SS Data Stru Structured Architecture C' Decision Graphics Network Edu IMS Intell Distributed APL Expert UNIX

Micro BASIC COBOL Appl RPG Data Base FORTRAN Assem PASCAL C' **Operating Sys** SS Analysis PL/I Architecture Decision Structured Data Stru IMS Network Expert Graphics UNIX APL Distributed Edu Intell

 $C - I \mathcal{L}$ 

List by 4 year count Appl COBOL Analysis PASCAL Data Base FORTRAN BASIC **Operating Sys** Micro Assem Data Stru Structured Graphics PL/I Decision Edu RPG SS Architecture Intell Network Distributed APL IMS C' Expert UNIX

÷ \_

Attachment #3.A

·~ -

Program Requirements Survey - Results by Topic Listed by order of total number of schools requiring a given topic

2

•.•

..

# Progras =	49			Two year P	rograms :		Four year	Programs	
	Total number	% of all	‡ classes	Number offered =		22	Number offered =		27
	of schools	schools	required	# schools	X 2 year # cla	18995	# schools	% 4 year #	<b>classe</b> s
TOPIC	requiring:	listed	per school	requiring		chool	requiring	schools /	school
CÓBOL	36	73.5%	1.67	17	77.3% -	1.71	19	70.4%	1.63
Electives	36	73.5%	2.39	15	68.2%	1.87	21	77.8%	2.76
Sys Anl/Develop	32	65.3%	1.78	15	68.2X V	1.40	17	63.0X V	2.12
Into Concepts	30	61.2%	1.00	19	86.4%	1.00	11	40.7% -	1.00
Data Base	26	53.1%	1.15	11	50.0%	1.09	15	55.6% -	1.20
Oper Systa	23	46.9%	1.04	8	36.4% ~	1.00	15	55.6%	1.07
Other Classes	22	44.9%	1.41	4	18.2%	1.00	18	66.7%	1.50
Data Structures	15	30.6%	1.27	1	4.5%	1.00	14	51.9% -	1.29
Int Prg-PASCAL	14	28.6%	1.00	3	13.6%	1.00	11	40.7% <sup>~</sup>	1.09
RPC	14	28.6%	1.21	11	50.0% ~	1.27	3	11.1%	1.00
ASSEMBLER	13	26.5%	1.00	2	9.1%	1.00	11	40.7%	1.00
BASIC	13	26.5%	1.08	9	40.9%	1.11	4	14.8%	1.00
Prog Desgn/Logi	c 13	26.5%	1.00	5	22.7%	1.00	8	29.6%	1.00
Prog Langs	12	24.5%	1.00	1	4.5%	1.00	11	40.7% -	1.00
Adv/Con't Prog	10	20.4%	1.10	3	13.6%	1.00	7	25.9%	1.14
Coop/Work Exp	10	20.4%	1.10	6	27.3%	1.00	4	14.8%	1.25
Int Prg-lg not	1 10	20.4%	1.00	6	27.3%	1.00	4	14.8%	1.00
PORTRAN	9	18.4%	1.22	3	13.6%	1.00	6	22.2%	1.33
Sys Org/Archit.	8	16.3%	1.00	2	9.1%	1.00	6	22.2%	1.00
Data Com	7	14.3%	1.00	3	13.6%	1.00	4	14.8%	1.00
Micro/Apps	7	14.3%	1.29	5	22.7%	1.40	2	7.4%	1.00
Operations	7	14.3%	1.86	6	27.3%	2.00	1	3.7%	1.00
C	4	8.2%	1.25	3	13.6%	1.33	1	3.7%	1.00
Int Prg-BASIC	4	8.2%	1.00	. 2	9.1%	1.00	2	7.4%	1.00
Keyboard	4	8.2%	1.00	2	9.1%	1.00	2	7.4%	1.00
PASCAL	3	6.1%	1.00	1	4.5%	1.00	2	7.4%	1.00
PL/I	3	6.1%	1.00	2	9.1%	1.00	1	3.7%	1.00
55/DB	3	6.1%	1.00	2	9.1%	1.00	· 1	3.7%	1.00
Graphics	2	4.1%	1.00	1	4.5%	1.00	1	3.7%	1.00
Decision/Expert	1	2.0%	1.00	0	0.0%	0.00	1	3.7%	1.00
APL	0	0.0%	0.00	0	0.0%	0.00	-	0.0%	0.00

Attachment #3.B

Survey of Requirements Listed by type of program

Key terms ordered by all schools

Key terms ordered Key terms ordered by four year schools two year schools

COBOL Electives Sys Anl/Develop Into Concepts Data Base Oper Systm Other Classes Data Structures Int Prg-PASCAL RPG ASSEMBLER BASIC Prog Desgn/Logic Prog Langs Adv/Con't Prog Coop/Work Exp Int Prg-lg not 1st FORTRAN Sys Org/Archit. Data Com Micro/Apps Operations С Int Prg-BASIC Keyboard PASCAL PL/I SS/DB Graphics Decision/Expert APL

Into Concepts COBOL Electives Sys Anl/Develop Data Base RPG BASIC Oper Systm Coop/Work Exp Int Prg-lg not 1stInto Concepts Operations Micro/Apps Prog Desgn/Logic Other Classes Adv/Con't Prog С Data Com FORTRAN Int Prg-PASCAL ASSEMBLER Int Prg-BASIC Keyboard PL/I SS/DB Sys Org/Archit. Data Structures Graphics PASCAL Prog Langs APL Decision/Expert

Electives COBOL Other Classes Sys Anl/Develop Data Base Oper Systm Data Structures ASSEMBLER Int Prg-PASCAL Prog Langs Prog Desgn/Logic Adv/Con't Prog FORTRAN Sys Org/Archit. BASIC Coop/Work Exp Data Com Int Prg-lg not 1st RPG Int Prg-BASIC Keyboard Micro/Apps PASCAL С Decision/Expert Graphics Operations PL/I SS/DB APL

•÷ .

C - 16

Attachment #4.A

Transfer Credit Analysis

Notes: 1) This data comes from the Transfer Booklets in the Royal Oak Counseling Office in December 1988. Some of the material in the books does not reflect our 'NEW' courses of 106, 108, etc.. 2) Just because a school states that it will accept a class that does not mean that a department WILL accept the class as a way to fulfill a requirement. 3) The acceptability of a class for transfer must be looked at on a department by department basis, not just on a school basis. However this is the best data available without trying to contact each department of each school independently. 4) The codes below stand for: CLS = Transfers directly as a comparable class, full credit GC = Transfers as a General Education Credit CSC = Transfers as a Computer Science Credit, not as a class BSC = Transfers as a Business Class Credit, not as a class = Blank, not reviewed in the transfer list NC = No Credit, does not transfer **0.C.C Class Number** 245 253 263 280 281 282 283 28 College 103 106 108 112 115 120 125 190 203 205 215 216 220 Adrian CLS ĊLS CLS CLS CLS CSC CSC CSC CSC CSC CSC CSC CSC CS CMU CLS GC GC CSC CLS CLS CSC CSC GC CSC CSC EMU CLS1 GC GC CLS1 CLS1 CC GC GĆ CLS GC CLS GC CC. CLS GC GC GC GC GC CC GC CS Grand Valley CLS CSC CSC CLS CSC CLS CSC CSC CSC CLS CSC CSC CSC CSC CSC CLS CSC CSC CSC CSC CLS CC GC CC. CLS GC GC CC. Lawrence Ins.CLS CC CLS CC CC CC CLS GC CLS GC GC CLS CSC CLS CLS CSC CSC CSC CSC CSC Ċ۶ LSS CLS CSC CSC CSC CSC CSC CLS CSC CLS GC CLS CLS CLS GC GC CLS GC CC. GĊ GC GC GC CC. GC GC GC GC Hadonna CLS GC CC CSC CSC CSC CSC C٤ Marygrove CLS CSC CLS CSC CSC CSC CSC CSC CLS CLS CSC CSC CSC CSC CLS CC. GC GC CLS CC GC CC. CLS CC CC CLS CC CC CC' CLS GC GC GC Mercy Col. MSU CLS3 CLS CLS CLS CSC CLS CSC CSC CSC CSC CSC CSC CSC CSC CSC CS MTU NC. CLS CLS NC NC NC NC CLS CLS NC N( NHU CLS GC CC GC GC GC GC CC CLS GC CLS CLS CLS CLS GC CC GC CLS CLS GC C( CI Oakland Univ NC CLS CLS CSC CSC CLS CSC CSC CLS CLS CLS CLS CSC CSC CSC CLS CSC CSC Saginaw Vly. CSC CSC CLS CSC CSC CSC CSC CLS CSC CS St. Marys GC GC GC CLS CLS GC GC GC GC CC CLS GC GC GC CC GC GC **GC** GC GC **G**( U of D GC CLS GC CLS GC **C**C CLS GC CLS CLS CLS CLS CC CC. CC. CC CC. GC 6( UM Ann Arbor NC NC NC NC CLS NC · NC NC NC NC NC **NC** NC NC NC NC NC NC NC NC NC UM Dearborn NC CLS CLS CSC CSC CSC XC CLS CLS CSC CSC NC CSC CSC CSC CSC CSC NC UM Flint CSC 65 Walsh CLS2 CLS2 CLS CLS CLS 120-011 CLS NC CSC BSC CLS CLS BSC CSC NC CSC CLS BSC BSC CLS BSC CSC **CS**C BSC BSC BSC C 5 # Schools = 21 Total Classes 0 0 0 5 5 1 4 16 7 2 16 6 3 10 ۵ 1 1 4 1 ۵ 1 % of schools 43% 0X 0% 19% 76% 24% 24% 5X 33X 10X 76X 29X 14X 48X 5% 0X 5X 19% 5X 0X 5 CLS1 = Credit given only for 103 AND 115 or 103 AND 203 or 112 AND 103

CLS2 = Credit given for 103 AND 112 CLS2 = Credit given for 103 AND 115

C - 17

Attachment #4.B

Analysis of Transfer Credits											
Listed by number	r of	schools ac	cepting a	an OCC	class	directly					
				_							
	_	<pre># Schools</pre>									
OCC Class		Accepting	Accept:	ing							
COBOL I	215	16	76%								
FORTRAN	115	16	76%								
COBOL II	245	10	48%								
Princp CIP	103	9	43%								
Info Systems	203	7	33%	-							
PL/I	216	6	29%								
Assembler I	120	5	24%								
BASIC	125	5 5	24%								
Data Structures	281	4	19%								
Princp Stru Pg	112	4	19%								
Assembler II	220	3	14%								
Small Syst Soft	205	2	10%								
Comp Architect.	282	1	5%	-							
High Level Lang	280	1	5%								
Quant Methds		1	5%								
Small Comp Arch	285	1	5%								
UNIX/C	190	1	5%								
Advncd Info Sys	283	0	0%								
Applications	263	0	0%								
Database	108	0	0%								
Spreadsheets	106	0	0%								

. > \_

C-18

APPENDIX C <u>DOM MANN</u>

1.1 CIS Ads Analyzed:

# ADS AD TITLE

ANALYSIS OF 9/27/87 WANT ADS DETROIT NEWS

. 🚬

36	Programmer/Analyst
4	Analyst/Programmer
3	Data Processing
1	Analyst
1	Computer Applications Developer
1	Computer Professional
1	Data Processor
1	D/P Professionals
1	EDF
1	Electronic Systems Personnel
. 1	Programmer
51	TOTAL CIS ADS

1.2 Frequency Analysis of Words/Phrases in CIS Ads:

103 OCCURENCES, PROGRAMMING LANGUAGES: CICS (26), COBOL (23), RPG II (11), RPG III (10), PL/I (10), UNIX/C (7), Fortran (5), Assembler (5), BASIC (2), VSAM (3), VTAM (1)

32 OCCURENCES, DATA BASE / DATA COMMUNICATIONS: IBM DB/DC (12), DB 2 (15), DBMS (2), DATA COMM / DB (1), NDB 2 (1), Data Base (1)

28 OCCURENCES, INFORMATION MANAGEMENT SYSTEMS: IMS (21), IDMS/ADSO (4), IDMS-R (1), IDMS (1), DMS II (1)

26 OCCURENCES, FOURTH GENERATION LANGUAGES: FOCUS (11), ORACLE (5), DL 1 (4), SAS (2), SQL (1), RAMIS (1), DBASE III (1), Fourth Generation (1)

17 OCCURENCES, SPECIFIC HARDWARE: IBM PC Knowledge (7), VAX (5), DEC (1), PDP (1), HP 3000 (1) SERIES 1 (1), IBM AT (1)

14 OCCURENCES, OPERATING SYSTEMS: OS/MVS (4), DOS/VSE (4), OS/VS (1), MVS (1), TSD (1), VM/CMS (1), EXEC II (1), JES II (1)

The following words/phrases were mentioned once in the 51 ads: Accounting knowledge, ADABAS/NATURAL, ADR/Data Comm, Baseway, CNC, COGEN, DISSOS, EDX/EDL, HOGAN, IDEAL, IMAGE, LINC, Mantis, MTS, Panvalet, Pathway, Powerhouse, SDA, STRATUS, Symphony, TAL, Tandem, TOTAL, Tower, and Transact.

. - -

C - 20

# 2.1 OIS Ads Analyzed:

# ADS	AD TITLE
22	Secretary
11	Legal Secretary
11	Clerk-Typist
9	Word Processing
7	Typist
5	Executive Secretary
5	Clerical
5	Sales Secretary
5	General Office
3	Administrative Assistant
3	Keypunch, Keytape Operator
2	Administrative Secretary
5 3 2 2 2	Customer Service
2	Data Entry
1	Confidential Secretary
1	Coordinator/Administrator
1	Department Secretary
1	General Secretary
1	Health Care Secretary
1	Hotel Secretary
1	Legal Assistant
1	Legal Biller
·· 1	Managers Secretary
1	Office Administrator
1	Office Manager
1	Office Work
ĩ	Senior Administrative Assistant
4.05	

105

TOTAL DIS ADS

. -

2.2 Frequency Analysis of Words/Phrases in OIS Ads:

90 OCCURENCES, WORD PROCESSING/COMPUTER SKILLS: Word Processing Knowledge (23), Computer Experience (12), Data Entry (9), IBM PC (6), WordStar (6), DisplayWriter (5), PC Experience (4), Wang (4), WordPerfect (4), CRT Experience (3), 10,000 KSH (2), IBM Knowledge (2), IBM Word Processor (2), IBM PC AT (2), MultiMate (2), EDP Skills (1), WheelWriter (1), Microsoft (1), Verifying Terminal (1)

78 OCCURENCES, TYPING SKILLS: Good Typing Skills (28), Light Typing (1), Type 35 WPM (1), Type 45 (3), Type 50 (15), Type 55 (8), Type 60 (11), Type 65 (1), Type 70 (4), Type 80 (2), IBM 5520 (1), Xerox 8010 (1), Electronic Typewriter (1), Statistical Typing (1)

25 OCCURENCES, COMMUNICATION SKILLS: Good Communication Skills (16), Strong Communication Skills (4), Good Spelling & Grammar Skills (5)

23 OCCURENCES, SHORTHAND/DICTATION: Good Shorthand (12), Shorthand 60 WPM (2), Dictation (1), Dictation 70 (1), Shorthand 70 (2), Shorthand 80 (1), Shorthand 90 (2), Dictation Equipment Operation (2)

22 OCCURENCES, ORGANIZATIONAL SKILLS: Strong Organizational Skills (17), Filing Skills (3), Office Procedures Knowledge (1), Clerical Skills (1)

15 OCCURENCES, TELEPHONE SKILLS: Good Phone Communication Skills (13), Pleasant Telephone Personality (2)

11 OCCURENCES, ACCOUNTING KNOWLEDGE: Bookkeeping Knowledge (8), Accounting Knowledge (3)

10 OCCURENCES, LEGAL KNOWLEDGE: Legal Experience (3), Litigation Experience (3), Medical Malpractice Experience (2), Legal Secretary Knowledge (1), Legal Assistant Certificate Required (1)

8 OCCURENCES, GOOD WITH FIGURES: Good with figures (6), Good math skills (1), Good with arithmetic (1)

6 OCCURENCES, APPLICATION KNOWLEDGE: Real Estate Knowledge (3), Marketing Background (2), Banking Knowledge (1)

5 OCCURENCES, SPREADSHEET KNOWLEDGE: Lotus 1-2-3 (4), Spreadsheet (1)

5 OCCURENCES, PROFESSIONAL IMAGE: Professional Image (5)

2 OCCURENCES, PROOFREADING: Proofreading Skills (2)

The following words/phrases were mentioned once in the 105 ads: Entrex, Inforex, International Correspondence Knowledge, Tarten, 10-Key Calculator

C-22



# G.A.M. Executive Search, Inc.

Bingham Office Park 30400 Telegraph Road, Suite 322 Birmingham, Michigan 48010 (313) 258-0343

October 2, 1987

Mr. Donald Mann, Instructor Computer Science Department OAKLAND COMMUNITY COLLEGE 27055 Orchard Lake Road Farmington Hills, Michigan 48018

Dear Don,

G.A.M. Executive Search, Inc. is happy to accommodate your request for a statement of what we feel, as placement specialists, would be necessary requirements for entry-level graduates to enter the job market.

#### COMPUTER SCIENCE CURRICULUM

Just having the degree complete is not the major importance to employers today--they are looking at the specific classes taken. Ninety percent of our openings are in COBOL shops, and these employers are looking for applicants to have taken <u>COBOL I and COBOL</u> <u>II</u>. We are starting to see an increase in the "C" shops combined with <u>UNIX</u> as the micro world continues to grow. We always advise our entry-level candidates to take along to the interview one of their school projects that is most applicable to the job opening. Candidates that have had classes keying in on <u>DATABASE structures</u> and design are usually seen more favorably.

# SECRETARIAL/OFFICE INFORMATION SYSTEMS CURRICULUM

Employers are looking for an emphasis in the following areas: <u>Word Processing</u> (65 w.p.m. as a minimum), <u>Spreadsheet Analysis</u> (ie. Lotus 1,2,3), <u>Excellent Written Communication Skills</u> (they are usually tested in spelling & grammar), <u>Poised Verbal Communication</u> (in phone skills and meeting the public).

We have had an extremely high ratio of placing entry-level graduates from Oakland Community College. Since all of our openings are "EM-PLOYER PAID FEES", it takes a very special candidate to make the employer want to pay a fee (usually in the \$2,000 - \$4,000 range) for an entry-level candidate....but it has been done time and time again.

(-23)

Page Two

Each graduate's academic background is certainly important; however, it does not solely get the job. Interviewing is an art, and as we know there's always competition. Normally, the candidate that interviewed the best--gets the job. When these graduates come to us initially, after they are determined to be technically competent for the opening, they are briefed specifically on the opening, company, employer, and how to be an effective interviewee. We educate them on <u>eye contact</u>, <u>dressing properly</u>, <u>communicating with the employer</u>, and how to ask for the job.

I really believe Don, our success in placing O.C.C. graduates comes from our marketing of candidates directly with hiring authorities. These new graduates are usually mass mailing resumes (along with hundreds of other recent graduates) to companies that never get to a hiring authority. We rarely are sending resumes (only if an interview has been confirmed) as a courtesy to our client.

Our placement of your students has been 100% in computer positions because of our relationship, but I hope that O.C.C. will consider referring the Secretarial/O.I.S. graduates to G.A.M. for placement. Our Office Support Division at G.A.M. is having tremendous success in placing good, qualified entry-level candidates.

We look forward to strengthening our relationship with Oakland Community College. If I can be of any further assistance in your curriculum program, please don't hesitate to contact me.

Sincerely,

PAM ANDERSON, Vice-President G.A.M. Executive Search, Inc.

PA/jlr

	CIS	CSC	RPG	Pascl-3rd	'C'-3rd	DB-4th	Objct-4th	Al-5th	PC pkg	Large TC	PC TC	OS/JCL	Large	PC
CC-now	1	1	1	1	1	1			1				1	1
CC-prop	1	1	1		1	1		1	1	1	1	1	1	1
comb	1	1	1		1	1			1	1		. 1	1	1
nry Ford	1	1	1			1			1			1	1	
nsing		1	1	1	1	1		1	1	1			1	1
hoolcraft	1	1	1	1	1	1			1				1	
lta	1	1	1	1		1			1				1	1
907/IC	1	1	1	1		1			1	1		· ·	1	
ckson	1	1	1	1		1			1				1	1
iyahoga-OH			• 1	1		1			1	1	1		1	1
llas-Tx	1	1	1	1	1	1				1		1	1	-1
Anza-Ca	1	1	1	1	1	1	1	1	1	1	1	1	1	1
ricopa-Az		1	1											
hnson-Ka		1.	1		1	1		1	1	1	1	1	1	1
ami-Fi	1	1	1	1		1			1	1		1	1	
nroe-NY	1	1	1	T .		1			1		1	1	1	
raine-III	1	1	1	1		1	[		1				1	1
<b>tais</b>	9	5	13	9	6	14	1	3	10	7	4	7	14	9
	9 COUL	<b>R</b> SE	13			<u> </u>	URSES	3	10		4		CO	4 1 M P

SISTER INSTITUTION ANALYSIS

H. AUSTIN

こ-費25

, Ý

# Appendix D

# Report on the surveys of ex-DPR students and county employers

# **DPR Ex-student survey**

# Research goals

- 1. Assess student rationale for starting and stopping coursework.
- 2. Assess student evaluation of coursework.
- 3. Examine employment patterns.
- 4. Examine fit between coursework and computer specialist employment.

# Sample Selection

- 1. Enrolled in 1985-86 schoolyear.
- 2. Not enrolled in 1986-87 schoolyear.
- 3. Successful completion of two DPR courses at the 200 level.

### Data collection

- 1. 215 surveys mailed; phone follow-up a week later.
- 2. 53 surveys returned.

# Data analysis

- 1. Univariate and cross-tabulation bivariate analysis; low N precluded more powerful statistics.
- 2. Chart graphics of cross-tabs.

# Oakland County Employer Survey

## Research goals

- 1. Assess hardware and system software environments; vendor, size, operating system etc.
- 2. Assess communication architecture.
- 3. Examine application software practices; make vs. buy, languages, packages etc.
- 4. Examine computer end-user practices; batch vs. terminals, level of expertise etc.
- 5. Assess need projections for computer specialists.

# Sample selection

- 1. Sample of Oakland county employers from the Oakland County Economic Development Office.
- 2. Sub-sample selected from OCED original based on SIC codes of industries tending to employ computer specialists; SIC codes from analysis of MESC data (N=305).
- Another sample of mainframe employers from a local association of same (N=30).

#### Data collection

- 1. 335 surveys mailed, no follow-up.
- 2. 54 returned; 49 from OCED sample, 5 from local mainframe association sample.

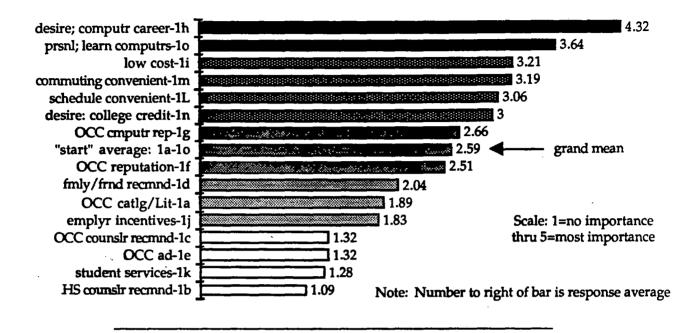
#### Data analysis

- 1. Univariates and bivariate cross-tabulations; small N precludes more powerful statistics.
- 2. Chart graphs of cross-tabs.

# Survey Findings:

The findings are presented in chart form with comments for both surveys. The first eight charts present the findings from the ex-student survey. The remaining charts as well as part of the eight chart present the findings from the employer survey. The findings conclude with a summary and recommendations.

# Chart 1: "Reasons for starting coursework" ranking by ex-students



Charts1-7 display the results from a survey of ex-DPR students. Charts 1-3 denote ex-student opinion of their OCC DPR coursework, chart 4 shows the employment pattern for these students and charts 5-7 displays the opinions of computer-employed ex-students about the OCC DPR program. The selection characteristics for the ex-student sample were last attendance in the 1985-86 school year and completion of at least two DPR courses at the 200 level.

Chart 1 displays the response averages from a series of items about reasons for starting computer coursework at OCC. Desire for a career in computing along with a personal decision to learn about computers were the reasons ranked highest in importance. The traditional community college inducements of low cost and the convenience of both commuting and class schedules were also important factors.

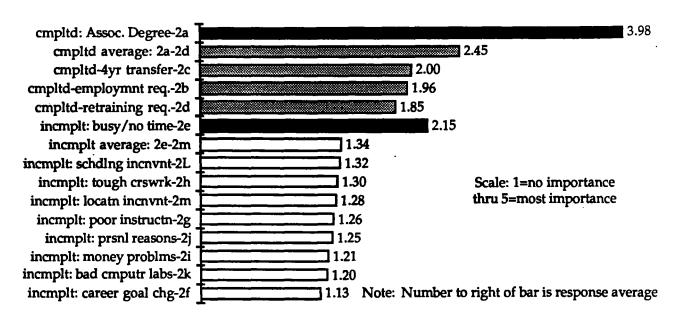
Motivators of moderate importance included the reputations of both the OCC computer program and of the entire OCC institution along with recommendations from family and/or friends.

The least important reasons for starting coursework were reported as counselor recommendations, student services and OCC literature and advertisements.

These findings suggest that for this sample, the motivating rationales were primarily internal; they wanted to learn computing and chose OCC primarily on the basis of cost and convenience.

# N=53

# Chart 2: "Reasons for stopping coursework" ranking by ex-students




Completing the coursework for the associates degree was the primary reason given for most of the respondents for stopping coursework; 36 out of 53 selected the 'most important' response for this item. The other completion items were minor influences in comparison to degree completion.

Lack of time/life too busy headed the list of reasons for not completing coursework; this item was selected as most important by 9 of the 53 respondents. The other incomplete reasons averaged between no importance and minor importance.

Stopping coursework appears to be a poorly chosen construct, as it did not clearly address the issue of identifying successful and unsuccessful ex-students. There was so much cross-over in the responses to the complete and incomplete items that it was impossible to cleanly differentiate between successful and unsuccessful respondents. Future follow-up studies should focus more on cleanly separating respondents into categories based on success and satisfaction.

N=53

Chart 3: Coursework feature ranking by ex-students



The respondents seemed reasonably satisfied with their coursework overall; both the average grade and the overall grade were "B".

The items on the quality, worth and value of instruction received the highest average marks (B+/A-). These high marks for instructional quality are a compliment to the instructional faculty and staff.

The items concerning personal contacts, transfer preparation, computer facilities and instructional currency received the lowest grades (C+/B-).

These relatively high grades should be tempered by the following observations:

- 1.Possible return bias. Most of the respondents returning the survey appear to be successful completors based on the findings from the 'stopping coursework' items; the complete items on Chart 2 received 55 'most important' responses while the incomplete items received 15 'most important' responses. This reasoning is not conclusive, but highly suggestive that satisfied ex-students returned the survey while unsatisfied students did not, thus favorably skewing the coursework evaluation.
- The relatively low grades given to instructional currency and computer facilities are cause for concern; these features are crucial to the long-range health and competitiveness of the computer career programs.
- 3. The below average grade for career preparation is notable given the primacy of computer career motivation for starting coursework indicated in Chart 1.

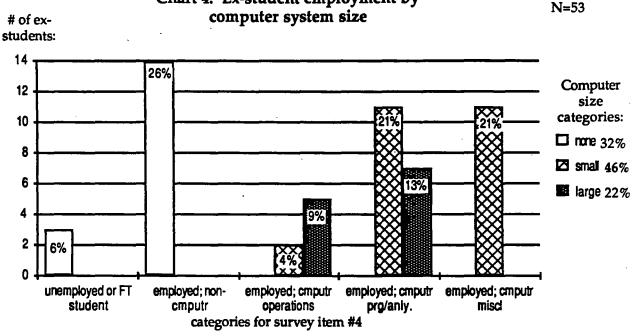


Chart 4: Ex-student employment by

Chart 4 graphs the employment status of the respondents and for those employed in the computing field, shows both the size of the computer system of their employer and their computer employment specialty. The computer specialty categories are operations, programmer/analyst and miscellaneous; the miscellaneous category includes those whose duties were either a combination of operations and programming or were unclearly stated. The system size category of "large" denotes employment on a mainframe computer; "small" denotes non-mainframe employment; ie. mini or PC.

The following observations are indicated by chart 4:

- 1. 94% of the respondents are employed. Approximately two thirds of the respondents are employed in computing (68%).
- 2. Half of the computer-employed were working as programmer/analysts, the majority on small systems. This finding suggests that their is a continuing demand for programmer/analysts, which is the dominant training paradigm of the DPR program.
- . 3. Over two-thirds of the computer-employed are working on either PC or mini based systems as opposed to mainframe systems. This finding is cause for concern given the mainframe base for most of the DPR courses.
  - 4. Chart four strongly suggests a shift to a smaller system base for most courses given the indicated pattern of small system employment.

October 12, 1989




Chart five displays the response averages of computer-employed ex-students to a series of items attempting to measure their attitudes about their computer coursework at OCC. Chart five suggests the following observations:

- 1. The dominant attitude was highly favorable, as indicated by the strong agreement with statements suggesting continuation of computer courses and programs, and also by an overall average of four on a five-point response scale.
  - 2. The relatively low rating given to a similarity of computer environments at OCC and work may be further evidence of the disparity between small system employment and mainframe training.

# Chart 5: Program assessment by computer-employed ex-students

Chart 6A: Programming topic ranking by

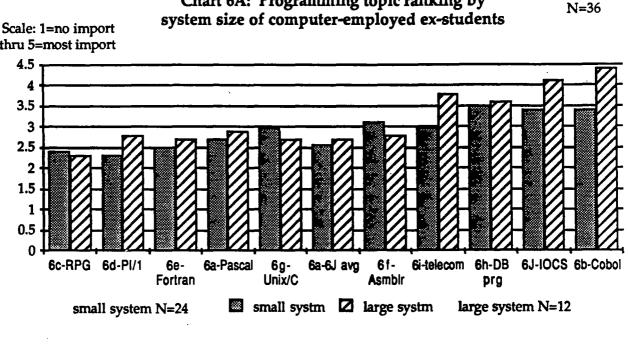
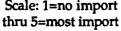


Chart 6A is the first in a series of three charts displaying attitudes of relative importance toward a series of computer coursework topics. In each chart, the response average of mainframe-employed students are contrasted with the response average from students employed on small systems. The focus of Chart 6A is the attiudes about the relative importance of computer programming topics. Note the following:

- 1. The overall average was mid-way between the second and third points on the scale, labelled "minor importance" and "some importance", respectively.
- 2. Cobol, IOCS and fourth-generation programming (database) were the topics given the highest ratings. The current DPR course offerings are strong in Cobol but weak in the other two areas.
- 3. Their were similar response patterns for the mainframe and small cohorts, with some slight discrepancies. The mainframe cohort rated Cobol, IOCS aand telecommunications the highest while the small system cohort gave the highest ranking to database, Cobol aand IOCS, respectively.
- 4. The small system cohort gave slightly higher rankings to Unix/C and Assembler, which suggests a desire for more understanding of computer system mechanics.



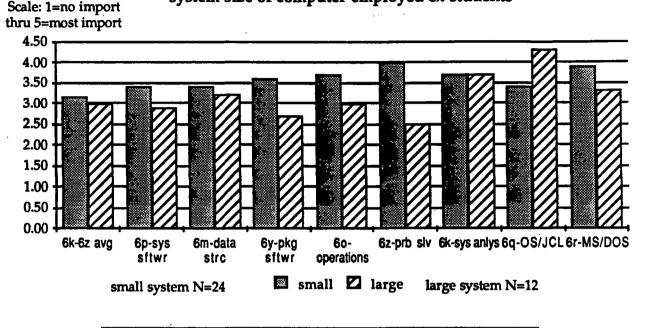


Chart 6B: Conceptual topic ranking (highest) by system size of computer-employed ex-students

N=36

Chart 6B is the second in a series of three charts displaying attitudes of relative importance toward a series of computer coursework topics. In each chart, the response average of mainframe-employed students are contrasted with the response average from students employed on small systems. The focus of Chart 6B is the attitudes about the highest-ranked computing concept topics. Note the following:

- 1. The overall average was on the mid-point on the scale, which was labeled 'some importance'. The conceptual topic average was higher than the programming topic average (3.0 vs 2.5).
- 2. Knowledge of operating systems and system analysis basics were the topics ranked highest. The current DPR curriculum offers a solid course in system analysis basics, but is relatively weak in the area of operating systems.
- 3. The small system cohort ranked the conceptual topics slightly but consistently higher than the mainframe cohort. The differences were widest for the topics "problem solving", "package software" and "operations".

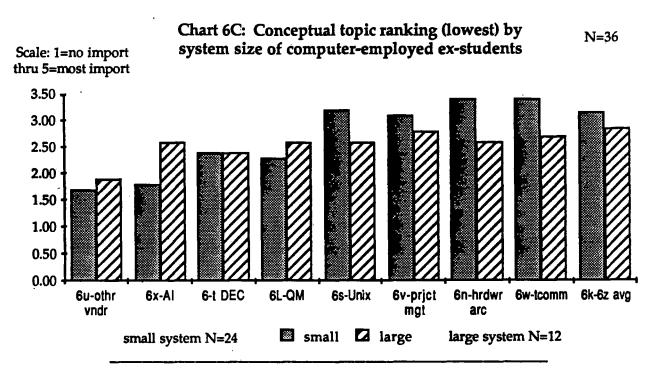


Chart 6C is the third in a series of three charts displaying attitudes of relative importance toward a series of computer coursework topics. In each chart, the response averages of mainframe-employed students are contrasted with the response averages from students employed on small systems. The focus of Chart 6C is the attitudes about the lowest-ranked computing concept topics. Note the following:

- 1. The topics related to non-IBM vendors, "artificial intelligence" and "quantitative methods" received the lowest rankings.
- 2. Chart 6C displays a continuation of the pattern from Chart 6B; higher rankings for the conceptual topics by the small system cohort.

نجن کی ہوجو میں بیز بیٹ کر <u>سروی</u> پر جنگی ہو پر جنگ ہے ہو پر جنگ ہو جر حد جنگ کر پر جنج کا کا کا سر جنگ کا ک

In summary, Charts 6A thru 6C suggest that:

- 1. The topic importance rankings differed by the system size of computer employment.
- 2. The small system cohort rated conceptual topics relatively higher than programming language topics; their choices suggested a desire for a program with a broad range of conceptual computing topics, an emphasis on fouth generation programming languages coupled with machine level programming languages and except for Cobol, less emphasis on procedural programming languages.
- 3. The mainframe cohort also ranked the conceptual topics higher on average than programming topics, but to a lesser degree than the small system cohort. The mainframe choices suggest a desire for a program with a strong emphasis on system mechanics (IOCS, OS/JCL and telecommunications programming) coupled with Cobol, fourth generation programming and system analysis basics.
- 4. Accomodation to these preferences entails major revisions in the DPR curriculum, most notably in the areas of system mechanics, communications and fourth generation programming.

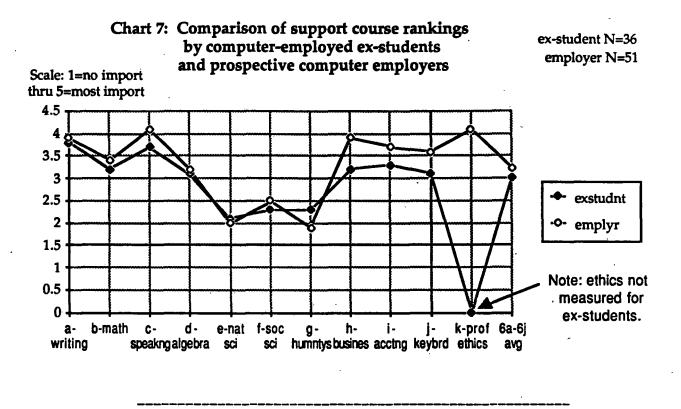
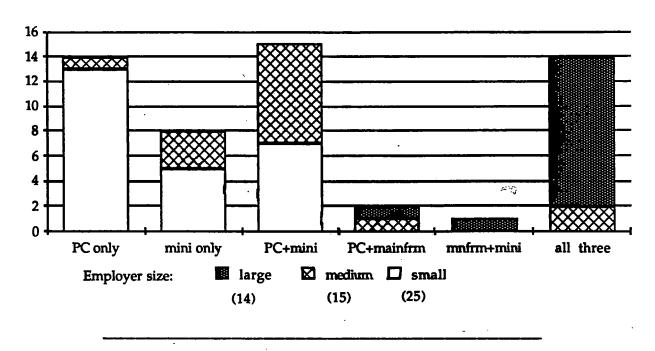


Chart 7 marks the transistion between the survey results for ex-students and the survey results for prosective computer employers. Chart 7 contrasts the importance rankings of ex-students and prospective employers for support course topics. Note the following:

- 1. The ranking patterns for ex-students and employers were very similar; this indicates substantial agreement on the relative importance of support coursework between these two groups.
- 2. The average rating was on the midpoint of the scale; "some importance". This midpoint average was similar to the average importance rating given to computing topics by ex-students, suggesting that ex-students view support coursework and computing coursework as equally important.
- 3. Communications, business-related topics, math and keyboarding were given the highest rankings. "Professional ethics" was ranked highly by employers, but was not measured for ex-students.
- 4. Humanities and sciences were ranked the lowest. This is to be expected given the indirect relevance of these topics to computer employment.

N=54



# Chart 8: Hardware configuration distribution by prospective computer employer size

The remaining series of charts displays the results from the survey of prospective computer specialist employers. Charts 8-12 display characteristics of the employer's computer system platforms, charts 13-16 denote the employer's application software characteristics and charts 17-18 show the employer's current and projected computer specialist employee counts.

Chart 8 shows the hardware configuration of the employer sample contrasted by the size of the employer. Employer size was determined by the number of computer specialist employees reported; small = 1-3, medium = 4-29, large = 30+. The "PC" category includes both stand-alone PC's and PC LAN's. The "mini" category includes super-micro timeshare systems, departmental computers and small mainframe systems. The "mainframe" category denotes large mainframe systems. Note the following:

- 1. The chart displays a preponderance of mixed configurations, particularly on the larger end of both the employer and system size scales. This implies that a knowledge of PC and mini systems is important regardless of the size of the employer.
- Mixed configurations also indirectly underscores the importance of communications in order to understand the linkages between systems, reinforcing the finding from chart 6A; students employed in mainframe environments gave a high ranking to telecommunication programming.
- 3. The current DPR/OIS curriculum addresses the needs of stand-alone mainframes and PC's; midsize systems and mixed configurations are ignored.

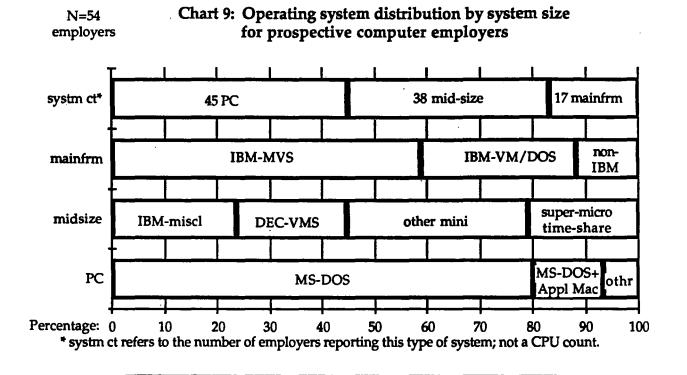
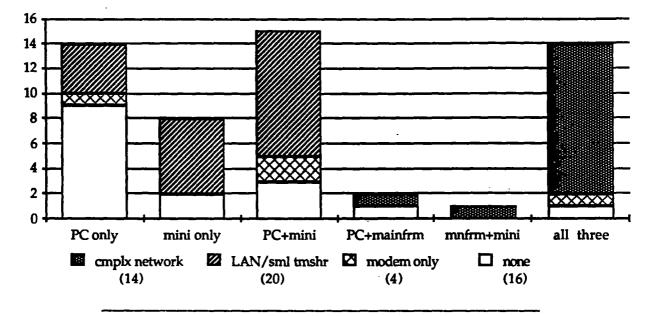


Chart 9 displays the sytem software environments reported by computer system size. The top bar displays the number of employers reporting the indicated system size types and should not be mis-construed as a computer count. Note the following:

- 1. The mainframe environment is dominated by IBM-MVS; the OCC mainframe computer was recently upgraded to MVS.
- 2. Employers reported a wide variety of midrange environments; small super-micro timeshare systems such as Altos; IBM system/3x systems; IBM 4300/VM/DOS systems; DEC/VMS etc. Perhaps Unix will emerge as the standard in this size range.
- 3. The small, personal systems are currently dominated by MS-DOS with some penetration by the Apple Macintosh. The current MS-DOS dominance is currently being challenged not only by Apple/Mac, but also by the emergence of OS/2 and possibly Unix as well.
- 4. The OCC computer programs are currently geared to the VM/CMS/VS1 environment for the mainframe and MS-DOS for PC's; there is one course in Unix.



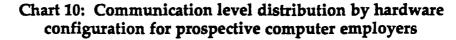




Chart 10 displays the level of communication technology within the reported hardware configurations of the sample. "modem only" indicates a simple leased or dial-up line configuration. "LAN/small timeshare" denotes a small or local network configuration with some sharing of data and resources. "complex network" indicates a large, sophisticated network with many levels and stations. Note:

1. The preponderance of networked communications throughout the system size range,

2. The communication complexity of the large mainframe configurations.

3. The importance of communications regardless of system level.

4. Communications training is non-existent in the current DPR/OIS programs.

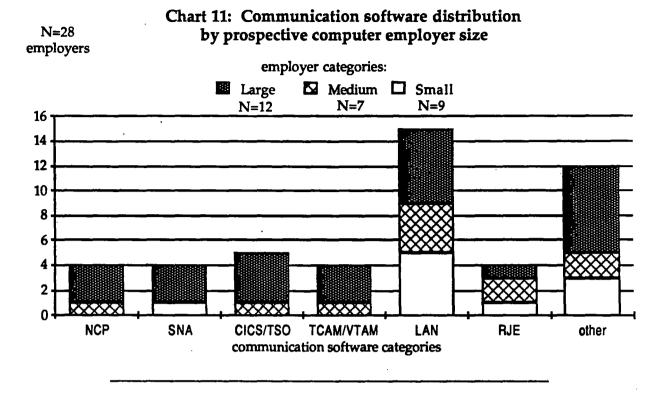


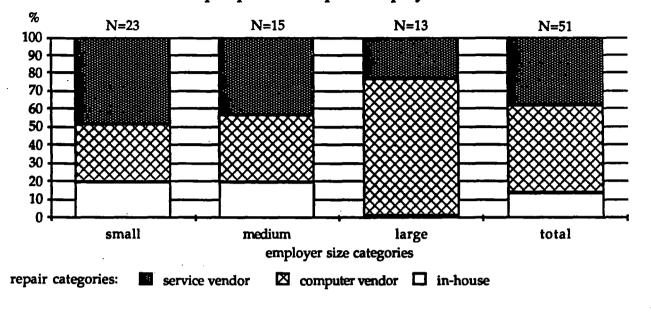
Chart 11 displays the communications system software characteristics of the employer's computer systems. The left-most four categories denote IBM products; "NCP" = network control protocol, "SNA" = system network architecture, "CICS/TSO" = communication interface control system/timeshare system operation and "TCAM/VTAM" = telecommunication access method/virtual telecommunication access method. "LAN" refers to local area network, "RJE" to remote job entry and "other" to unspecified communication software. Note the following:

1. These findings are from half of the employer sample and are under-reported for the small and midrange systems.

2. The wide variety of IBM communication offerings in the mainframe environment.

3. The importance of local area networks throughout the system size range.

4. The current OIS/DPR programs offer nothing in this area.



# Chart 12: Computer repair practices by prospective computer employer size

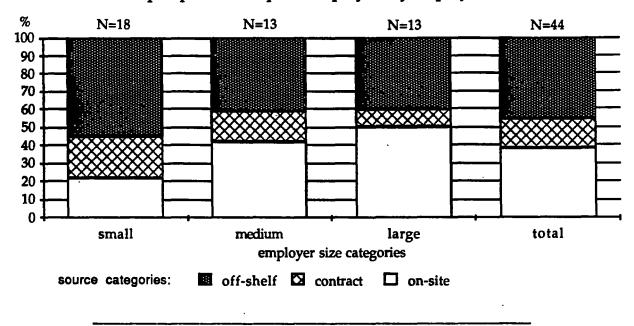
Chart 12 is the last in the series of charts displaying the computer system platform characteristics of prospective employers and shows computer repair practices by employer size. "service vendor" refers to repair by contract or on-call from a repair service company, "computer vendor" refers to repair by the company selling the computer equipment and "in-house" refers to repair by a service function within the employer's organization. Note the following:

1. Repair practice appears to be a function of system size.

2. Repair practice shifts from vendors on mainframes to service companies on small computers.

3. In-house repair has a minor role for small and midsize systems.

4. OCC has a new program in computer repair on the Auburn Hills campus focusing on small computer equipment.



# Chart 13: Application software source estimates for prospective computer employers by employer size

Chart 13 is the first in a series of four charts displaying the characteristics of the prospective employer's application software practices. Chart 13 displays the sources for application software by employer size. Note the following:

- 1. Application source is apparently a function of employer size.
- On-site development increases in proportion to size while off-shelf purchase and contract programming increase as employer size decreases.
- 3. Overall, almost half of the application software was purchased off-shelf while less than forty percent was developed in-house.
- 4. The major emphasis of the current DPR program is development of application software for mainframes, which is still the dominant source for mainframes. However, the trade literature suggests that off-shelf or package software will continue to replace site-developed software and the current program does not address the use of off-shelf or package software on mainframes.
- 5. Both the small computer DPR option and the OIS program address the usage of off-shelf or package software for small computers. Neither program addresses midsize systems.

•

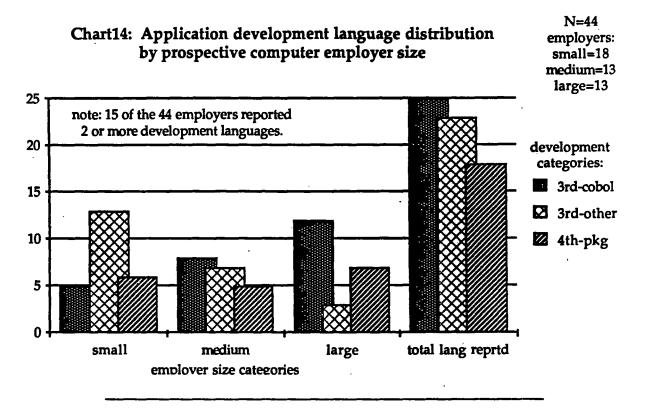


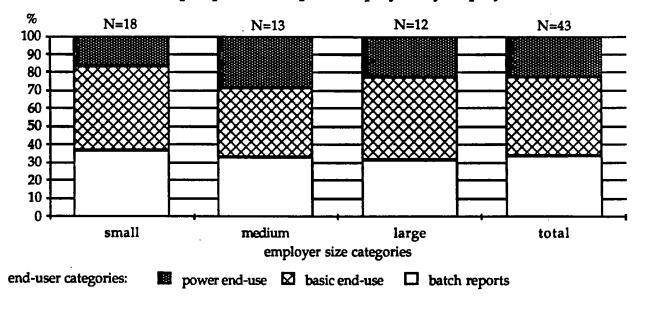
Chart 14 displays the languages used for application software development contrasted by employer size. "3rd-cobol" refers to the use of the third generation procedural language of Cobol, "3rd-other" refers to the use of another procedural language, such as Basic, Pascal, PL/1, Fortran etc., and "4th-pkg" refers to the use of fourth-generation application generators such as Focus, Oracle, Dbase etc. A third of the employers reported more than one of these three, ie. Cobol and another procedural language or a procedural language in combination with an application generator. Note the following:

1. Cobol usage increases in proportion to employer size.

2. Other procedural languages increase in inverse proportion to employer size.

- 3. Application generators show constant proportion throughout the size range. The trade literature suggests that this segment will increase at the expense of the traditional procedural languages.
- 4. The current DPR program is strong in the area of traditional procedural language application development, weak in the use of application generators on small systems and ignores application generators on midrange and large systems.

3 S



# Chart 15: Estimated level of end-user computer interaction within prospective computer employers by employer size

Chart 15 displays estimates of computer end-user practices within prospective employer organizations contrasted by employer size. "batch reports" denotes the traditional role of end-user detatchment from direct computer usage and reliance on computer-generated reports; "basic end-use" denotes the use of a terminal or PC with limited computer literacy; ie. usage of word-processing packages, low-level usage of spreadsheets and data bases etc.; "power end use" denotes the use of a terminal or PC with a high level of computer literacy; ie. high-end use of spreadsheets and data bases, application generation, quantitative analysis etc. Note the following:

1. End-user excludes computer specialist employees.

2. Two-thirds of the end-users are reported to be directly using the computer.

3. The direct use proportion is constant throughout the employer size range.

OCC has courses in place in both the OIS and DPR programs to address the computer literacy needs of end-users.

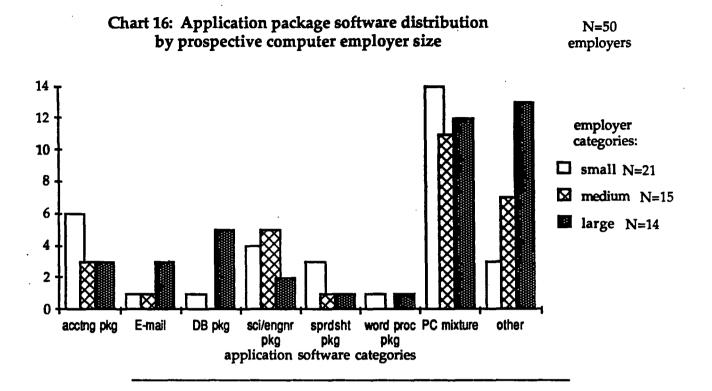


Chart 16 is the last in the series of charts displaying the application software practices of prospective employers and shows the pattern of package usage by employer size. "acctng pkg" = accounting package; "Email"=electronic mail; "DB pkg"=data base package; "sci/engnr pkg"= scientific or engineering-related package software; "sprdsht pkg"= spreadsheet software; "word proc pkg"=word processing software; "PC mixture"=popular mix of PC software; ie. word processing, data base and spreadsheet; "other"=other application software packages such as payroll, inventory, markert analysis etc. Note the following:

- 1. The categories "DB pkg", "sprdsht pkg" and "word proc pkg" differ from "PC mixture" in that the repondent mentioned the former packages specifically without mentioning the others.
- 2. Word processing, spreadsheets and data base packages are found throughout the employer size range.
- 3. Accounting packages were the most frequently mentioned application-specific software.
- 4. Word processing and spreadsheet software usage is addressed at both the basic and advanced levels by the DPR/OIS programs. Advanced data base usage is not adequately addressed.

- e -

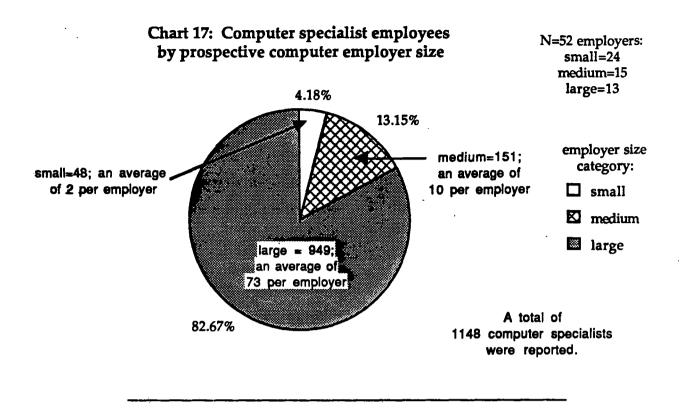
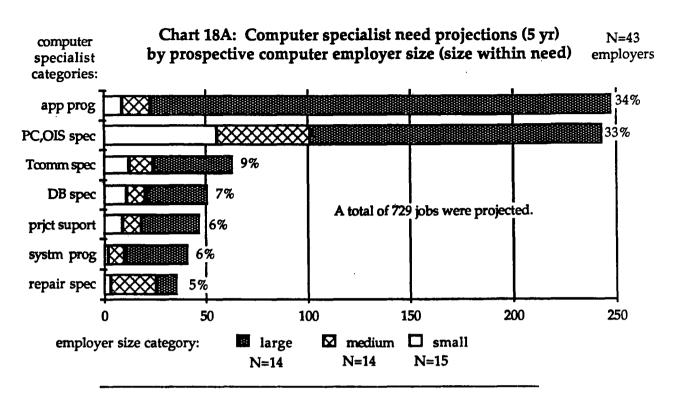


Chart 17 displays the number of computer specialists reported for the prospective employers by employer size. It was difficult to distinguish with sufficient accuracy the types of computer specialists due to both non-reporting of detail and also title ambiguity for the categories of small and medium size employers. This item needs to be revised in future surveys in order to remedy these problems.

The counts were dominated by the large employers. Although fewest in number, they employed an average of 79 specialists each as opposed to 10 and two for the medium and small employers, respectively.



The last two charts of the survey findings display the five year projections for computer specialist employees as reported by the prospective employers. Chart 18A shows these projections by employer size within specialist category. "app prog"=application programmer; "PC/OIS spec"=small computer/office information specialist; "Tcomm spec"=telecommunication specialist; "DB spec"=data base specialist; "prjct suport"=project support specialist; "systm prog"=system programmer; "repair spec"=repair specialist. Note the following:

- Application programmer and PC/OIS specialist were the categories with the largest projected need, each accounting for a third of the projected total.
- 2. Most of the application programmer demand was from large system employers; the PC/OIS demand was more evenly distributed by size.
- 3. The remaining third of the projected specialist need averaged about 50 jobs each, led by telecommunication specialist and data base specialist.
- 4. The DPR/OIS programs are targeted towards large-system application programmers and PC/OIS specialists, the two categories with the largest projected demand. OCC has also recently started a program in computer equipment repair.

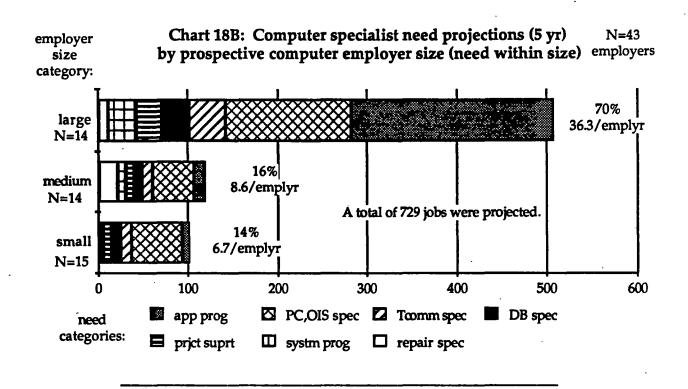


Chart 18B displays the computer specialist need projections by specialist category within employer system size. The specialist category abbreviations are the same as those used in chart 18A. Note:

- 1. Most of the projected jobs were from employer's with large systems, but with a lower percentage of the total than for current computer specialists (see chart 17).
- 2. Large system demands are primarily for application programmer and PC/OIS specialist, followed by specialists for telecommunications, data base, project support and system programmer.
- 3. Medium system demand is led by PC/OIS specialist, followed by specialists for equipment repair, telecommunications and application programmer.
- 4. Small system demand is led by PC/OIS specialist followed by specialists for telecommunications and data base.
- 5. The DPR/OIS programs at OCC are focused on the primary needs of small and large system employers for application programmers and PC/OIS specialists. More specialized needs and the medium sector are ignored, with the exception of the new computer equipment repair program.

D-22

# Summary of Survey Findings

# **DPR** ex-students

- 1. A desire for a a career in computing was the primary reason for starting coursework (chart 1).
- 2. Aside from receiving a degree, lack of time or being too busy was the primary reason given for stopping coursework (chart 2).
- 3. The students rated their computer coursework favorably, especially instruction (chart 3).
- 4. Two thirds of the students were employed as computer specialists, a sizeable majority of them in small system environments (chart 4).
- 5. Those employed as computer specialists rated their coursework favorably as job preparation with the exception of similarity of training and job computer environments (chart 5).
- 6. Those students employed on mainframe systems rated Cobol and OS/JCL as the most important coursework topics. Students employed on small systems rated Dbase, MS-DOS and problem solving as most important (chart 6).
- 7. Students rated support coursework at the same level of importance as employers. Written and verbal communication, math and business were rated highest (chart 7)

# **Prospective employers**

- 1. Employer hardware platforms were characterised as a mix of different size systems (chart 8).
- 2. MVS was the dominant system software for large systems and MS-DOS for small systems; there was no clear pattern for midsize systems (chart 9).
- 3. Some type of computer communications technology was found on 70% of the reported systems. Local area networks were the most prevalent (charts 10 and 11).
- 4. The source for application software was off-shelf for small systems and in-house for mainframes (chart 13).
- 5. For in-house development, Cobol was the language of choice for large systems and a variety of procedural languages for small systems. Application generators were an important factor for all size systems (chart 14).
- 6. The majority of end-users were using a terminal or PC in some capacity. The use of a popular mix of PC software including word processing, spreadsheet and data base packages was mentioned most often (charts 15 and 16).
- 7. For this sample, computer specialists were employed primarily on large systems (chart 17).
- 8. Application programmers on large systems and PC/OIS specialists on smaller systems were the job categories with the highest need projections (chart 18).

D- 23

#### Recommendations

1. The existing DPR/OIS programs be updated to focus on linked, multi-level systems.

- That the system environment basis for DPR/OIS course offerings be shifted from stand-alone mainframe and PC systems to linked, three-level systems; PC, midsize and mainframe. The surveys revealed the midrange system as an important factor ignored completely by current OCC programs.
- 3. Coursework in application generation from data base packages be added.
- 4. Coursework in the CASE methodology (Computer Application Software Engineering) be added.
- 5. Coursework in the use and programming of computer communications technologies be added.
- 6. Coursework on operating system concepts, use and programming be added.
- 7. That the current text command-line user interface be replaced by a graphics-oriented window environment.
- 8. That room be made for DPR additions be at the expense of current mainframe languages other than Cobol; ie. PL/1, Fortran and Assembler.
- That the DPR prefix be changed to CIS (Computer Information Science) as courses are added and modified.
- 10. That the current program framework of OIS and mainframe/small system DPR offerings be kept intact. This program framework matches the pattern of job projection needs from the employer survey. What is needed is the addition of new courses, updating of existing courses and installation of a modern computer system base to revitalize these programs.

• • • • • •

# OAKLAND COMMUNITY COLLEGE COMPUTER CURRICULUM IMPROVEMENT PROJECT: FORMER STUDENT OPINION

We need your opinions to help us improve our computer course offerings. As part of a continuing effort to improve our computer curriculum. Oakland Community College requests your thoughtful response to the following items addressing your opinions about the computing curriculum Thank you from Dr. Henry Austin, project coordrinator. and how it could be improved.

Why did you start taking computer courses at OCC and why did you stop? First read through the list of reasons below which might have influenced your decisions in these regards and then rate each reason based on that reason's influence on your decision. Place the scale number in the space next to each reason.

1	2	3	4	5
no importance	minor importance	some importance	very	most important
importance	impontance	in iponance	impondint	imponant

1) Reasons for starting computer coursework at OCC:

- a) OCC catalog or promotional literature.
- b) Recommendation from high school counselor.
- \_ c) Recommendation from OCC counselor.
- d) Recommendation from family/friend/co-worker.
- \_\_\_\_ e) OCC advertisement.
- f) OCC's reputation.
- \_\_\_\_ g) Reputation of OCC's computer courses.
- h) Desire to prepare for a computer-related career.
   i) Low tuition and fees relative to computer courses at other schools.
- \_\_\_\_ j) Tuition reimbursement or other incentives from your employer.
- \_\_\_\_ k) Student services; ie day care, woman's center, etc.
- I) Course scheduling times were convenient.
- \_\_\_\_ m) Course locations were convenient for commuting.
- n) Desire for college credits.
- o) Personal decision to learn about computers.
- p) Other \_\_\_\_\_

2) Reasons for stopping computer coursework at OCC:

- a) Completed the requirements for an Associates degree.
- b) Completed the requirements for initial computing employment.
- c) Completed the requirements for transfer to a four year institution.
- d) Completed the courses needed for continuing education, retraining etc.
- \_ e) The rest of my life became too busy; no time for coursework.
- \_ f) Change in career goals.
- a) Poor instruction.
- h) The coursework was too demanding.
- i) Financial pressures.
- \_\_ j) Personal reasons.
- k) Poor computer facilities.
- I) Course scheduling times were inconvenient.
- m) Course scheduling locations were inconvenient for commuting.
- n) Other

Please use the back of this form to make any additional comments about your reasons for starting and/or stopping computer coursework at OCC.

Your Name:					
Daytime phone:					
· · · · · · · · · · · · · · · · · · ·					

- 3) Please GRADE your computer courses as a group on the following items; write your grade in the space to the left of each item (ABCDF).
- \_\_\_\_a) Convenience of course scheduling times.
- b) Convenience of course scheduling locations for commuting.
- \_\_\_\_\_ c) Quality of instruction.
- \_\_\_\_\_d) Instruction worth the costs of your time and tuition investment.
- e) Personal contacts (study groups, social, business etc.)
- \_\_\_\_\_ f) Computer facilities.
- \_\_\_\_g) Classroom facilities.
- \_\_\_\_h) Career preparation.
- \_\_\_\_ i) Transfer preparation.
- \_\_\_\_ j) Value of what you learned.
- \_\_\_\_k) Instructional support (answers to questions, computer help etc.).
- \_\_\_\_ I) Currency of instruction; up-to-date? state-of-the-art?
- \_\_\_\_m) Overall general grade for computer courses as a group.
- \_\_\_\_n) Other\_\_

# 4) Current job tile and brief duties description:

5) If your current job is involved with computers, use the scale provided to respond to the items below; if not, proceed to item 7.

1	2	3	4	5
strongly	disagree	neutral	agree	strongly
disagree				agree

- \_\_\_\_\_a) My computer coursework at OCC was one of the major reasons I was hired.
- \_\_\_\_b) My computer coursework at OCC prepared me well for my job.
- \_\_\_\_ c) I would recommend OCC to someone who wanted computer training.
- d) OCC should continue to offer coursework in computing.
- \_\_\_\_\_e) OCC should continue to offer degrees and certificates in computing.
- \_\_\_\_\_f) The computer environment at work is similar to the one at OCC.
- \_ g) I would return to OCC for retraining in computing if the needed courses were offered there.

h) Briefly describe the computer environment you use at work; ie processor(s), system software, application packages, application development tools, workstations etc.

Use the back of this page for any additional comments about your computer coursework at OCC and/or it's relationship to your current job.

D-26

6) If you are currently employed in a computer-related position, rank the following topics in terms of their importance to the education of computing professionals:

1	2	3	4	5	
no	minor	some	very	most	
importance	importance	importance	important	important	
i) Programm CICS, VT j) Programm relative, ( k) System A l) Quantitative CPM, sim m) Data stru	ning basics-Pa ning-COBOL ning-RPG ning-PL / 1 ning-Fortran ning-Assembl ning-UN!X / C ning-Database cle, Focus, SC ing-Telecomr AM, etc. ing-Access m direct, indexed nalysis basic e methods bas ulation, linear	er er 2L, Dbase etc nunications; ethods; d (VSAM) s ics; programming		0) p) q) r) s) t) u) v) v) v) y) z)	Hardware architecture Computer system operations System software architecture IBM OS concepts (including JCL) MS-DOS concepts UNIX concepts DEC/VAX concepts Other vendor Project management concepts Communication system concepts; LAN, distributed networks etc. Expert system concepts; AI etc. Workstation software; word processing, spreadsheets etc. Problem solving techniques & tools her topics:

Additional suggestions for computer course topics, programs, etc.

Basic skills and core requirements; ie. support coursework

- a) Written communication (English composition).
- b) Discrete math (# systems, sets)
- \_\_\_\_\_ c) Verbal communication (speech)
- \_\_\_d) Algebra
- e) Natural science courses
- \_\_\_\_\_f) Social science courses

- \_\_\_\_g) Humanities courses
- h) Business basics
- \_\_\_\_ i) Accounting basics
- \_\_\_\_\_j) Keyboarding skills Other coursework:
- Other Coursework.

Use the back of this page for additional comments or suggestions on computer course topics and / or support course topics.

D-27

7) Please list the things about the OCC computing program that you liked the most; in other words, those things about the OCC computing program that should not be changed.

8) Your **POSITIVE** suggestions for changes in the OCC computer program which would be of most benefit for future students in the program:

Thank you for your thoughtful responses. Please return the survey in the envelope provided or to:

Dr. Henry Austin F115 OCC - Orchard Ridge Campus 27055 Orchard Lake Rd. Farmington Hills, Mi. 48018

D-28



OAKLAND COMMUNITY COLLEGE ORCHARD RIDGE CAMPUS • 27055 ORCHARD LAKE RD. • FARMINGTON HILLS. MICHIGAN 48018 • 313-471-7500

# COMPUTER CURRICULUM IMPROVEMENT PROJECT OPINION SURVEY OF COMPUTER SPECIALIST EMPLOYERS

#### Dear Manager,

We need your heip in order to continue preparing well-educated computer specialists for Oakland county employers. Please enlist the cooperation of the computer expert in your organization who advises you or your personnel office on computer-related employee selection and training to fill out and return the enclosed survey. The survey assumes a knowledge of both computer technology and the computer expertise needs of your organization; it should take about fifteen minutes to complete.

The advice we receive from employer surveys is an invaluable source of information for helping us design computer education programs that are relevant to the needs of both our students and their employers.

Please do not hesitate to call me at 471-7726 if I can be of any assistance.

Thank You,

Dr. Henry austin

Dr. Henry Austin, Project Coordinator

### OAKLAND COMMUNITY COLLEGE COMPUTER CURRICULUM IMPROVEMENT PROJECT OPINION SURVEY OF COMPUTER SPECIALIST EMPLOYERS

NAME		 PHONE	
POSITION _		 	
ORGANIZAT	ION	 	

1) Briefly describe the computer systems used at your site by filling in the information grid below:

(#=quantity)	System Hardware	System Software	Most Important Application Software Packages
Mainframe			
#			· · ·
Midsize <sub>:</sub>			
# mini-computers,			
Dept. computers) Desktop			-
*			· · ·
(PCs, micros, workstations)			

D-30

2) Briefly describe your computer communication environment:

Hardware:

Software:

**Configuration:** 

- 3) Briefly describe your computer application program development environment:
  - a) Where do your programs come from? (% estimate): In-house \_\_\_\_\_ Contract \_\_\_\_\_ Off-shelf \_\_\_\_\_
  - b) Predominant source languages ( i.e. COBOL, RPG, FOCUS, DBASE etc. ):
  - c) Number of employees by in-house computer-specialist job category

System programmers	Application programmers	System analysts
--------------------	-------------------------	-----------------

Programmer / analysts \_\_\_\_\_ Operations \_\_\_\_\_ Supervisory \_\_\_\_\_

Data entry \_\_\_\_ Others: \_\_\_\_\_

4) Give percentage estimates for the ways in which the following category groupings of end-user personnel in your organization use computer information as a group (each category group should total 100). Do not include computer specialists in your estimates.

Category Group	Use of batch reports	Basic Interaction with PC or terminal	Sophisticated Interaction with PC or terminal
Managers			
Adm. Asst., Secretarial			
Word Processing / Clerk			
Professional			
Other:			
		· ·	

5) Give percentage estimates for the sources of your organization's computer equipment maintenance and repair work:

In-house \_\_\_\_ Computer vendor contract \_\_\_\_ Service vendor contract \_\_\_\_ Call-as-needed \_\_\_\_ Comment:

6) Assuming current economic conditions, estimate your organization's most critical computerrelated entry-level hiring and retraining needs over the next five years by job category:

Job Category	Entry-level new	hires Retraining candidates

<del>D-3</del>1

7) Below are brief descriptions of the existing computer-related programs offered by Oakland Community College. For each program area, estimate the number of both entry-level hires and retraining candidates for your organization over the next five years.

in addition, for each program that fits some of your organization's needs, suggest the critical topics that should be covered by that program in order to meet those needs.

a) Computer Equipment Specialist: Maintain, diagnose and repair computer hardware equipment; install and update computer hardware systems. Emphasis on hardware structure of computers and major peripherals and fault diagnosis; exposure to electronics and programming.

Entry-level hires \_\_\_\_ Retraining \_\_\_\_ Critical topics:

b) Mainframe Application Programmer: Learn the aspects of computer information science applicable to business application design and structured programming. Emphasis on COBOL with exposure to Pascal, PL/1, FORTRAN and Assembler languages in an IBM mainframe environment.

Entry-level hires \_\_\_\_ Retraining \_\_\_\_ Critical topics:

c) Office Information Specialist: Apply end-user desktop computer package programs to the tasks of generating, maintaining and reporting office information. Emphasis on word processing with basic exposure to MS-DOS concepts, spreadsheets and database.

Entry-level hires \_\_\_\_\_ Retraining \_\_\_\_ Critical topics:

d) Small Computer Specialist: Configure and install desktop computer systems; select computer hardware and package software to fit end-user needs; function as a technical resource for end-user questions. Emphasis on MS-DOS package software; exposure to UNIX, programming and hardware architecture.

D - 32

Entry-level hires \_\_\_\_ Retraining \_\_\_ Critical topics:

(OVER)

8) Below are brief descriptions of possible additions to the computer-related programs offered by Oakland Community College. For each program area, estimate the number of both entry-level hires and retraining candidates for your organization over the next five years.

In addition, for each program that fits some of your organization's needs, suggest the critical topics that should be covered by that program in order to meet those needs.

a) Communications Specialist: Learn the aspects of computer information science applicable to communication network architecture; become familiar with communication configurations for local area networks of desktop computers linked to mainframes; function as a technical communication resource for end users.

Entry-level hires \_\_\_\_ Retraining \_\_\_ Critical topics:

b) Data Base / Expert System Specialist: Learn the aspects of computer information science applicable to data base architecture and artificial intelligence; become familiar with mainframe and small system data base and expert system packages; apply this understanding to the creation, maintenance and retrieval of data base information; function as a technical resource to end users in these areas.

Entry-level hires \_\_\_\_ Retraining \_\_\_\_ Critical topics:

c) Project Support Specialist; Learn the concepts and practices of project scheduling (PERT, CPM etc), estimating, accounting control and documentation; provide technical support to project management.

Entry-level hires \_\_\_\_ Retraining \_\_\_\_ Critical topics:

d) System Environment Specialist: Learn the aspects of computer information science applicable to the architecture and operating system software of desktop computers and small time-sharing computer systems; configure and maintain the system environment for such computer systems; function as a technical system environment resource for end users.

D - 33

Entry-level hires \_\_\_\_ Retraining \_\_\_\_ Critical topics:

Mailing label dupe

MANAGER 5222 MANAGER CCC THE PHOENIX OF SOUTHFIELD IN 363 313 S MAIN RCYAL DAK MI 48067

8e) In the space below, give us your suggestions for additional computer-related programs that Oakland Community College could offer that would be useful to your organization. Please Include entry-level hiring and retraining estimates along with critical topics for each program. Use the back of this page and/or additional sheets if confined by space.

9) Using the scale below, please assess the importance of basic skills and general education to computer specialist programs; *i.e.* what education in addition to computer courses do you feel should be included in computer specialist programs?

	1 no importance	2 small importance	3 moderate importance	4 very important	5 extremely important	
<ul> <li>a) English composition (writing)</li> <li>b) Discrete math (# systems, sets)</li> <li>c) Verbal communication (speech)</li> <li>d) Algebra</li> <li>e) Natural science courses (Chemistry, Biology etc.)</li> <li>f) Social science courses (Psychology, Sociology etc.)</li> </ul>				h) B     h) A	lumanities course lusiness basics ccounting basics eyboarding skills trofessional ethic	

- 10) Your estimate of how many of your organization's employees have taken computer-related courses at Oakland Community College: \_\_\_\_\_\_.
- 11) Briefly describe your perceptions of the **quality of the computer-related education** offered at Oakland Community College:
- 12) Indicate your interest in participating in the computer education efforts of Oakland Community College by placing a check next to the following possible roles:

Employer Advisory Com	mittee Member
Co-op training sponsor	
Other:	

Adjunct Faculty Member \_\_\_\_\_ Resource Support \_\_\_\_\_

Thank you for your participation in this survey. Use the back of this page and/or extra sheets for any additional comments. Please return the survey by June 15 in the enclosed envelope or to:

> Dr. Henry Austin, F302 Orchard Ridge Campus, OCC 27055 Orchard Lake Rd. Farmington Hills, MI 48018 (phone: 471-7726)

> > D-34

## Appendix E

## Report on a review of the computer technology literature

Overview: The bass note to the symphony (or cacophony?) of the rapid computerization of society is the technology of circuit miniturization. This technology enables computers to be made smaller, less expensive and more powerful, all simultaneously. The favorable economy of scale for computers which results from this alchemy drives the increased use of computers as human tools. This burgeoning usage engenders changes in both the individuals and organizations which employ computers, leading to both massive social change and feedback to the content and direction of computer technology (30, 59, 73).

A full examination of the complex interaction between computer technology and human purpose is beyond the scope of this report. The focus for this effort is on the major trend projections for computer technology over the next ten years. However, it is important to note that these trends will be occuring within an interactive context of major social change and feedback. The reader is referred to the eloquent testimony of Toffler, Moshowitz, Evans, Forrester, Zuboff etc. for a more definitive study of the emergence of the information age and its individual, social and cultural ramifications (23, 27, 29, 32, 33, 36, 49, 52, 59, 65, 66, 68, 73, 76).

The four major trends examined in this report are desktop power, networks, open systems and software productivity tools.

Desktop power: A major trend in the evolution of computer technology is the migration of processing power from the mainframe to the desktop. Peled forecasts that the circuit miniturization trends driving this migration will continue for the forseeable future (59). This migration has occurred in the following stages:

- 1. All processing done by a central mainframe with reports generated for users.
- 2. Migration of I/O interface processing from the central mainframe to enduser terminals for high-profile applications.
- 3. Proliferation of this trend to more organizations and applications through mid-range central processors or "minicomputers".
- 4. Limited full-range processing for end-users through the first generation of personal computers.
- 5. Extensive processing power rivaling mainframes for elite end-users through expensive second-generation personal workstations (33, 36, 56).

The next stage will be the proliferation of more powerful, less expensive workstations. This is particularly important to the CIS curriculum because application programming is a process-intensive task which will increasingly rely on workstations as the development environment (14).

There is much evidence to support the migration from mainframes to workstations. Perhaps the most compelling is the shift in the percentage of hardware expenditures of the three market segments of mainframe, mini and desktop computer systems over time (10):

Yr	Dsktp	Mini	Mnfrm
85	16	42	42
89	29	38	33
93(prj)	40	34	26

E-2

Other sources as well report rapid growth in workstations over the past year and project this to continue in to the 90's (22, 43, 63). Additional evidence for workstation growth is increasing reliance on this technology by systems integrators; those developing software for specialized end-users (34).

An important technical factor in workstation evolution is RISC (reduced instruction set computer) architecture. RISC computers have simpler instruction sets than the CISC (complex instruction set computer) currently in use. RISC computers are less expensive to build, run faster and offer a more stable platform for software development than CICS computers. RISC is projected to become the dominant architecture for workstations in the 90's (38, 62).

The computer environment supporting computer education at OCC has no workstations. They are a necessity for computer education in the 1990's.

**Communications:** As computer power migrates to the desktop, connecting desktop computers to each other and to shared resources becomes increasingly important. Computer communications is a complex topic, with an arcane vocabulary of transmission protocols and interconnection techniques; a full tutorial is beyond the scope of this report. The major trends outlined below are from Dertouzos (30), Forrester (36), Nilles (56) and v257 of Scientific American (57).

 Local area networking (LAN) refers to the technology of interconnecting a limited number of computers (typically < 50) which are fairly close to each other, often in the same room or building. The rationale for interconnection is usually the sharing of expensive resources such as laser printers, connections to other networks and mass storage containing applications and data bases. LAN is offered in a wide variety of configurations and network speeds, is a popular solution for office and educational work groups and is projected to continue growing even as more sophisticated networks evolve (41).

F-3

- 2. Evolving trends in network evolution architecture include the construction of 'backbone' networks for interconnecting LAN locations within a site and wide-area networking (WAN) for interconnecting seperate sites. Another trend is the continual widening of the inter-connection pipeline to both increase speed of text transmission and enable video as well as text information to be transmitted.
- 3. The client/server model of distributing applications across a network is another emerging trend in communications architecture. Under this model, client workstations handle the user I/O and primary processing portions of applications. Other client needs, such as exotic or expensive I/O, data base access, communication to other clients and linkage to other networks, are handled by server stations which respond to those requests across the network (70, 72). Client/server networks are projected as the dominant communication architecture of the 90's (35).
- 4. On-line transaction processing (OLTP) will also continue to grow. The OLTP market is projected to double over the next five years (61). Currently, the market is dominated by IBM mainframes serving time-shared terminals through either CICS (communication interface control system), TSO (timesharing operating system) or TPF (transaction processing facility) communication systems (61). However, networked systems based on UNIX variants are predicted to make significant inroads as this architecture matures (12).

In summary, communication networks are projected to grow in tandem with desktop workstations. As processing power migrates to the desktop, networks emerge as the means for integrating this force with central data bases.

The OCC computer curricula have no facilities for nor coursework in computer network communications. They are required to support a viable program. Open systems: ...is the term for computer environments which are portable across a wide variety of hardware platforms, can serve as a transparent host to a wide variety of application software and I/O peripherals through adherence to standard protocols, and are expandable across a wide range of capabilities. The antitheses are closed systems, which are limited to a single-vendor hardware platform and are consequently limited to a narrower range of application software, I/O peripherals and capabilities. The open system concept is important to distributed systems of workstations since such systems are a complex of many different hardware platforms and software applications.

The UNIX operating system and its' many variants is emerging as a virtual synonym for open systems, since UNIX is the only computer environment portable across a wide range of hardware platforms. UNIX originated in the research and education sectors, but has become a major force in the business sector in direct proportion to the penetration of distributed workstation networks into the business sector (63). In response to that penetration, the leading hardware vendors have made major committments to UNIX, including IBM (26), Hewlett-Packard (64), DEC (75) and Apple (42), despite the vested interest they each have in their own closed environments. Some question the sincerity of the IBM's UNIX efforts, given its' huge investment in closed system architecture coupled with the recent launch of a major 'semi-open' initiative called SAA (system application architecture) to integrate the entire IBM product line (3).

UNIX is also competing with OS/2, a semi-open initiative from Microsoft for providing a workstation migration path for the legion of users of its' MS-DOS PC product. UNIX appears ahead at this time due to both its' maturity and true open system philosophy (2, 4, 28, 75).

Additional evidence of UNIX importance is the increasing use of UNIX as platform for value-added resellers (VAR) ((71) and the success of the SCO in packaging UNIX for off-shelf delivery to the mass market (37).

The UNIX-based philosophy of open systems has much to offer OCC. Most importantly, UNIX provides a stable platform for protecting applications and courseware against hardware obsolescence. Additional benefits include a wider range of choice for hardware and software, a platform which can evolve with changing computer technology and providing students with an environment of industry-standard conventions. UNIX must play a larger role at OCC than the partial content of one course which is offered currently.

Software productivity tools: The evolution of computer end-users from report readers to workstation users has caused major changes in both the content and development of computer programs. The increase in desktop computers has helped fuel an already burgeoning demand for new software. It is estimated that 80% of application programmer time is spent maintaining existing software, with the demand for new software applications growing at 45% per year (21).

These figures represent a crisis in software engineering. Current strategies for meeting the crisis rely heavily on fourth generation languages such as SQL and Dbase. Emergent strategies attempt to both ease demand for programs by providing users with software tools for direct use of the computer (OOPS: object-oriented programming systems and expert systems) and to increase application development efficiency (OOPS and CASE: computer-assisted system engineering) (21).

Fourth generation languages differ from third generation languages such as COBOL and FORTRAN by acting as front-ends to a data base, which contains the formats and cross-linkages to all of the important data elements. Fourth generation languages also typically contain powerful query and report generation features which automate much of the programming detail. These languages continue to evolve, notably in the direction of distributing applications across networks as discussed in the communications section. They will continue to play an important role in application development (46) and are their practitioners are much in demand (11, 48, 51).

E-6

OOPS are a key factor for empowering end-users by providing them an interface with point-and-click selection from a screen containing graphic objects including icons, pop-up menus, dialog boxes and windows. Another basic OOPS interface tenet is that the common features of all applications look the same to the user so that a new command/response vocabulary does not have to be learned for each unique application. The total effect is a much shorter learning curve and higher productivity for the user. OOPS are the direct descendants of the pioneering research on the user/computer interface by the PARC research center at Xerox. OOPS were first implemented on high-end workstations and were successfully introduced to the mass PC market by the Apple Macintosh (69).

As well as empowering end-users, OOPS also improves the efficiency of application development by binding together data structures and procedures into 'objects ' which communicate to each other by sending messages. These objects tend to be generic and reusable in different applications, such that application development becomes a two-stage process of developing objects at one level and selecting and linking objects at a higher level. This practice is more efficient than the custom crafting of procedures and data structures endemic to the use of traditional procedural languages such as COBOL and FORTRAN. Smalltalk, Hypertalk and object-C are examples of object-oriented languages (69). Currently, there exists a large demand for OOPS applications and relatively few OOPS programmers, creating a heavy demand for OOPS programmer training (14, 46).

Expert systems are the latest development in a series of tool software for empowering end-users. Earlier developments included packages for word processing, spreadsheets and data bases. The idea behind expert systems is to encode the knowledge base and reasoning principles used by experts into a program that can then be used by non-experts for both operational and training purposes. Expert systems are a product of artificial intelligence (AI) research in the 1970's which are becoming practical for mass use with the advent of the powerful workstations required to support them. A 50% growth growth in the expert system market is predicted over the next year (39).

The term CASE describes a collection of tools for enhancing the efficiency of the application development process. 'Front-end' CASE refers to the tools for designing applications and managing the development process. 'Back-end' CASE refers to the tools for automatically generating programming source code from design specifications. CASE technique requires a substantial investment in tool set-up and programmer training before efficiency savings can be realized. The gains are greatest for large, complex software systems. In 1987, four percent of new software was developed using CASE; this figure is projected to rise to 26% in 1992 (21, 24, 55).

Both the DPR and OIS curricula offer courses in the first-generation user applications of word processing, spreadsheets and data bases on MS-DOS-based PC's. OCC has insufficient depth in fourth generation languages and has no offerings in OOPS, expert systems or CASE. These techniques must be integrated into the computer curricula in order to bring these curricula up to modern standards and practices for both end-user tools and programming methods.

Summary: The review of the computer technology reveals five major trends:

- The evolution of computer technology is inter-related with major individual and social changes as the industrial age is transformed into the information age.
- 2. First-generation personal computers are rapidly evolving into more powerful and capable tools called workstations.
- 3. Communication networks are evolving in tandem with workstations in order to tie work stations to each other, to shared resources and to other networks.
- 4. Networks are incompatible with closed, vendor-specific hardware platforms. Open system environments based on UNIX are evolving together with communication networks of workstations.

5. Software development is in crisis because of both the huge increase in demand for software and the major changes in software itself arising from the emergence of workstations, networks and open system philosophy. The strategies for meeting this crisis include empowering end-users with better software tools to ease the demand for new software and to improve the efficiency of software development through process control and automated code generation.

The computer curricula of OCC must carefully integrate all of these developments in order to effectively serve both students and the community.

H. Austin

Appendix F

Proposed computer information science curriculum for OCC

Appendix G

Proposed support system for the OCC CIS curriculum

# Bibliography

Ref	Author	Date	Title	Source
1	••	7/4/88	PC home-office on the fast track	Computer
2		9/26/89	Unix vs OS/2	Computer
3		3/8/89	IBM(lacks true Unix committment)	Computer
<b>.</b> 4		5/19/89	Unix way ahead(of OS/2)	Computer
5		10/5/88	Software's driving force	Computer
6		5/1/89	Case/AI	Computer
7		5/1/89	Switch to object-oriented languages	Computer
8		5/1/89	Finally, AI to the rescue	Compute
· 9		5/1/89	Hiring needs	Computer
10		5/1/89	Hardware market revenue % by size	Computer
11		7/89	OPTIM computer data base	MESC: La
12		1/23/89	OLTP looking up	Unix Toda
13		7/89	HP major Unix player	UnixWorl
14		7/89	Unix interfaces	UnixWor
15	Adams, D	<b>19</b> 81	DPMA model curriculum	DPMA: P
16	Ammon, A	1987(?)	Survey of Michigan technology users	Emerging
17	Atherton, A	5/18/88	(Florida CC computer ed. review)	Florida C
18	Austin, H	12/88	OCC computer student followup survey	OCC: Bln
19	Austin, H	12/88	OCC computer employer survey	OCC: Bln
<b>2</b> 0	Austin, H	6/89	Computer transfer analysis	OCC: Blr
21	Azarnoff, M	10/5/88	CASE payback	Compute
22	Ballou, M	2/20/89	Workstation marketrising	Digital R
23	'Bolter, D	1986	Turing's man	Penguin:
24	Brunet, J	6/89	Are CASE tools worth the money?	UnixWor
25	Burke, S	3/27/89	IBM, Digital investors lose billions	PC Week
26	Burke, S	6/5/89	IBMaggressive Unix development	PC Week
27	Cleveland, H	<b>198</b> 5	The knowledge executive	Dutton: N
28	Cubbage, P	9/88	Will Unix win the desktop battle?	UnixWor
29	Davis, S	1987	Future perfect	Addison-
30	Dertouzos	1979	The computer age	MIT: Can
31	Diebold, J	1984	Making the future work	Simon-Sc
32	Dreyfus, H	1986	Mind over machine	Free Pres

#### è

er Reseller News: #267, p12 er System News: p17 ergram Int'l: #1131 ergram Int'l: #1180 erworld: v22, #40A, p31 erworld: v23, #18, p25 erworld: v23, #9, p37 erworld: v23, #9, p96 erworld: v23, #9, p124 erworld: v23, #9, p146 ansing, Mi lay: p31 rld: v6, #7, p49 rld: v6, #7, p63 Parkside, Il g Tech Cn'srtm: Lansing, Mi CC Board: ERIC 301297 m'fld, Hills, Mi m'fld, Hills, Mi m'fld, Hills, Mi erworld: v22, #40A, p15 Review: v6, #7, p62 NY. rld: v6, #6, p58 k: v6, #12, p77 k: v6, #22, p73 NY - - rld: v5, #5, p152 -Wesley: Reading, Ma mbridge, Ma. chuster: NY ss: NY

· . .

## Bibliography


Ref	Author	Date	Title
33	Evans, C	1979	The micromillenium
34	Faletra, R	3/27/89	A shift towards micros
35	Finn, J	1/23/89	Client-server computing
36	Forester, D	1988	High-Tech society
37	Gagliardi, G		SCO/Unix-mass market leaders
38	Gianatsio, D	1/30/89	RISC will dominate market
39	Greco, S	4/10/89	AI poised for a comeback
<b>4</b> 0	Hanscombe, S	3/15/89	Nixdorf(switching to Unix)
41	Hodges, P	4/15/89	LAN growth surges
42	Insfeld, M	1/23/89	Apple tightens Mac-Unix link
43	Keough, L	3/89	Micro market defies gravity
44	Kolatis, M	1988	(CC computer curriculum design)
45	Little, J	1977	(CC computer prog. curriculum guide)
<b>4</b> 6	Littman, J	5/89	Unix jobs and salaries
47	Lockwood, R	1/89	Hot technologies1989
<b>4</b> 8	Mann, D	6/87	Computer want-ad analysis
49	Minsky, M	<b>198</b> 5	The society of mind
<b>5</b> 0	Mohen, J	2/6/89	Shift in mainframe comm
51	Molloy, L	1/89	Computer transfer & want-ad analysis
52	Moshowitz, A	1976	The conquest of will
53	Mumford, L	1934	Technics & civilization
54	NCEP	<b>198</b> 5	Workplace 2000 - Report 85-09
55	Nejmeh, B	11/88	Designs on CASE
56	Nilles, J	<b>1981</b>	A technology assessment for PC's
57	OCC	<b>198</b> 8	Oakland CC Catalog
58	Pavlak, R	5/89	Computer lab proposal
59	Peled, A	10/87	The next computer revolution
60	Shaiken, H	<b>198</b> 5	Work transformed
61	Schindler, P	2/27/89	OLTP is hot
62	Sorenson, K	4/3/89	RISCto dominate desktop
63	Southerton, A	6/89	Unix inches its way onto the desktop
64	Sullivan, K	2/13/89	Demand for HP Unix soars
65	Teich, A	1972	Technology & man's future
66	Toffler, A	1980	The third wave
67	Tucker, M	3/89	The blue giant takes aim at Unix

Source

Viking press: NY PC Week: v6, #12, p79 Digital Review: v6, #3, p74 MIT: Ma Unix Journal: v1, #10, p1 Digital Review: v6, #4, p62 Computer System News: p57 Computergram Int'l: #1136 Datamation: v35, #8, p32 Unix Today: p1 Computer Decisions: v21, #3, p51 Princeton U: ERIC 297790 ACM-SIGCSE: v9, #2 (SI) UnixWorld: v6, #5, p36 Personal Computing: v13, #1, p101 OCC: Blm'fld, Hills, Mi Simon&Schuster: NY PC Week: v6, #5, pC8(1) OCC: Blm'fld, Hills, Mi Addison-Wesley: Reading, Ma. Harcourt: NY. NCEP: Washington, DC Unix: v6,#11,p44 USC: Los Angeles, Ca. OCC: Blm'fld Hills, Mi OCC: Blm'fld, Hills, Mi Scientific American: v257, #4, p57 Holt ....: NY PC Week: v6, #8, pC5(2) Digital Review: v6, #13, p62 UnixWorld: v6, #6, p38 PC Week: v6, #6, pC7(1) St. Martins press: NY.. Bantam books: NY. UnixWorld: v6, #3, p47

# Bibliography

Ref	Author	Date	Title	Source
<b>68</b>	Turkle, S	1984	The second self: computers	Simon&Schuster:NY
69	Waldron, J	8/88	Object-oriented programming	Unix Review: v8, #8, p32
70	Wasiolek, E	9/88	Heterogeneous distributed applications	UnixWorld: v5, #9, p77
71	White, D	4/10/89	NewUnix VAR markets	Cmputr' & Sftwr' News: v7#15, p12
72	Winston, A	5/89	Building the well-connected data base	UnixWorld: v6, #5, p72
73	Wise, K	1980	Microcomputers	Wiley: NY.
74	Zachmann, W	2/28/89	What about Unix?	<b>PC Magazine: v8, #4, p102(1)</b>
75	Zachmann, W	2/27/89	Unixready for business role	PC Week: v6, #8, p10
<b>7</b> 6	Zuboff, S	<b>198</b> 8	In the age of the smart machine	Basic: NY



.

. .

• •



. .

· ·