Institutional Research Report

Library Technician Degree and Credit Hour Trends Reports for Curriculum Review Committee



OAKLAND COMMUNITY COLLEGE

TABLE OF CONTENTS

Library Technician Degree Trends Report

- LTN Degree Trends Summary
- LTN Ten-Year Trend
- LTN Rate of Change
- LTN Three-Year Moving Mean
- **College-Wide Ten-Year Trend**

Library Technical Services Credit Hour Trends Report

- LIB Credit Hour Trends Summary LIB Ten-Year Trend LIB Three-Year Moving Mean LIB Rate of Change
- **College-Wide Ten-Year Trend**



OAKLAND COMMUNITY COLLEGE

Degree Trends Report Library Technician LTN 2004-05

Prepared by: Oakland Community College Office of Institutional Research January 19, 2006

Oakland Community College Degree Trends Report Library Technician (LTN) 1995-96 through 2004-05

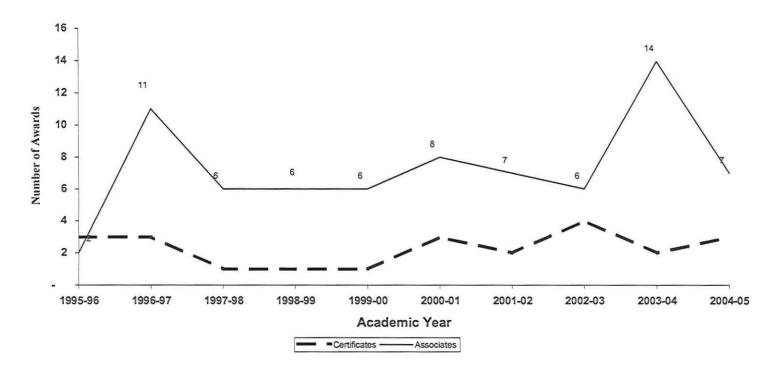
The Degree Trends Report is developed by the Office of Institutional Research based on data compiled from official college records which are submitted to the State of Michigan for the IPEDS (Integrated Post-Secondary Education System) Annual Degrees Conferred Report. The Degree Trends Report examines trends of OCC degrees, based on specific programs. The standard format offers information about certificates and associate degrees awarded. In the event that a given program offers only a certificate or an associate degree, information describing the other type of award will not be shown.

Trends over a specified period of time are illustrated by the following graphs for Library Technician (LTN)

- Ten-year trend showing the annual awards conferred in Library Technician
- Rate of change in annual awards conferred in Library Technician
- The three-year Moving Mean for annual awards conferred in Library Technician
- Ten-year trend in awards conferred collegewide.

Questions regarding this report can be forwarded to the Office of Institutional Research at (248) 341-2123.

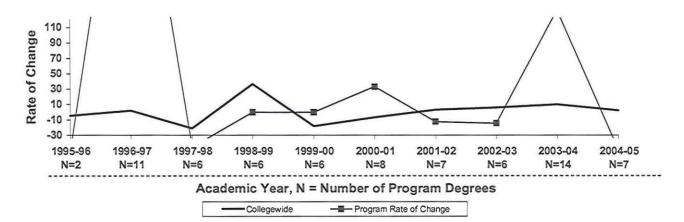
Oakland Community College Associate Degrees and Certificates Awarded Library Technician 1995-96 through 2004-05

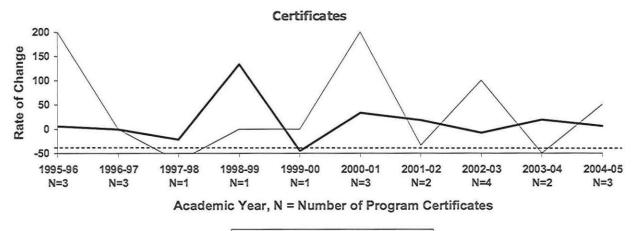


Academic Yr.	Certificates	<u>Associates</u>
1995-96	3	2
1996-97	3	11
1997-98	1	6
1998-99	1	6
1999-00	1	6
2000-01	3	8
2001-02	2	7
2002-03	4	6
2003-04	2	14
2004-05	3	7

Oakland Community College Rate of Change in Annual Awards College-Wide 1995-96 through 2004-05

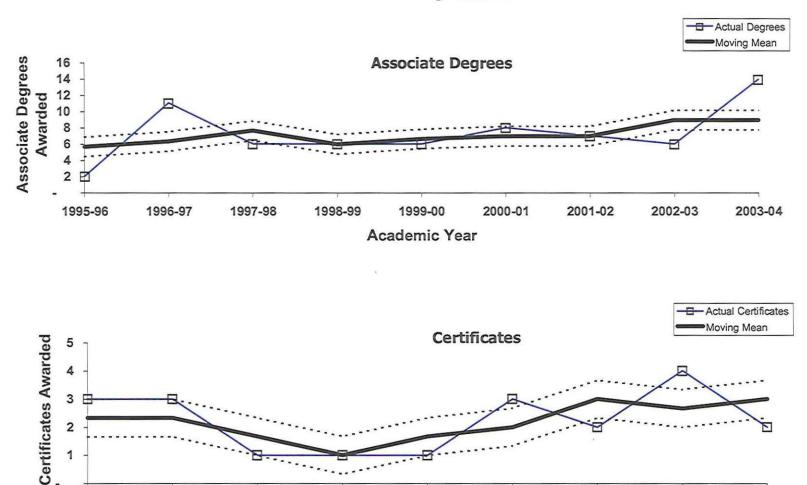
Associate Degrees





- College-wide ----- Program Rate of Change

Oakland Community College Three Year Moving Mean in Annual Awards Library Technician 1995-96 through 2003-04

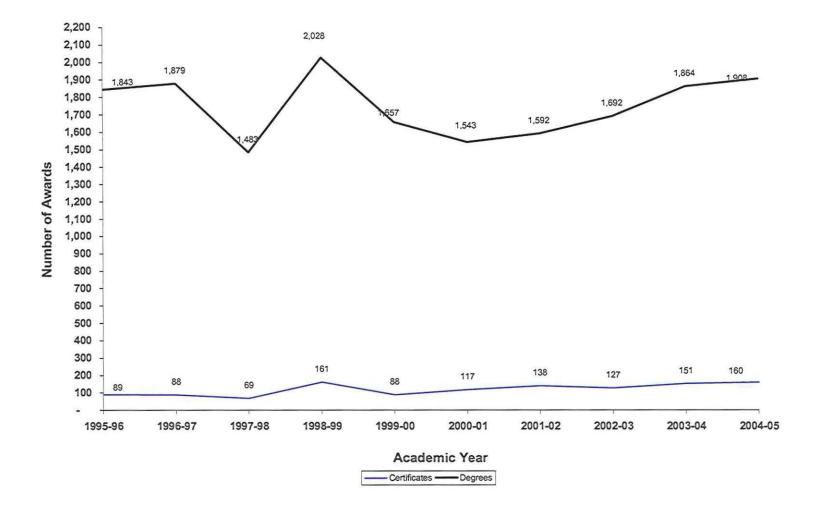


1

2002-03

2003-04

Oakland Community College Associate Degrees and Certificates Awarded College-Wide 1995-96 through 2004-05





OAKLAND COMMUNITY COLLEGE

Credit Hour Trends Report Library Tech LIB 2004-05

Prepared by: Oakland Community College Office of Institutional Research January 19, 2006

Oakland Community College Credit Hour Trends Report Library Tech 1994-95 through 2004-05

Each year the Office of Institutional Research prepares the Credit Hour Trends Report, based on data submitted to the State of Michigan in the annual ACS-6 (Activities Classification Structure) process. This report is based on each course section's official count date (1/10th Day). The Credit Hour Trends Report examines annual (July 1 - June 30) enrollment trends of OCC disciplines, based on course prefix codes.

Trends over a specified period of time are illustrated by the following graphs for Library Tech.



Graph depicting ten-year trend in student credit hours generated by Library Tech

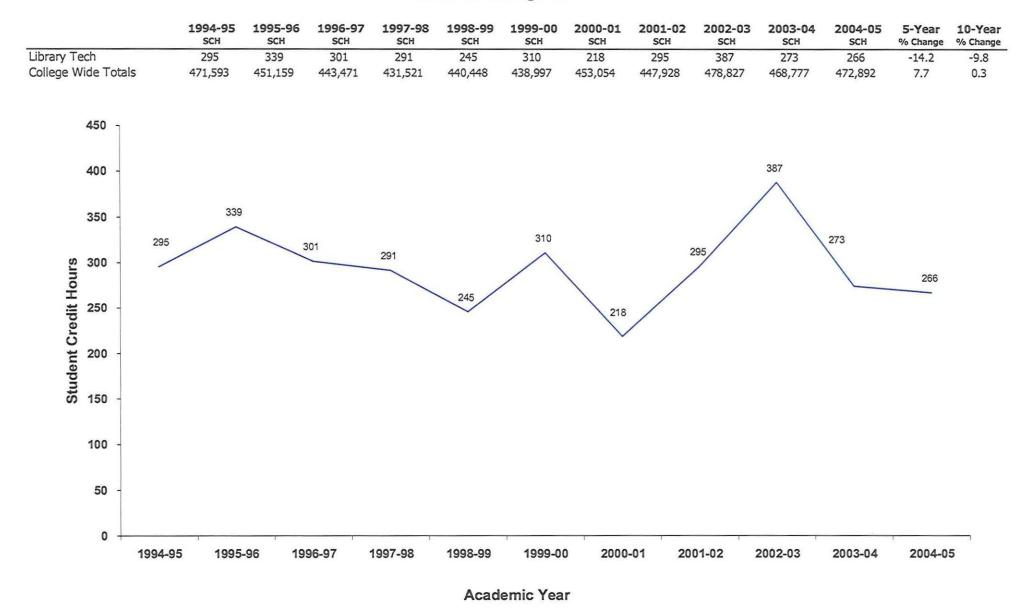


Graphs depicting three-year moving mean and rate of change in student credit hours for Library Tech.

Ten-year trend in annual credit hours generated Collegewide.

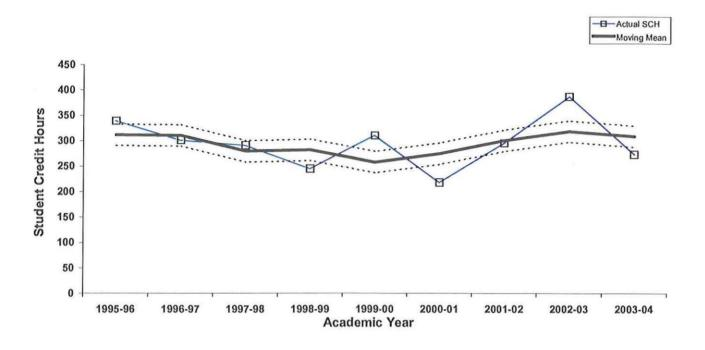
Questions regarding this report can be forwarded to the Office of Institutional Research at (248) 341-2123.

Oakland Community College Ten-Year Trend in Student Credit Hours Library Tech 1994-95 through 2004-05

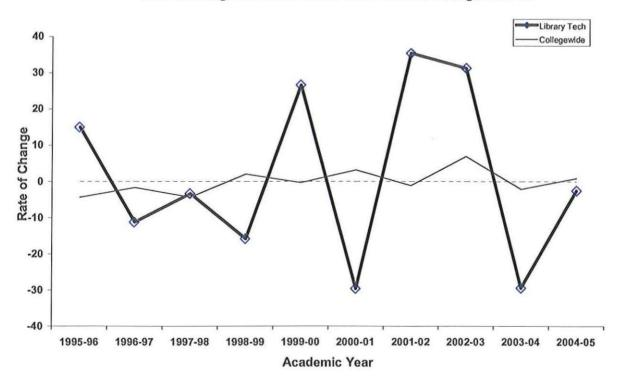


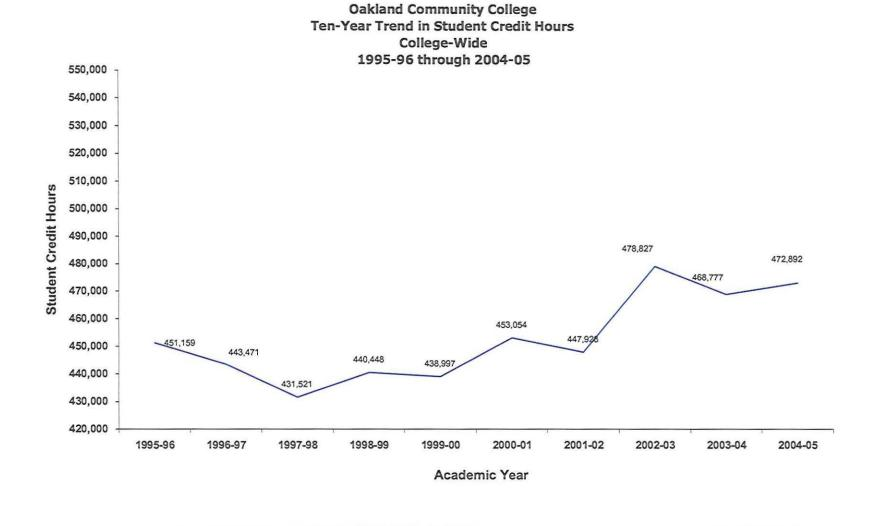
Source: OCC, Office of Institutional Research





Rate of Change in Student Credit Hours 1995-96 through 2004-05





1999-00

438,997

2000-01

453,054

2001-02

447,928

2002-03

478,827

2003-04

468,777

2004-05

472,892

Source	OCC, Office of Institutional Research	
--------	---------------------------------------	--

1995-96

451,159

1996-97

443,471

1997-98

431,521

1998-99

440,448

1/19/2006