

Degree and Credit Hour Trends Report Worksheet

Requestor: CRC	Curriculum to	Due: 6/18/04				
Coordinator: Denise		1	33	011010-		
Danast to consist of the	fallowings					
Report to consist of the	Tollowing:					
Degree Prefixes:	EME	EMT. APP				
Course Codes:	EMTV					
Bookmarks:						
Intro Section:	Program Tit	le Report for CRC		100%		
	Program Pr	100%				
Degree Trends Section:	Program Tit	100%				
	Program Pr	100%				
	Program Prefix Ten-Year Trend					
		efix_Rate of Change		100%		
		<u>efix_</u> Three-Year Mo	ving Mean	100%		
	College-Wide Ten-Year Trend					
0 1111 7 1						
Credit Hour Trends Section:	Course Title	100%				
Cottom	Course Coa	100%				
	Course Coo	100%				
	Course Cod	158%				
		e Rate of Change		158%		
	College-Wig	100%				



Institutional Research Report

Emergency Medical Technology
Degree and Credit Hour Trends Reports
for
Curriculum Review Committee



TABLE OF CONTENTS

Emergency Medical Technology Degree Trends Report

EME/EMT Degree Trends Summary

EME/EMT Ten-Year Trend

EME/EMT Rate of Change

EME/EMT Three-Year Moving Mean

College-Wide Ten-Year Trend

Emergency Medical Technology Credit Hour Trends Report

EMT Credit Hour Trends Summary

EMT Ten-Year Trend

EMT Three-Year Moving Mean

EMT Rate of Change

College-Wide Ten-Year Trend



Degree Trends Report Emergency Med Technology EME 2002-03

Prepared by:
Oakland Community College
Office of Institutional Research
April 30, 2004

Oakland Community College Degree Trends Report Emergency Med Technology (EME) 1993-94 through 2002-03

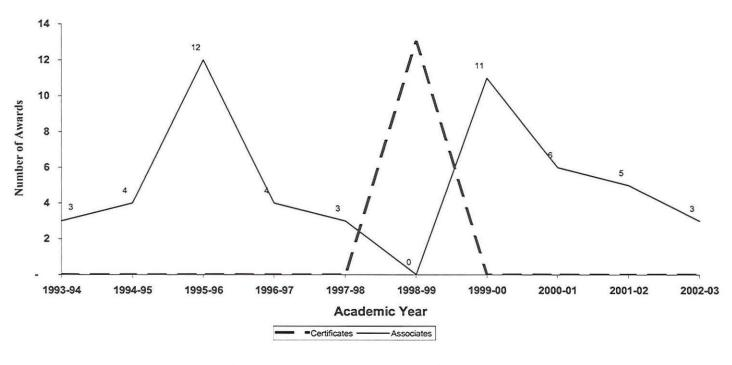
The Degree Trends Report is developed by the Office of Institutional Research based on data compiled from official college records which are submitted to the State of Michigan for the IPEDS (Integrated Post-Secondary Education System) Annual Degrees Conferred Report. The Degree Trends Report examines trends of OCC degrees, based on specific programs. The standard format offers information about certificates and associate degrees awarded. In the event that a given program offers only a certificate or an associate degree, information describing the other type of award will not be shown.

Trends over a specified period of time are illustrated by the following graphs for Emergency Med Technology (EME)

- Ten-year trend showing the annual awards conferred in Emergency Med Technology
- Rate of change in annual awards conferred in Emergency Med Technology
- The three-year Moving Mean for annual awards conferred in Emergency Med Technology
- Ten-year trend in awards conferred collegewide.

Questions regarding this report can be forwarded to the Office of Institutional Research at (248) 341-2123.

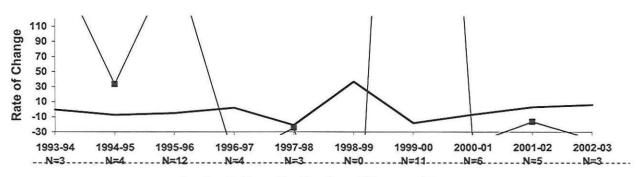
Oakland Community College Associate Degrees and Certificates Awarded Emergency Med Technology 1993-94 through 2002-03



Academic Yr.	Certificates	Associates		
1993-94	0	3		
1994-95	0	4		
1995-96	0	12		
1996-97	0	4		
1997-98	0	3		
1998-99	13	0		
1999-00	0	11		
2000-01	0	6		
2001-02	0	5		
2002-03	0	3		

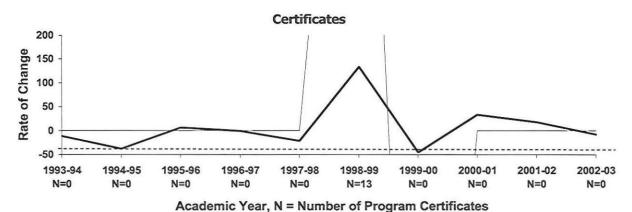
Oakland Community College Rate of Change in Annual Awards College-Wide 1993-94 through 2002-03

Associate Degrees



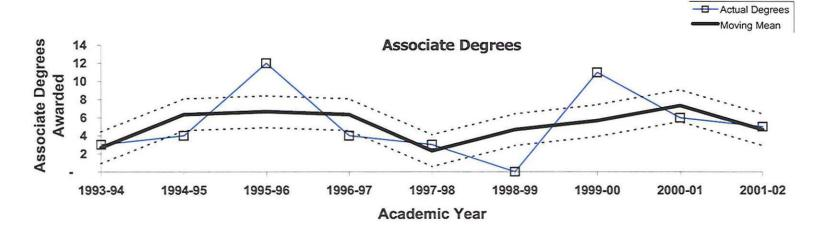
Academic Year, N = Number of Program Degrees

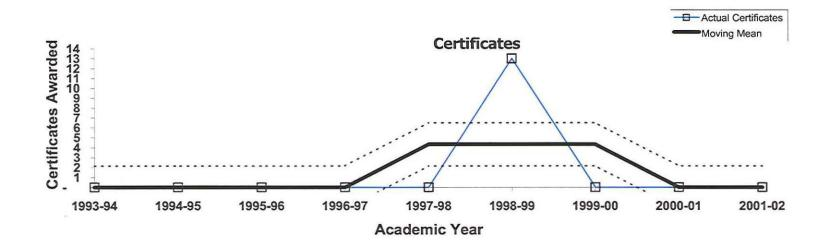




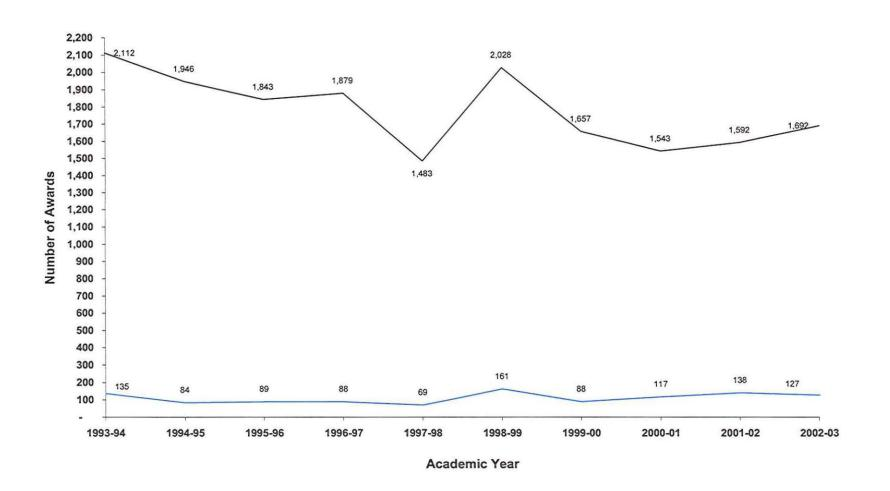
College-wide Program Rate of Change

Oakland Community College Three Year Moving Mean in Annual Awards Emergency Med Technology 1993-94 through 2001-02





Oakland Community College Associate Degrees and Certificates Awarded College-Wide 1993-94 through 2002-03





Credit Hour Trends Report Emergency Med Tech EMT 2002-03

Prepared by:
Oakland Community College
Office of Institutional Research
April 30, 2004

Oakland Community College Credit Hour Trends Report Emergency Med Tech 1993-94 through 2002-03

Each year the Office of Institutional Research prepares the Credit Hour Trends Report, based on data submitted to the State of Michigan in the annual ACS-6 (Activities Classification Structure) process. This report is based on each course section's official count date (1/10th Day). The Credit Hour Trends Report examines annual (July 1 - June 30) enrollment trends of OCC disciplines, based on course prefix codes.

Trends over a specified period of time are illustrated by the following graphs for Emergency Med Tech.

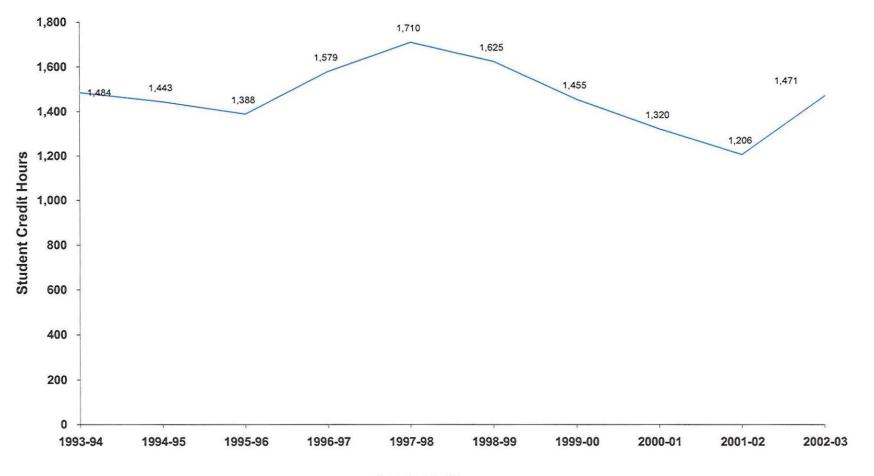
- Graph depicting ten-year trend in student credit hours generated by Emergency Med Tech
- Graphs depicting three-year moving mean and rate of change in student credit hours for Emergency Med Tech.
- Ten-year trend in annual credit hours generated Collegewide.

Questions regarding this report can be forwarded to the Office of Institutional Research at (248) 341-2123.

Source: OCC, Office of Institutional Research

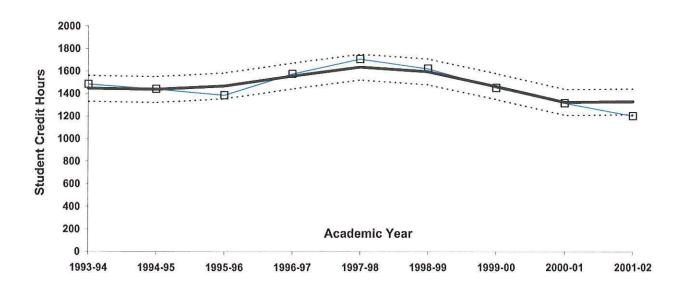
Oakland Community College Ten-Year Trend in Student Credit Hours Emergency Med Tech 1993-94 through 2002-03

	1993-94 sch	1994-95 SCH	1995-96 SCH	1996-97 SCH	1997-98 sch	1998-99 sch	1999-00 SCH	2000-01 SCH	2001-02 sch	2002-03 SCH	5-Year % Change	10-Year % Change
Emergency Med Tech	1,484	1,443	1,388	1,579	1,710	1,625	1,455	1,320	1,206	1,471	-9.5	-0.9
College Wide Totals	501,553	471,593	451,159	443,471	431,521	440,448	438,997	453,054	447,928	478,827	8.7	-4.5

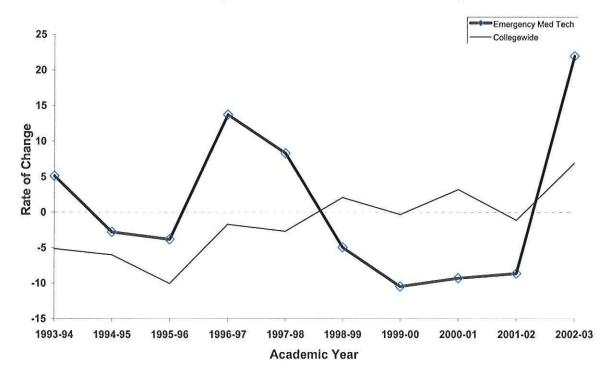


Oakland Community College Three-Year Moving Mean Emergency Med Tech 1993-94 through 2001-02

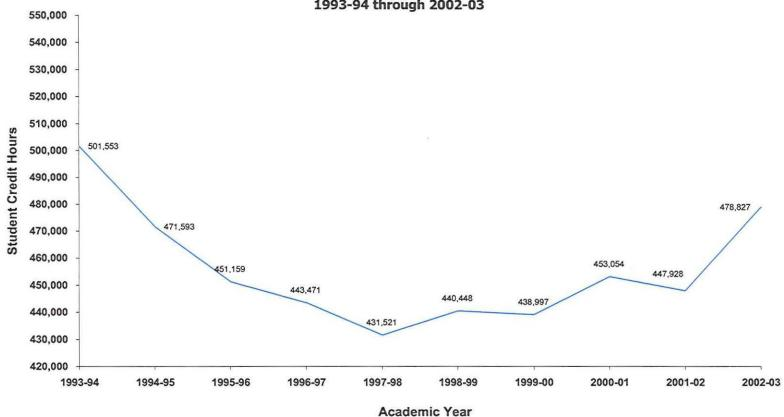




Rate of Change in Student Credit Hours 1993-94 through 2002-03



Oakland Community College Ten-Year Trend in Student Credit Hours College-Wide 1993-94 through 2002-03



1993-94	1994-95	1995-96	1996-97	1997-98	1998-99	1999-00	2000-01	2001-02	2002-03
501,553	471,593	451,159	443,471	431,521	440,448	438,997	453,054	447,928	478,827