

### **Degree and Credit Hour Trends Report Worksheet**

Requestor:	Curriculum to be Reviewed: Exercise S	Due: 3 20	
Coordinator:		L	
Vicki Kloosterhous			

Degree Prefixes:	EKR	EXS, AAS Exercis	e Science	e
	EKB	EXS, AAS Exercis EXS, BUS, AASK	Exercise	Sc1-Busine:
	EKG	EKS, GRN, AASX	Exercise	Sci - Gerontolo
Course Codes:	EKL			
	и 1 с.			

okmarks:			
Intro Section:	Program Title Report for CRC	100%	
	Program Prefix Table of Contents	100%	
Degree Trends Section:	Program Title Degree Trends Report	100%	
0001.011	Program Prefix Degree Trends Summary	100%	
	Program Prefix Ten-Year Trend	100%	
	Program Prefix Rate of Change	100%	
	Program Prefix Three-Year Moving Mean	100%	
	College-Wide Ten_Year Trend	100%	
Credit Hour Trends			
Section:	Course Title Credit Hour Trends Report	100%	
	Course Code Credit Hour Trends Summary	100%	
	Course Code Ten-Year Trend	100%	
	Course Code Three-Year Moving Mean	158%	
	Course Code Rate of Change	158%	
	College-wide Ten-Year Trend	100%	

## Institutional Research Report

Exercise Science Degree and Credit Hour Trends Reports for Curriculum Review Committee



OAKLAND COMMUNITY COLLEGE

#### **TABLE OF CONTENTS**

#### **Exercise Science Degree Trends Report**

**EXS/EXR Degree Trends Summary** 

**EXS/EXR Ten-Year Trend** 

EXS/EXR Rate of Change

EXS/EXR Three-Year Moving Mean

**College-Wide Ten-Year Trend** 

#### **Exercise Science Business Option Degree Trends Report**

EXS.BUS/EXB Degree Trends Summary

**EXS.BUS/EXB Ten-Year Trend** 

**EXS.BUS/EXB** Rate of Change

EXS.BUS/EXB Three-Year Moving Mean

College-Wide Ten-Year Trend

#### **Exercise Science Gerontology Option Degree Trends Report**

EXS.GRN/EXB Degree Trends Summary

**EXS.GRN/EXB** Ten-Year Trend

EXS.GRN/EXB Rate of Change

EXS.GRN/EXB Three-Year Moving Mean

**College-Wide Ten-Year Trend** 

#### **Exercise Science Credit Hour Trends Report**

EXL Credit Hour Trends Summary EXL Ten Year Trend EXL Three Year Moving Mean EXL Rate of Change

College-Wide Ten Year Trend



OAKLAND COMMUNITY COLLEGE

# Degree Trends Report Exercise Science EXR 2002-03

Prepared by: Oakland Community College Office of Institutional Research March 17, 2004

#### Oakland Community College Degree Trends Report Exercise Science (EXR) 1993-94 through 2002-03

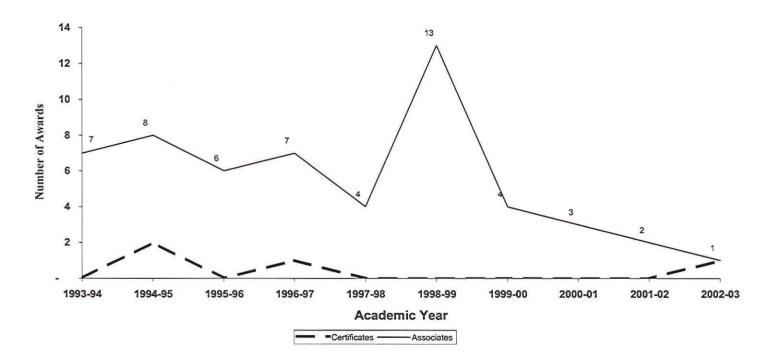
The Degree Trends Report is developed by the Office of Institutional Research based on data compiled from official college records which are submitted to the State of Michigan for the IPEDS (Integrated Post-Secondary Education System) Annual Degrees Conferred Report. The Degree Trends Report examines trends of OCC degrees, based on specific programs. The standard format offers information about certificates and associate degrees awarded. In the event that a given program offers only a certificate or an associate degree, information describing the other type of award will not be shown.

Trends over a specified period of time are illustrated by the following graphs for Exercise Science (EXR)

- Ten-year trend showing the annual awards conferred in Exercise Science
- Rate of change in annual awards conferred in Exercise Science
- The three-year Moving Mean for annual awards conferred in Exercise Science
- Ten-year trend in awards conferred collegewide.

Questions regarding this report can be forwarded to the Office of Institutional Research at (248) 341-2123.

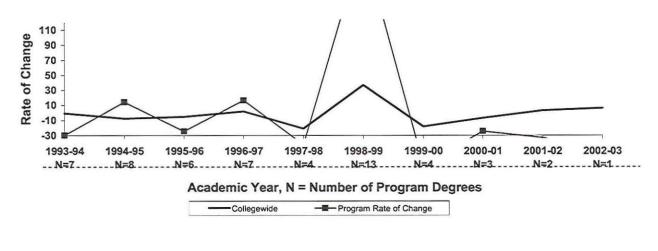
#### Oakland Community College Associate Degrees and Certificates Awarded Exercise Science 1993-94 through 2002-03

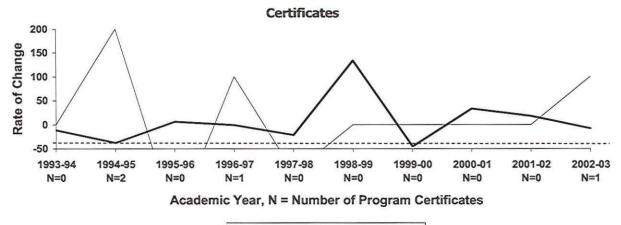


Academic Yr.	Certificates	Associates
1993-94	0	7
1994-95	2	8
1995-96	0	6
1996-97	1	7
1997-98	0	4
1998-99	0	13
1999-00	0	4
2000-01	0	3
2001-02	0	2
2002-03	1	1

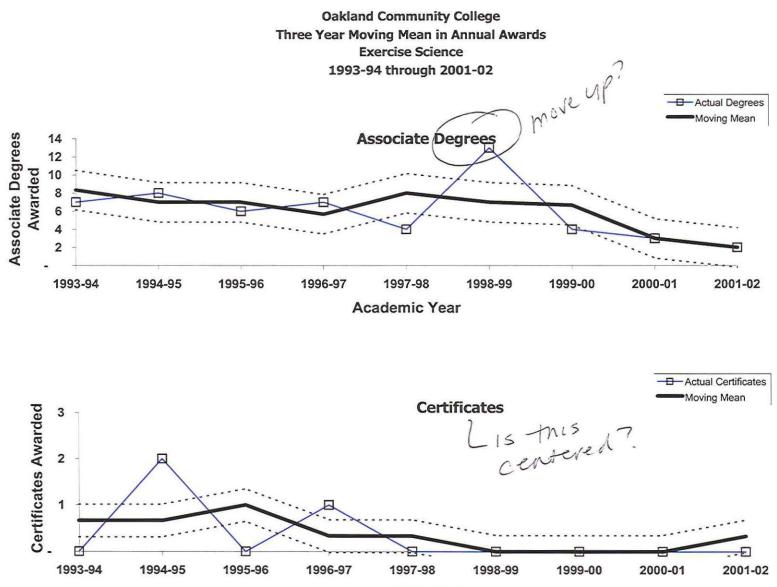
#### Oakland Community College Rate of Change in Annual Awards College-Wide 1993-94 through 2002-03

Associate Degrees



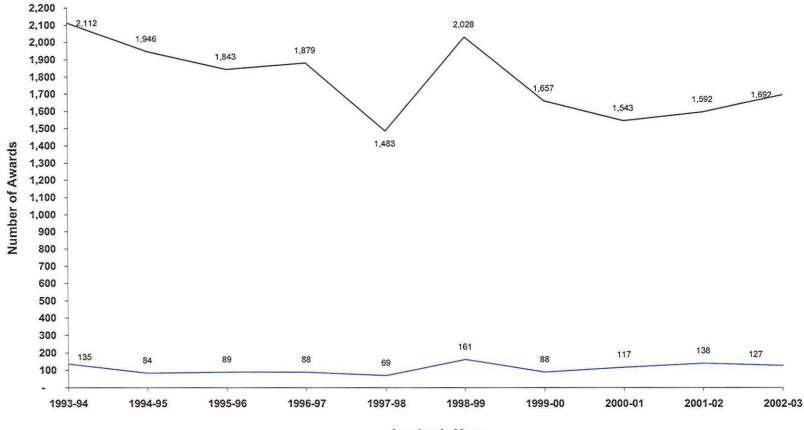


College-wide ---- Program Rate of Change



Academic Year

#### Oakland Community College Associate Degrees and Certificates Awarded College-Wide 1993-94 through 2002-03



Academic Year



OAKLAND COMMUNITY COLLEGE

### **Degree Trends Report**

## **Exercise Science - Business Option**

### EXB

### 2002-03

Prepared by: Oakland Community College Office of Institutional Research March 17, 2004

#### Oakland Community College Degree Trends Report Excercise Science - Business Option (EXB) 1993-94 through 2002-03

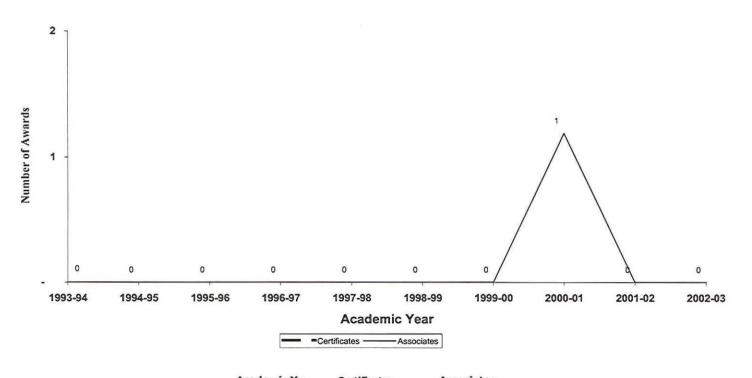
The Degree Trends Report is developed by the Office of Institutional Research based on data compiled from official college records which are submitted to the State of Michigan for the IPEDS (Integrated Post-Secondary Education System) Annual Degrees Conferred Report. The Degree Trends Report examines trends of OCC degrees, based on specific programs. The standard format offers information about certificates and associate degrees awarded. In the event that a given program offers only a certificate or an associate degree, information describing the other type of award will not be shown.

Trends over a specified period of time are illustrated by the following graphs for Excercise Science - Business Option (EXB)

- Ten-year trend showing the annual awards conferred in Excercise Science - Business Option
- Rate of change in annual awards conferred in Excercise Science - Business Option
- The three-year Moving Mean for annual awards conferred in Excercise Science - Business Option
  - Ten-year trend in awards conferred collegewide.

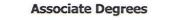
Questions regarding this report can be forwarded to the Office of Institutional Research at (248) 341-2123.

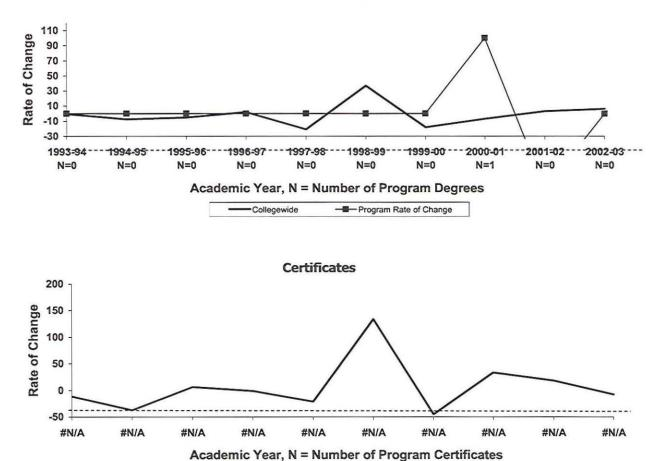
#### Oakland Community College Associate Degrees and Certificates Awarded Excercise Science - Business Option 1993-94 through 2002-03



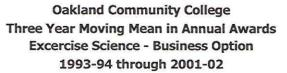
Certificates	Associates
#N/A	0
#N/A	1
#N/A	0
#N/A	0
	#N/A #N/A #N/A #N/A #N/A #N/A #N/A #N/A

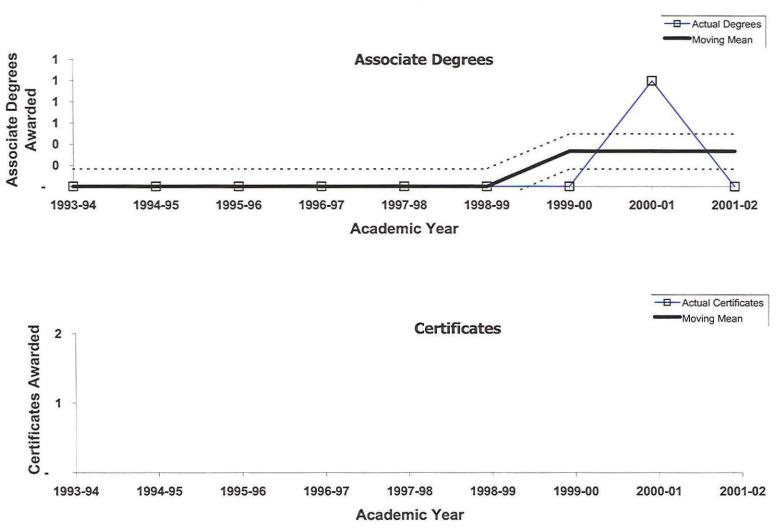
#### Oakland Community College Rate of Change in Annual Awards College-Wide 1993-94 through 2002-03



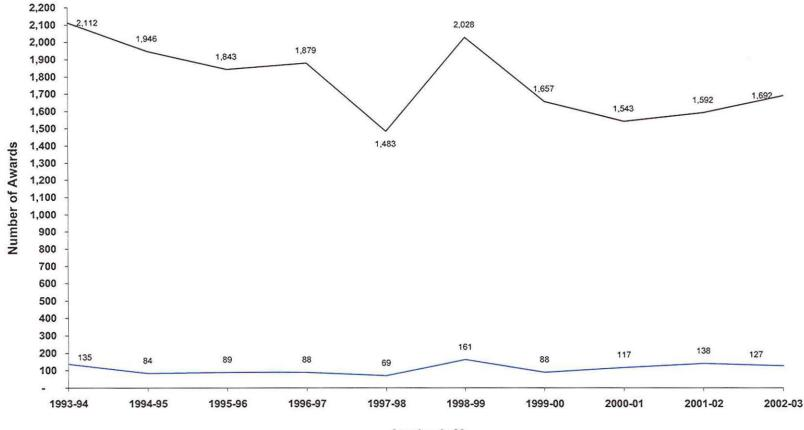


College-wide ----- Program Rate of Change





#### Oakland Community College Associate Degrees and Certificates Awarded College-Wide 1993-94 through 2002-03



Academic Year



OAKLAND COMMUNITY COLLEGE

### **Degree Trends Report**

## Exercise Science - Gerontology Option EXG 2002-03

Prepared by: Oakland Community College Office of Institutional Research March 17, 2004

#### Oakland Community College Degree Trends Report Exercise Science - Gerontology Option (EXG) 1993-94 through 2002-03

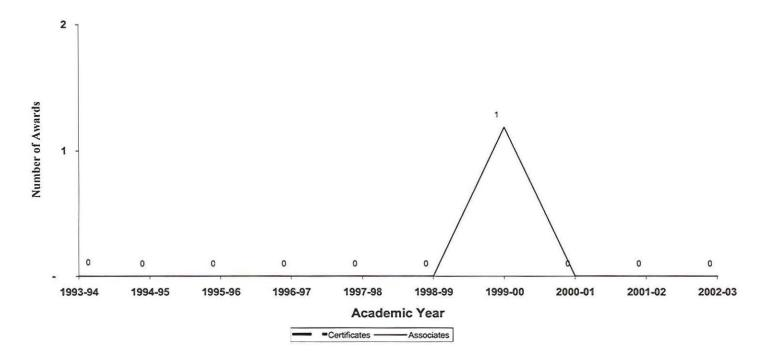
The Degree Trends Report is developed by the Office of Institutional Research based on data compiled from official college records which are submitted to the State of Michigan for the IPEDS (Integrated Post-Secondary Education System) Annual Degrees Conferred Report. The Degree Trends Report examines trends of OCC degrees, based on specific programs. The standard format offers information about certificates and associate degrees awarded. In the event that a given program offers only a certificate or an associate degree, information describing the other type of award will not be shown.

Trends over a specified period of time are illustrated by the following graphs for Exercise Science - Gerontology Option (EXG)

- Ten-year trend showing the annual awards conferred in Exercise Science - Gerontology Option
- Rate of change in annual awards conferred in Exercise Science - Gerontology Option
- The three-year Moving Mean for annual awards conferred in Exercise Science - Gerontology Option
- Ten-year trend in awards conferred collegewide.

Questions regarding this report can be forwarded to the Office of Institutional Research at (248) 341-2123.

#### Oakland Community College Associate Degrees and Certificates Awarded Exercise Science - Gerontology Option 1993-94 through 2002-03



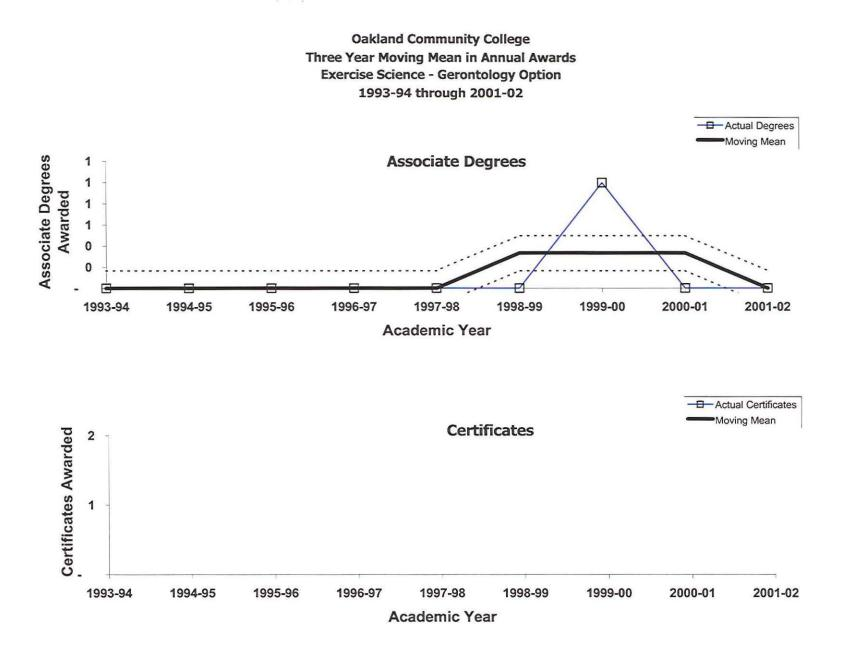
Academic Yr.	Certificates	Associates
1993-94	#N/A	0
1994-95	#N/A	0
1995-96	#N/A	0
1996-97	#N/A	0
1997-98	#N/A	0
1998-99	#N/A	0
1999-00	#N/A	1
2000-01	#N/A	0
2001-02	#N/A	0
2002-03	#N/A	0

#### Oakland Community College Rate of Change in Annual Awards College-Wide 1993-94 through 2002-03

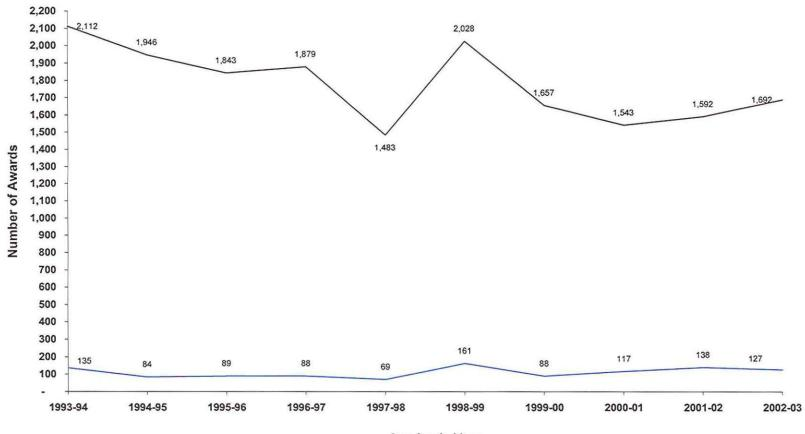
**Associate Degrees** 

110 Rate of Change 90 70 50 30 10 -10 -30 1993-94 --- 1994-95 ---1995-96----1996-97 2002-03 ---1997-98---1998-99-1999-00 2000-01 2001=02-N=0 N=0 N=0 N=0 N=0 N=0 N=1 N=0 N=0 N=0 Academic Year, N = Number of Program Degrees Collegewide Certificates 200 Rate of Change 0 0 0 001 -50 #N/A Academic Year, N = Number of Program Certificates

College-wide — Program Rate of Change



#### Oakland Community College Associate Degrees and Certificates Awarded College-Wide 1993-94 through 2002-03



Academic Year



OAKLAND COMMUNITY COLLEGE

## Credit Hour Trends Report Exercise Science & Technology EXL 2002-03

Prepared by: Oakland Community College Office of Institutional Research March 18, 2004

#### Oakland Community College Credit Hour Trends Report Exercise Science & Technology 1993-94 through 2002-03

Each year the Office of Institutional Research prepares the Credit Hour Trends Report, based on data submitted to the State of Michigan in the annual ACS-6 (Activities Classification Structure) process. This report is based on each course section's official count date (1/10th Day). The Credit Hour Trends Report examines annual (July 1 - June 30) enrollment trends of OCC disciplines, based on course prefix codes.

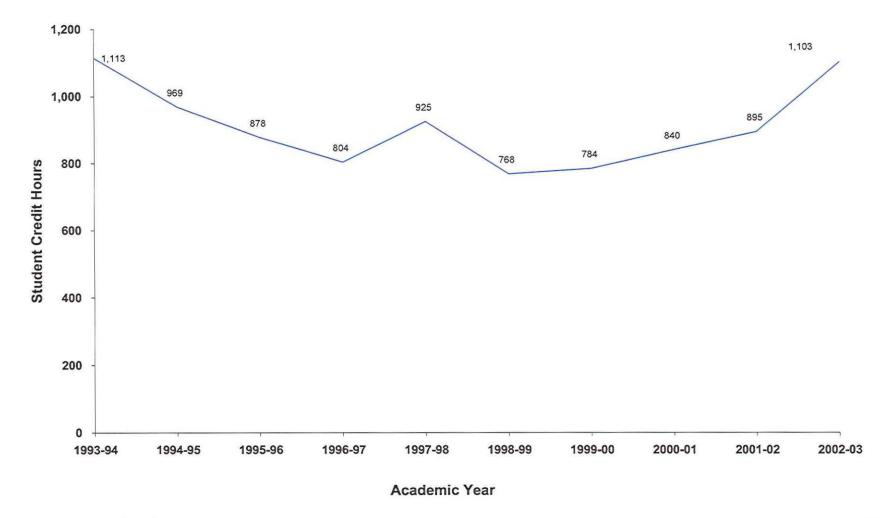
Trends over a specified period of time are illustrated by the following graphs for Exercise Science & Technology.

- Graph depicting ten-year trend in student credit hours generated by Exercise Science & Technology
- Graphs depicting three-year moving mean and rate of change in student credit hours for Exercise Science & Technology.
- Ten-year trend in annual credit hours generated Collegewide.

Questions regarding this report can be forwarded to the Office of Institutional Research at (248) 341-2123.

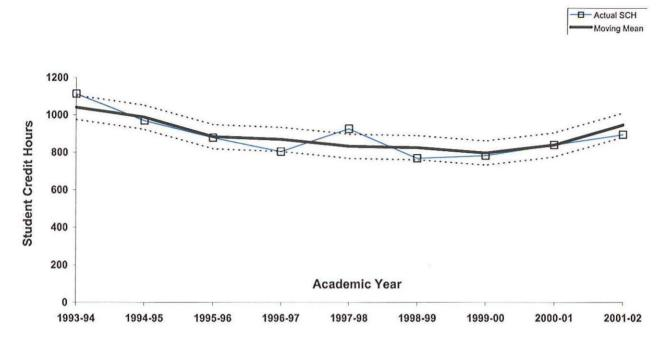
#### Oakland Community College Ten-Year Trend in Student Credit Hours Exercise Science & Technology 1993-94 through 2002-03

	1993-94 scн	1994-95 SCH	1995-96 SCH	1996-97 SCH	1997-98 SCH	1998-99 SCH	1999-00 SCH	2000-01 SCH	2001-02 SCH	2002-03 scн	5-Year % Change	10-Year % Change
Exercise Science & Technolog	1,113	969	878	804	925	768	784	840	895	1,103	43.6	-0.9
College Wide Totals	501,553	471,593	451,159	443,471	431,521	440,448	438,997	453,054	447,928	478,827	8.7	-4.5

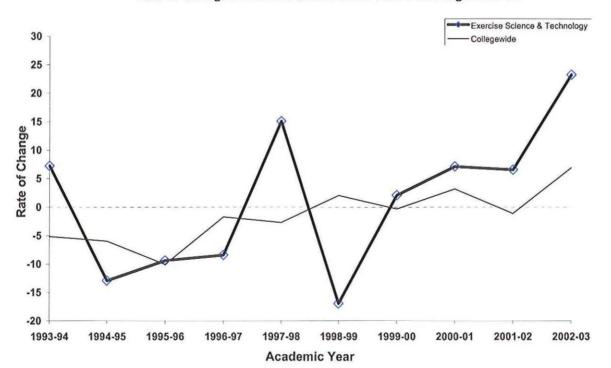


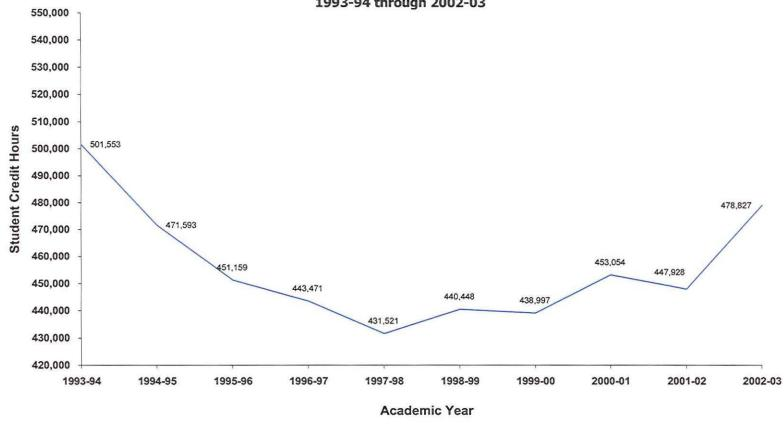
Source: OCC, Office of Institutional Research





Rate of Change in Student Credit Hours 1993-94 through 2002-03





#### Oakland Community College Ten-Year Trend in Student Credit Hours College-Wide 1993-94 through 2002-03

1993-94	1994-95	1995-96	1996-97	1997-98	1998-99	1999-00	2000-01	2001-02	2002-03
501,553	471,593	451,159	443,471	431,521	440,448	438,997	453,054	447,928	478,827