

Degree and Credit Hour Trends Report Worksheet

Requestor: CRC	Early Child hood Development	Due: 6/4/04		
Coordinator: Shelly	Moss Brooks	, , ,		

Report to consist of the	following:
Degree Prefixes:	MALVECD. AAS / Start date 09/81
Course Codes:	ECDV

okmarks		
Intro Section:	Program Title Report for CRC	100%
	Program Prefix Table of Contents	100%
Degree Trends Section:	Program Title Degree Trends Report	100%
	Program Prefix Degree Trends Summary	100%
	Program Prefix_Ten-Year Trend	100%
	Program Prefix_Rate of Change	100%
	Program Prefix Three-Year Moving Mean	100%
	College-Wide Ten-Year Trend	100%
Credit Hour Trends		
Section:	Course Title Credit Hour Trends Report	100%
	Course Code Credit Hour Trends Summary	100%
	Course Code Ten-Year Trend	100%
	Course Code Three-Year Moving Mean	158%
	Course Code Rate of Change	158%
	College-Wide Ten-Year Trend	100%

Bad July ulzo

Institutional Research Report

Early Childhood Development Degree and Credit Hour Trends Reports for Curriculum Review Committee



OAKLAND COMMUNITY COLLEGE

TABLE OF CONTENTS

Early Childhood Development Degree Trends Report

MAL/ECD Degree Trends Summary MAL/ECD Ten-Year Trend MAL/ECD Rate of Change MAL/ECD Three-Year Moving Mean College-Wide Ten-Year Trend

Early Childhood Development Credit Hour Trends Report

ECD Credit Hour Trends Summary ECD Ten-Year Trend ECD Three-Year Moving Mean ECD Rate of Change College-Wide Ten-Year Trend



OAKLAND COMMUNITY COLLEGE

Degree Trends Report Early Childhood Development MAL 2002-03

Prepared by: Oakland Community College Office of Institutional Research April 23, 2004

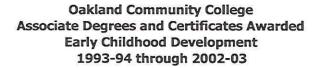
Oakland Community College Degree Trends Report Early Childhood Development (MAL) 1993-94 through 2002-03

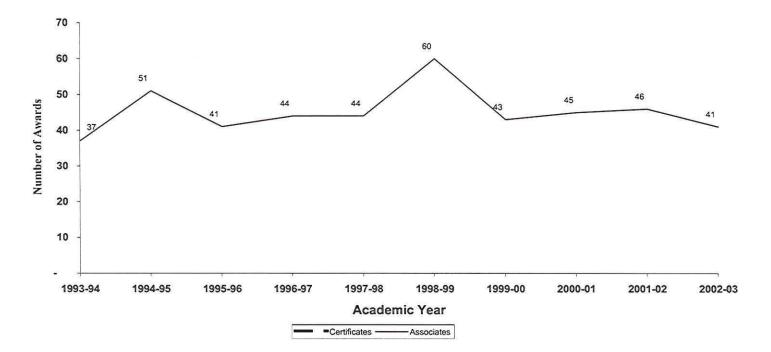
The Degree Trends Report is developed by the Office of Institutional Research based on data compiled from official college records which are submitted to the State of Michigan for the IPEDS (Integrated Post-Secondary Education System) Annual Degrees Conferred Report. The Degree Trends Report examines trends of OCC degrees, based on specific programs. The standard format offers information about certificates and associate degrees awarded. In the event that a given program offers only a certificate or an associate degree, information describing the other type of award will not be shown.

Trends over a specified period of time are illustrated by the following graphs for Early Childhood Development (MAL)

- Ten-year trend showing the annual awards conferred in Early Childhood Development
- Rate of change in annual awards conferred in Early Childhood Development
- The three-year Moving Mean for annual awards conferred in Early Childhood Development
- Ten-year trend in awards conferred collegewide.

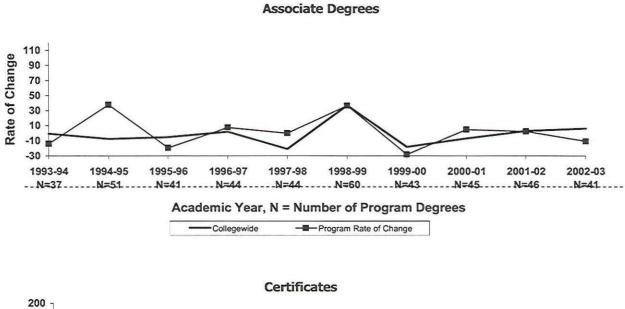
Questions regarding this report can be forwarded to the Office of Institutional Research at (248) 341-2123.

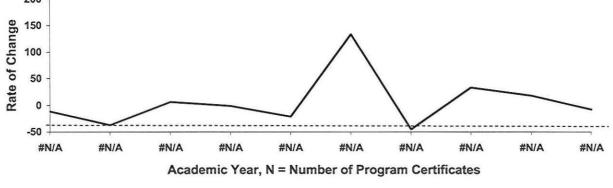




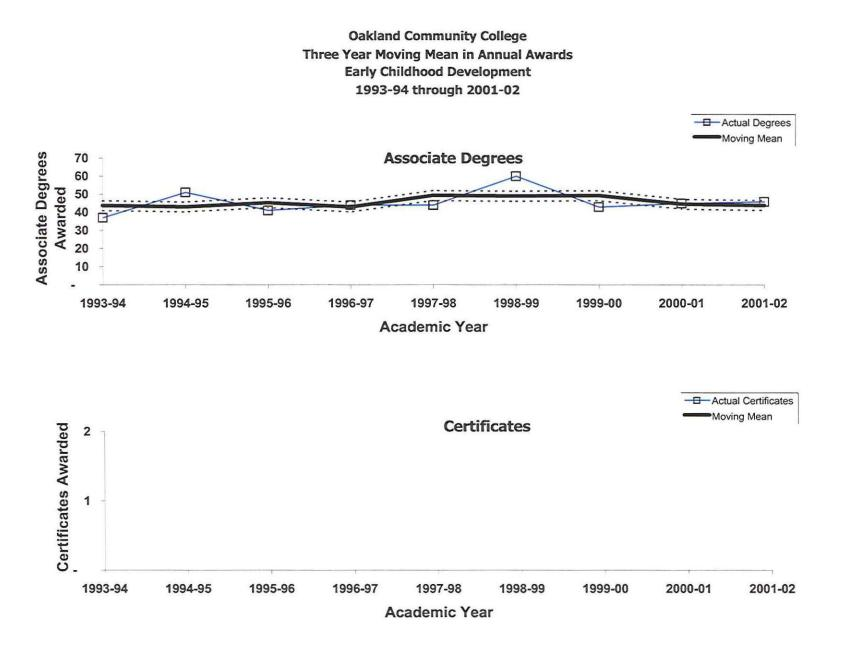
Associates		

Oakland Community College Rate of Change in Annual Awards College-Wide 1993-94 through 2002-03

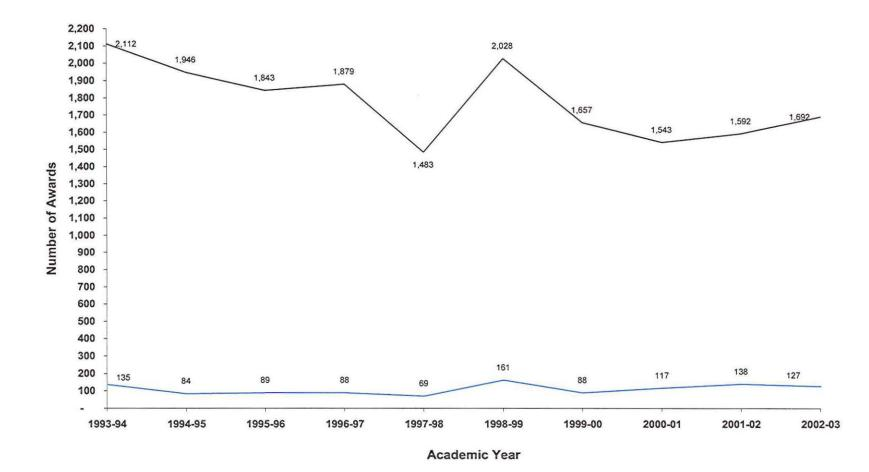




College-wide ---- Program Rate of Change



Oakland Community College Associate Degrees and Certificates Awarded College-Wide 1993-94 through 2002-03





OAKLAND COMMUNITY COLLEGE

Credit Hour Trends Report Early Childhood Dev. ECD 2002-03

Prepared by: Oakland Community College Office of Institutional Research April 29, 2004

Oakland Community College Credit Hour Trends Report Early Childhood Dev. 1993-94 through 2002-03

Each year the Office of Institutional Research prepares the Credit Hour Trends Report, based on data submitted to the State of Michigan in the annual ACS-6 (Activities Classification Structure) process. This report is based on each course section's official count date (1/10th Day). The Credit Hour Trends Report examines annual (July 1 - June 30) enrollment trends of OCC disciplines, based on course prefix codes.

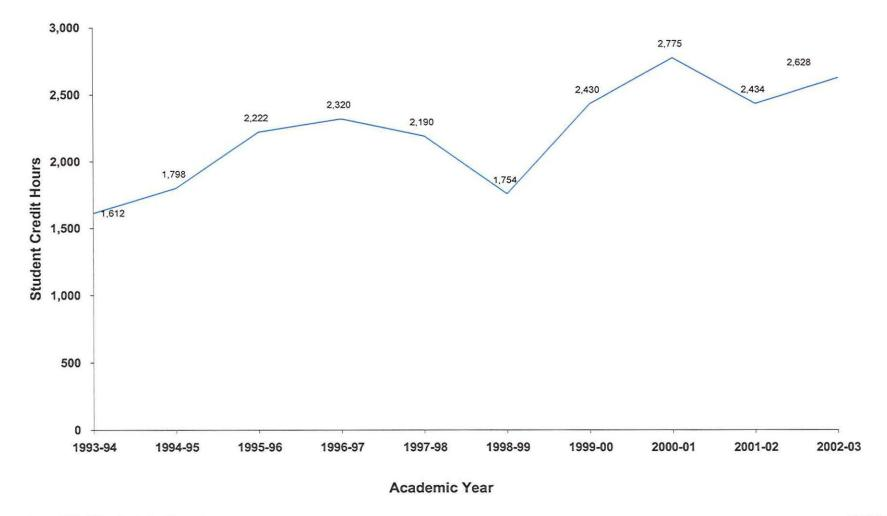
Trends over a specified period of time are illustrated by the following graphs for Early Childhood Dev..

- Graph depicting ten-year trend in student credit hours generated by Early Childhood Dev.
- Graphs depicting three-year moving mean and rate of change in student credit hours for Early Childhood Dev..
- Ten-year trend in annual credit hours generated Collegewide.


Questions regarding this report can be forwarded to the Office of Institutional Research at (248) 341-2123.

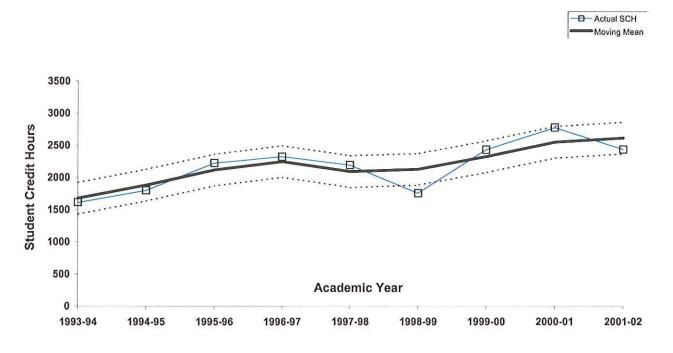
Oakland Community College Ten-Year Trend in Student Credit Hours Early Childhood Dev. 1993-94 through 2002-03

	1993-94 scн	1994-95 sсн	1995-96 SCH	1996-97 SCH	1997-98 scн	1998-99 SCH	1999-00 SCH	2000-01 SCH	2001-02 SCH	2002-03 SCH	5-Year % Change	10-Year % Change
Early Childhood Dev.	1,612	1,798	2,222	2,320	2,190	1,754	2,430	2,775	2,434	2,628	49.8	63.0
College Wide Totals	501,553	471,593	451,159	443,471	431,521	440,448	438,997	453,054	447,928	478,827	8.7	-4.5

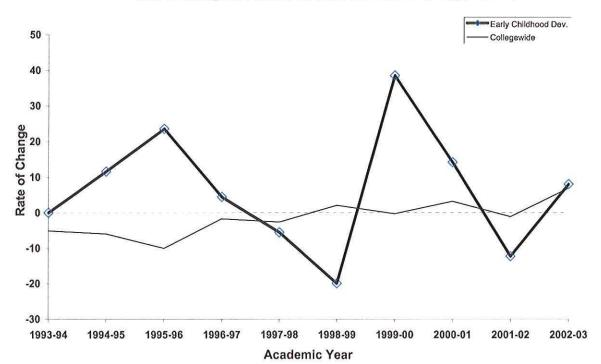


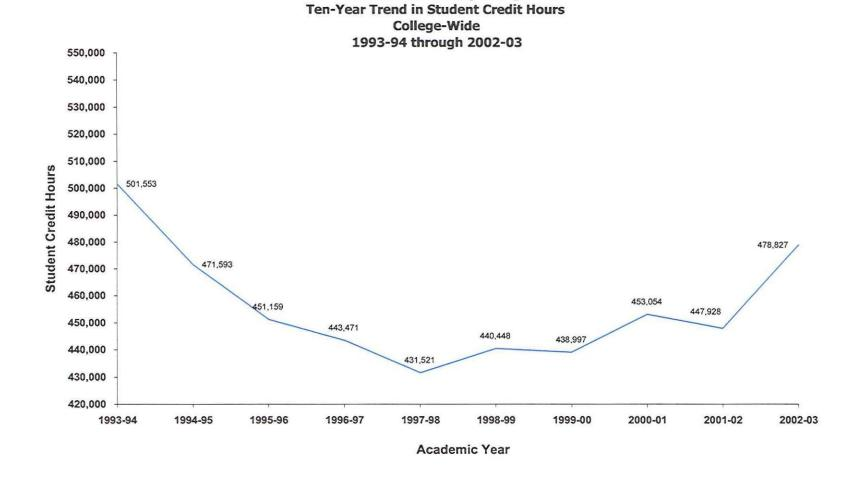
Source: OCC, Office of Institutional Research





Rate of Change in Student Credit Hours 1993-94 through 2002-03





1997-98

431,521

1998-99

440,448

1999-00

438,997

2000-01

453,054

2001-02

447,928

2002-03

478,827

Oakland Community College

1994-95

471,593

1995-96

451,159

1996-97

443,471

1993-94

501,553

Source: OCC, Office of Institutional Research

4/2	9/2004	
	112004	