Institutional Research Report

Court and Caption Reporting
Degree and Credit Hour Trends Reports
for
Curriculum Review Committee



TABLE OF CONTENTS

Court and Caption Reporting Degree Trends Report

CCT Degree Trends Summary

CCT Ten-Year Trend

CCT Rate of Change

CCT Three-Year Moving Mean

College-Wide Ten-Year Trend

Business Information Systems Credit Hour Trends Report

BIS Credit Hour Trends Summary

BIS Ten-Year Trend

BIS Three-Year Moving Mean

BIS Rate of Change

College-Wide Ten-Year Trend



Degree Trends Report Court and Caption Reporting CCT 2004-05

Prepared by:
Oakland Community College
Office of Institutional Research
March 29, 2006

Oakland Community College Degree Trends Report Court and Caption Reporting (CCT) 1995-96 through 2004-05

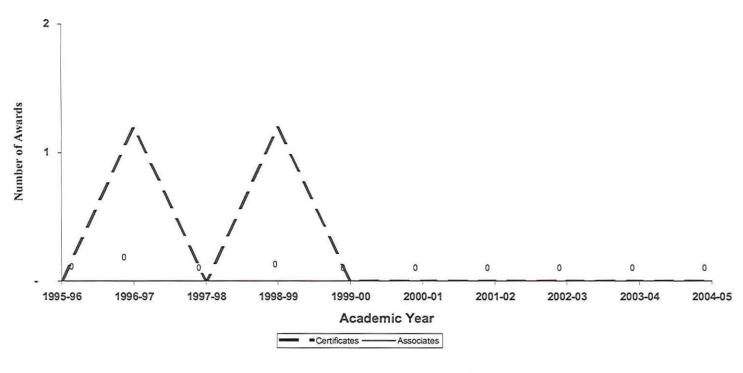
The Degree Trends Report is developed by the Office of Institutional Research based on data compiled from official college records which are submitted to the State of Michigan for the IPEDS (Integrated Post-Secondary Education System) Annual Degrees Conferred Report. The Degree Trends Report examines trends of OCC degrees, based on specific programs. The standard format offers information about certificates and associate degrees awarded. In the event that a given program offers only a certificate or an associate degree, information describing the other type of award will not be shown.

Trends over a specified period of time are illustrated by the following graphs for Court and Caption Reporting (CCT)

- Ten-year trend showing the annual awards conferred in Court and Caption Reporting
- Rate of change in annual awards conferred in Court and Caption Reporting
- The three-year Moving Mean for annual awards conferred in Court and Caption Reporting
- Ten-year trend in awards conferred collegewide.

Questions regarding this report can be forwarded to the Office of Institutional Research at (248) 341-2123.

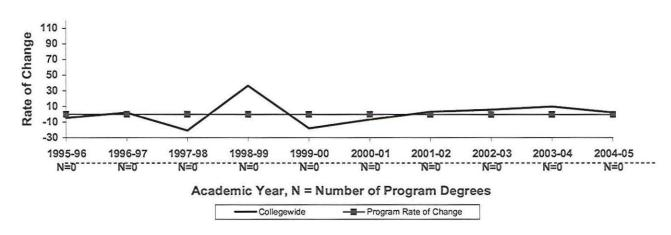
Oakland Community College Associate Degrees and Certificates Awarded Court and Caption Reporting 1995-96 through 2004-05

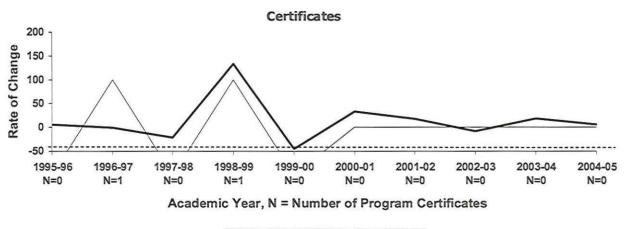


Academic Yr.	Certificates	<u>Associates</u>		
1995-96	0	0		
1996-97	1	0		
1997-98	0	0		
1998-99	1	0		
1999-00	0	0		
2000-01	0	0		
2001-02	0	0		
2002-03	0	0		
2003-04	0	0		
2004-05	0	0		

Oakland Community College Rate of Change in Annual Awards College-Wide 1995-96 through 2004-05

Associate Degrees

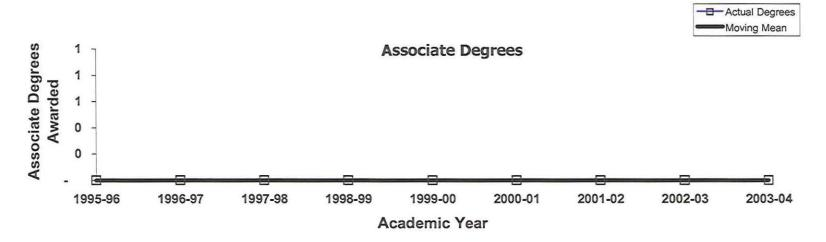


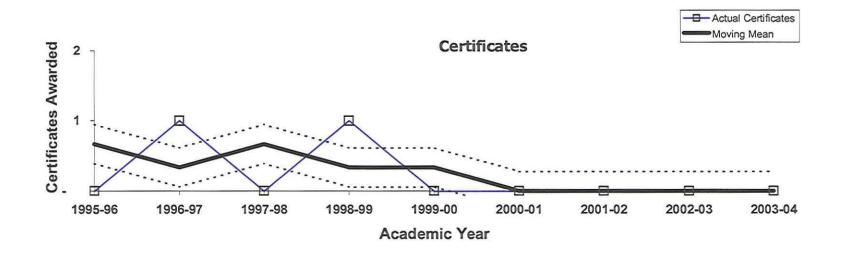


College-wide — Program Rate of Change

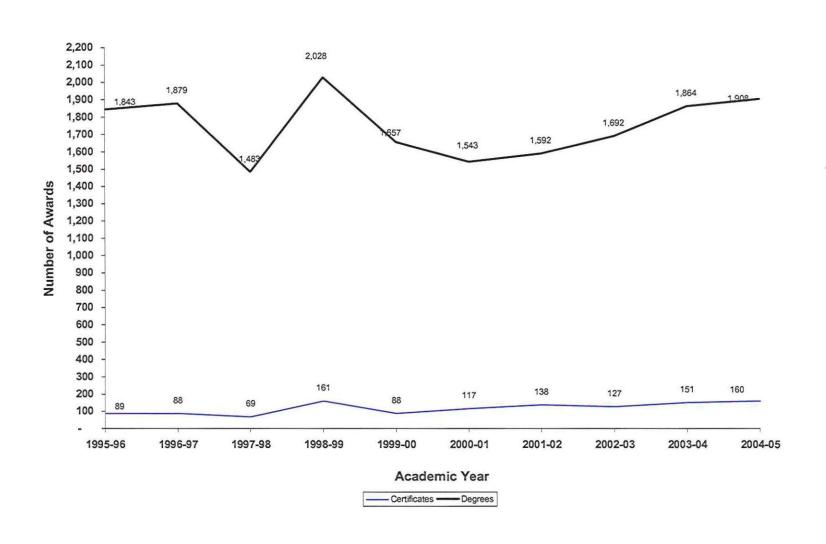
Source: OCC, Office of Institutional Research

Oakland Community College Three Year Moving Mean in Annual Awards Court and Caption Reporting 1995-96 through 2003-04





Oakland Community College Associate Degrees and Certificates Awarded College-Wide 1995-96 through 2004-05





Credit Hour Trends Report Bus Info Sys BIS 2004-05

Prepared by:
Oakland Community College
Office of Institutional Research
February 16, 2006

Oakland Community College Credit Hour Trends Report Bus Info Sys 1994-95 through 2004-05

Each year the Office of Institutional Research prepares the Credit Hour Trends Report, based on data submitted to the State of Michigan in the annual ACS-6 (Activities Classification Structure) process. This report is based on each course section's official count date (1/10th Day). The Credit Hour Trends Report examines annual (July 1 - June 30) enrollment trends of OCC disciplines, based on course prefix codes.

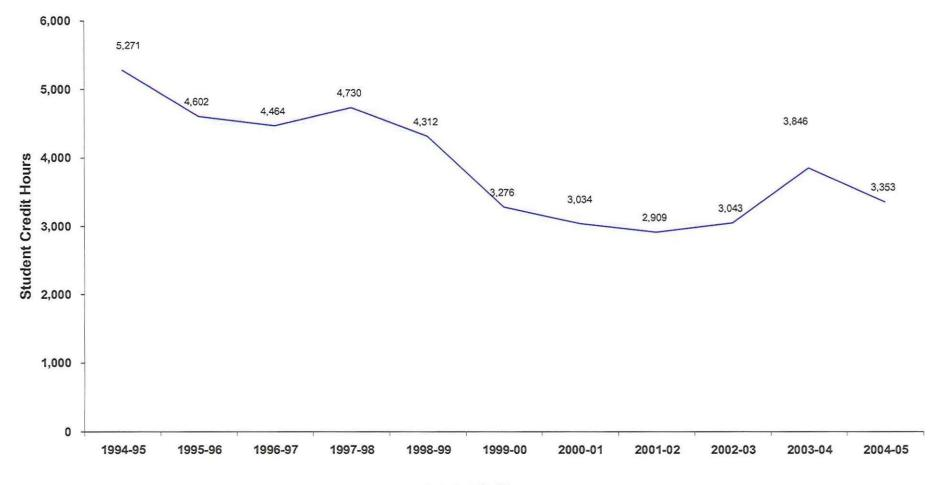
Trends over a specified period of time are illustrated by the following graphs for Bus Info Sys.

- Graph depicting ten-year trend in student credit hours generated by Bus Info Sys
- Graphs depicting three-year moving mean and rate of change in student credit hours for Bus Info Sys.
- Ten-year trend in annual credit hours generated Collegewide.

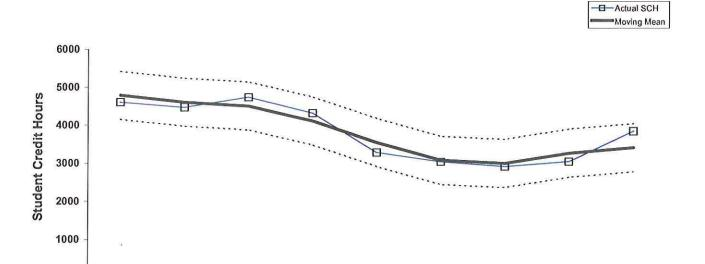
Questions regarding this report can be forwarded to the Office of Institutional Research at (248) 341-2123.

Oakland Community College Ten-Year Trend in Student Credit Hours Bus Info Sys 1994-95 through 2004-05

	1994-95 sch	1995-96 SCH	1996-97 SCH	1997-98 SCH	1998-99 SCH	1999-00 SCH	2000-01 SCH	2001-02 SCH	2002-03 SCH	2003-04 sch	2004-05 SCH	5-Year % Change	10-Year % Change
Bus Info Sys	5,271	4,602	4,464	4,730	4,312	3,276	3,034	2,909	3,043	3,846	3,353	2.4	-36.4
College Wide Totals	471,593	451,159	443,471	431,521	440,448	438,997	453,054	447,928	478,827	468,777	472,892	7.7	0.3



Oakland Community College Three-Year Moving Mean Bus Info Sys 1995-96 through 2003-04



Rate of Change in Student Credit Hours 1995-96 through 2004-05

1999-00

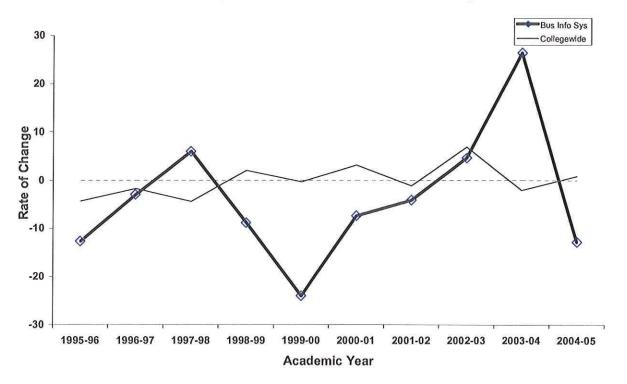
Academic Year

2000-01

2001-02

2002-03

2003-04



0

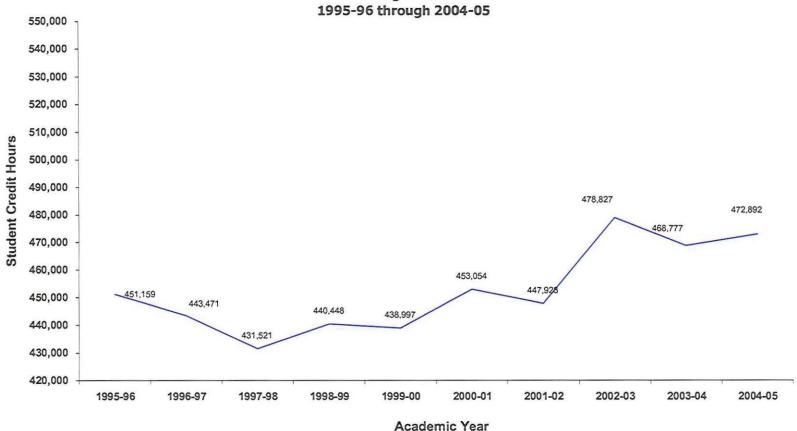
1995-96

1996-97

1997-98

1998-99

Oakland Community College Ten-Year Trend in Student Credit Hours College-Wide



1995-96	1996-97	1997-98	1998-99	1999-00	2000-01	2001-02	2002-03	2003-04	2004-05
451,159	443,471	431,521	440,448	438,997	453,054	447,928	478,827	468,777	472,892